## Survey Response Set: ES-FAM: Emergency Shelters for Families

#### **Total Counts**

# ES-FAM Question 1: Total Number of Persons in Families Who Used Emergency Shelters During Covered Time Period

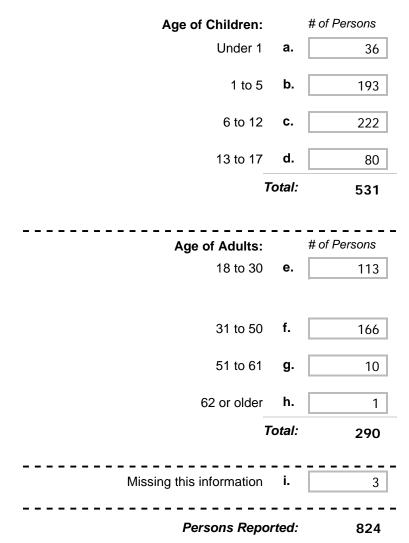
# of Persons / Beds Unduplicated number of Persons in a. 824 Families<sup>a</sup> that used Emergency Shelters participating in HMIS Number of emergency, year-round b. 55.00 **HMIS Bed Coverage Rate: 100%** equivalent shelter beds<sup>b</sup> for Persons in Families included in HMIS (i.e., bed capacity for participating providers) Number of emergency, year-round c. 0.00 equivalent shelter beds<sup>b</sup> for Persons in Families at providers not participating in HMIS (i.e., bed capacity for non-participating providers) d. Number of Persons in Families who used 63 more than one HMIS participating emergency shelter as part of a family

### ES-FAM Question 2: How many Persons in Families were using Emergency Shelters ...

		# of Persons	# of HMIS participating beds
on average per night during covered	a.	56.69	55.00
time period? <b>B</b> e	ed Ut	ilization Rate:	103.00%
on Wednesday of the last week in	b.	65	50.00
October (October 26, 2011)?Be	ed Ut	ilization Rate:	130.0%
on Wednesday of the last week in	C.	72	72.00
January (January 25, 2012)? <b>B</b>	ed Ut	ilization Rate:	100%
on Wednesday of the last week in April	d.	54	59.00
(April 25, 2012)? <b>B</b>	ed Ut	ilization Rate:	92.00%
on Wednesday of the last week in July	e.	64	42.00
(July 25, 2012)? <b>B</b>	ed Ut	ilization Rate:	152.00%

## **Demographics**





#### ES-FAM Question 4: Gender\*

		# of Children	# of Adults
Female	а.	251	255
Male	b.	278	34
Transgender male to female	c.	0	0
Transgender female to male	d.	0	0
Other	е.	0	0
Missing this information	f.	2	1
	Total:	531	290
Persons Rep	 orted:	821	

**ES-FAM Question 5: Ethnicity** 

# of Persons

Non-Hispanic/Non-Latino **a.** 460

Hispanic/Latino **b.** 352

Missing this information **c.** 12

*Total:* 824


### **ES-FAM Question 6: Race**

		# of Persons
White, Non-Hispanic/Non-Latino	a.	101
White, Hispanic/Latino	b.	324
Black or African-American	C.	298
Asian	d.	9
American Indian or Alaska Native	е.	7
Native Hawaiian or Other Pacific Islander	f.	4
Multiple races	g.	67
Missing this information	h.	14
	Total:	824

## **ES-FAM Question 7: Persons by Household Size**

•	Total:	824
Missing this information	f.	0
5 or more persons	e.	239
4 Persons	d.	154
3 Persons	c.	235
2 Persons	b.	196
1 Person	a.	
		Persons by Household Size

### **ES-FAM Question 8: Persons by Household Type**



### **ES-FAM Question 9: Veteran Status (Adults only)**

	Total:	290
Missing this information	C.	2
Not a veteran	b.	277
A veteran	a.	11
		# of Persons

### ES-FAM Question 10: How Many Persons in Families are Disabled (Adults Only)?

		# of Persons
Yes, disabled	a.	73
Not disabled	b.	214
Missing this information	C.	3
	Total:	290

## **Prior Living Situation**

# **ES-FAM** Question 11: Living Arrangement the Night Before Program Entry for adults in families in emergency shelters

		# of Persons
Emergency shelter	a.	46
Transitional housing	b.	11
Permanent supportive housing	c.	1
Psychiatric facility	d.	0
Substance abuse treatment center/detox	e.	0
Hospital (non-psychiatric)	f.	4
Jail, prison, or juvenile detention	g.	0
Rental by client (VASH subsidy)	h.	0
Rental by client (other subsidy)	i.	0
Rental by client (no subsidy)	j.	50
Owned by client (with subsidy)	k.	0
Owned by client (no subsidy)	l.	1
Staying with family	m.	52
Staying with friends	n.	44
Hotel or motel (no voucher)	О.	29
Foster care home	p.	0
Place not meant for habitation	q.	34
Safe Haven	r.	1
Other living arrangement	s.	10
Missing this information	t.	7
Т	otal:	290

# ES-FAM Question 12: How long did adults in families stay in their living arrangements the night before program entry?

		# of Persons
One week or less	a.	29
More than one week, but less than a month		24
One to three months	C.	45
More than three months, but less than a year		28
One year or longer	e.	21
Missing this information	f.	143
	Total:	290

Length of Stay

### ES-FAM Question 13: Number of Nights in Emergency Shelter for Adults in Families

		# of FEMALES	# of MALES	# of MISSING GENDER
1 to 7 nights	a.	73	4	1
8 to 30 nights	b.	114	27	0
31 to 60 nights	C.	58	3	0
61 to 90 nights	d.	6	0	0
91 to 120 nights	e.	4	0	0
121 to 150 nights	f.	0	0	0
151 to 180 nights	g.	0	0	0
181 to 210 nights	h.	0	0	0
211 to 240 nights	i.	0	0	0
241 to 270 nights	j.	0	0	0
271 to 300 nights	k.	0	0	0
301 to 330 nights	I.	0	0	0
331 to 360 nights	m.	0	0	0
361 to 366 nights	n.	0	0	0
Missing this Information	о.	0	0	0
	Total:	255	34	1

### ES-FAM Question 14: Number of Nights in Emergency Shelter for Children in Families

		# of FEMALES	# of MALES	# of MISSING GENDER
1 to 7 nights	a.	61	79	1
8 to 30 nights	b.	117	134	1
31 to 60 nights	c.	57	50	0
61 to 90 nights	d.	7	7	0
91 to 120 nights	e.	8	6	0
121 to 150 nights	f.	0	0	0
151 to 180 nights	g.	0	0	0
181 to 210 nights	h.	0	0	0
211 to 240 nights	i.	0	0	0
241 to 270 nights	j.	0	0	0
271 to 300 nights	k.	0	0	0
301 to 330 nights	I.	0	0	0
331 to 360 nights	m.	0	0	0
361 to 366 nights	n.	0	0	0
Missing this Information	О.	1	2	0
	Total:	251	278	2

### **Household Counts**

## ES-FAM Question 15: How Many Family Households Stayed in Emergency Shelters

		# of Households
at any time during the covered time	a.	258
period?		
on Wednesday of the last week in	b.	20
October (October 26, 2011)?		
on Wednesday of the last week in	c.	22
January (January 25, 2012)?		
on Wednesday of the last week in April	d.	16
(April 25, 2012)?		
on Wednesday of the last week in July	e.	23
(July 25, 2012)?		

### Survey Response Set: ES-IND: Emergency Shelters for Individuals

#### **Total Counts**

# ES-IND Question 1: Total Number of Individuals Who Used Emergency Shelters During Covered Time Period

# of Persons /

Beds Unduplicated number of Individuals<sup>a</sup> that 2350 used Emergency Shelters participating in **HMIS** Number of emergency, year-round b. 209.00 **HMIS Bed Coverage Rate: 90.00%** equivalent shelter beds<sup>b</sup> for Individuals included in HMIS (i.e., bed capacity for participating providers) Number of emergency, year-round C. 23.00 equivalent shelter beds<sup>b</sup> for Individuals at providers not participating in HMIS (i.e., bed capacity for non-participating providers) d. Number of Individuals who used more 150 than one HMIS participating emergency shelter as an individual

# $\textbf{ES-IND Question 2: How many Individuals were using Emergency Shelters} \ \dots \\$

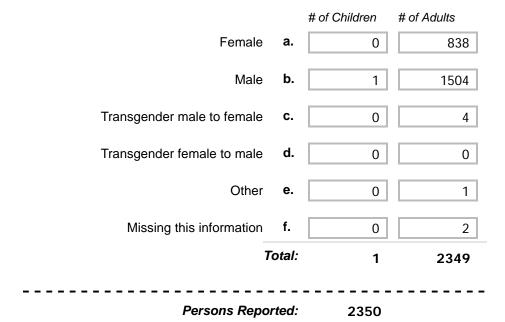
		# of Persons	# of HMIS participating beds
on average per night during covered	a.	178.71	209.00
time period?Bo	ed Ut	tilization Rate:	86.00%
on Wednesday of the last week in October (October 26, 2011)?	b. ed Ut	74 tilization Rate:	107.00 <b>69.00%</b>
on Wednesday of the last week in January (January 25, 2012)?	c. ed Ut	449 tilization Rate:	493.00 <b>91.00%</b>
on Wednesday of the last week in April (April 25, 2012)? <b>B</b>	d. ed Ut	62 tilization Rate:	116.00 <b>53.00%</b>
on Wednesday of the last week in July (July 25, 2012)?	e. ed Ut	46 illization Rate:	40.00 <b>115.00%</b>

# Demographics



Age of Children:		# of Persons
Under 1	a.	0
1 to 5	b.	0
6 to 12	C.	0
13 to 17	d.	1
7	otal:	1
Age of Adults:		# of Persons
18 to 30	e.	354
31 to 50	f.	1041
51 to 61	g.	774
62 or older	h.	180
7	otal:	2349
Missing this information	i.	0
Persons Repo	 rted:	2350

#### ES-IND Question 4: Gender\*



ES-IND Question 5: Ethnicity

# of Persons

Non-Hispanic/Non-Latino

a. 1945

Hispanic/Latino

b. 381

Missing this information

c. 24

Total: 2350

### **ES-IND Question 6: Race**

		# of Persons
White, Non-Hispanic/Non-Latino	a.	1159
White, Hispanic/Latino	b.	332
Black or African-American	c.	633
Asian	d.	30
American Indian or Alaska Native	e.	42
Native Hawaiian or Other Pacific Islander	f.	18
Multiple races	g.	108
Missing this information	h.	28
	Total:	2350


## **ES-IND Question 7: Persons by Household Size**

		Persons by Household Size
1 Person	a.	2328
2 Persons	b.	19
3 Persons	C.	3
4 Persons	d.	0
5 or more persons	e.	0
Missing this information		0
	Total:	2350

### **ES-IND Question 8: Persons by Household Type**

		# of Persons
Persons in adult-only households: *Options: A + B + E		2346
Persons in children-only households: *Options: F + G		1
Persons in one-person households: *Options: A + B + G		2325
Persons in multiple-person households: *Options: E + F		22
Individual adult male	a.	1495
Individual adult female	b.	829
Adult in family, with child(ren)	c.	
Children in families, with adults	d.	
Households with only adults	e.	22
Households with only children	f.	0
Unaccompanied child <sup>a</sup>	g.	1
Missing this information	h.	2
	Total:	2349

## ES-IND Question 9: Veteran Status (Adults only)



## ES-IND Question 10: How Many Individuals are Disabled (Adults Only)?

		# of Persons
Yes, disabled	a.	1323
Not disabled	b.	985
Missing this information	C.	41
	Total:	2349

## **Prior Living Situation**

# ES-IND Question 11: Living Arrangement the Night Before Program Entry for Individuals in Emergency Shelters

		# of Persons
Emergency shelter	a.	151
Transitional housing	b.	42
Permanent supportive housing	C.	6
Psychiatric facility	d.	18
Substance abuse treatment center/detox	e.	29
Hospital (non-psychiatric)	f.	37
Jail, prison, or juvenile detention	g.	42
Rental by client (VASH subsidy)	h.	1
Rental by client (other subsidy)	i.	2
Rental by client (no subsidy)	j.	126
Owned by client (with subsidy)	k.	0
Owned by client (no subsidy)	l.	2
Staying with family	m.	102
Staying with friends	n.	113
Hotel or motel (no voucher)	0.	100
Foster care home	p.	0
Place not meant for habitation	q.	1478
Safe Haven	r.	2
Other living arrangement	s.	42
Missing this information	t.	57
7	otal:	2350

# ES-IND Question 12: How long did individuals stay in their living arrangements the night before program entry?

		# of Persons
One week or less	a.	278
More than one week, but less than a month		234
One to three months	; C.	239
More than three months, but less than a year		205
,		
One year or longer	е.	507
Missing this information	f.	887
	Total:	2350

Length of Stay

### **ES-IND Question 13: Number of Nights in Emergency Shelter for Adults**

		# of FEMALES	# of MALES	# of MISSING GENDER
1 to 7 nights	a.	398	539	1
8 to 30 nights	b.	265	476	1
31 to 60 nights	C.	100	209	0
61 to 90 nights	d.	41	113	0
91 to 120 nights	e.	15	103	0
121 to 150 nights	f.	13	61	0
151 to 180 nights	g.	6	2	0
181 to 210 nights	h.	3	1	0
211 to 240 nights	i.	0	0	0
241 to 270 nights	j.	1	0	0
271 to 300 nights	k.	0	0	0
301 to 330 nights	l.	0	0	0
331 to 360 nights	m.	0	0	0
361 to 366 nights	n.	0	0	0
Missing this Information	0.	0	0	0
	Total:	842	1504	2

# ES-IND Question 14: Number of Nights in Emergency Shelter for Children (i.e., unaccompanied youth)

		# of FEMALES	# of MALES	# of MISSING GENDER
1 to 7 nights	a.	0	0	0
8 to 30 nights	b.	0	0	0
31 to 60 nights	C.	0	0	0
61 to 90 nights	d.	0	1	0
91 to 120 nights	e.	0	0	0
121 to 150 nights	f.	0	0	0
151 to 180 nights	g.	0	0	0
181 to 210 nights	h.	0	0	0
211 to 240 nights	i.	0	0	0
241 to 270 nights	j.	0	0	0
271 to 300 nights	k.	0	0	0
301 to 330 nights	I.	0	0	0
331 to 360 nights	m.	0	0	0
361 to 366 nights	n.	0	0	0
Missing this Information	0.	0	0	0
	Total:	0	1	0

# Survey Response Set: TH-FAM: Transitional Housing for Families

### **Total Counts**

# **TH-FAM Question 1: Total Number of Persons in Families Who Used Transitional Housing During Covered Time Period**

# of Persons /


		Beds	
Unduplicated number of Persons in	a.	1508	
Families <sup>a</sup> that used Transitional Housing			
participating in HMIS			
Number of transitional housing beds for	b.	603.00	HMIS Bed Coverage Rate: 91.00%
Persons in Families included in HMIS			
(i.e., bed capacity for participating			
providers)			
Number of transitional housing beds for	c.	60.00	
Persons in Families at providers not			
participating in HMIS (i.e., bed capacity			
for non-participating providers)			
Number of Persons in Families who used	d.	271	
more than one HMIS participating			
transitional housing program in a family			

### TH-FAM Question 2: How many Persons in Families were using Transitional Housing ...

		# of Persons	# of HMIS participating beds
on average per night during covered	a.	513.73	603.00
time period? <b>B</b> c	ed Ut	ilization Rate:	85.00%
on Wednesday of the last week in October (October 26, 2011)?	b. ed Ut	537 ilization Rate:	603.00 <b>89.00</b> %
on Wednesday of the last week in January (January 25, 2012)?	c. ed Ut	541 ilization Rate:	603.00 <b>90.00%</b>
on Wednesday of the last week in April (April 25, 2012)?	d. ed Ut	510 ilization Rate:	603.00 <b>85.00</b> %
on Wednesday of the last week in July (July 25, 2012)?	e. ed Ut	509	603.00 <b>84.00%</b>

## Demographics

## TH-FAM Question 3: Age\*



	Age of Adults:		# of Persons
	18 to 30	e.	233
	31 to 50	f.	344
	51 to 61	g.	25
	62 or older	h.	1
		Total:	603
Missino	g this information	i.	2

Persons Reported:

25 of 81 5/10/17, 3:43 PM

1508

#### **TH-FAM Question 4: Gender\***

		# of Children	# of Adults
Female	a.	439	472
Male	b.	464	130
Transgender male to female	c.	0	0
Transgender female to male	d.	0	0
Other	e.	0	0
Missing this information	f.	0	1
	Total:	903	603
Persons Rep	 orted:	 1506	

**TH-FAM Question 5: Ethnicity** 

# of Persons
Non-Hispanic/Non-Latino a. 855

Hispanic/Latino **b.** 649

Missing this information **c.** 4

*Total:* 1508

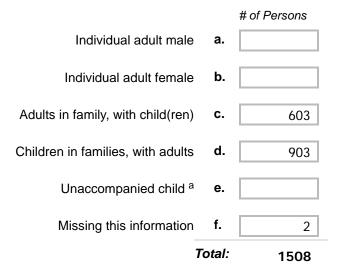
### **TH-FAM Question 6: Race**

	Total:	1508
Missing this information	h.	5
Multiple races	g.	118
Native Hawaiian or Other Pacific Islander	f.	22
American Indian or Alaska Native	e.	10
Asian	d.	15
Black or African-American	c.	529
White, Hispanic/Latino	b.	558
White, Non-Hispanic/Non-Latino	a.	251
		# of Persons

## **TH-FAM Question 7: Persons by Household Size**

		Persons by Household Size
1 Person	a.	
2 Persons	<b>b.</b>	402
3 Persons	c.	452
4 Persons	d.	318
5 or more persons	е.	336
Missing this information	f.	0
	Total:	1508

### **TH-FAM Question 8: Persons by Household Type**



### **TH-FAM Question 9: Veteran Status (Adults only)**

	Total:	603
Missing this information	C.	5
Not a veteran	b.	557
A veteran	a.	41
		# of Persons

### TH-FAM Question 10: How Many Persons in Families are Disabled (Adults Only)?

		# of Persons
Yes, disabled	a.	130
Not disabled	b.	471
Missing this information	C.	2
	Total:	603

## **Prior Living Situation**

# TH-FAM Question 11: Living Arrangement the Night Before Program Entry for Adults in Families using Transitional Housing

		# of Persons
Emergency shelter	a.	170
Transitional housing	b.	72
Permanent supportive housing	c.	2
Psychiatric facility	d.	0
Substance abuse treatment center/detox	e.	12
Hospital (non-psychiatric)	f.	0
Jail, prison, or juvenile detention	g.	1
Rental by client (VASH subsidy)	h.	0
Rental by client (other subsidy)	i.	7
Rental by client (no subsidy)	j.	17
Owned by client (with subsidy)	k.	1
Owned by client (no subsidy)	I.	0
Staying with family	m.	116
Staying with friends	n.	60
Hotel or motel (no voucher)	Ο.	18
Foster care home	p.	1
Place not meant for habitation	q.	116
Safe Haven	r.	0
Other living arrangement	s.	2
Missing this information	t.	8
7	otal:	603

# TH-FAM Question 12: How long did adults in families stay in their living arrangements the night before program entry?

		# of Persons
One week or less	a.	59
More than one week, but less than a month		132
One to three months	C.	187
More than three months, but less than a year		161
One year or longer	e.	51
Missing this information	f.	13
	Total:	603

Length of Stay

### **TH-FAM Question 13: Number of Nights in Transitional Housing for Adults in Families**

		# of FEMALES	# of MALES	# of MISSING GENDER
1 to 7 nights	a.	27	1	0
8 to 30 nights	b.	69	21	0
31 to 60 nights	c.	63	27	0
61 to 90 nights	d.	39	18	0
91 to 120 nights	e.	52	12	1
121 to 150 nights	f.	67	21	0
151 to 180 nights	g.	21	5	0
181 to 210 nights	h.	21	5	0
211 to 240 nights	i.	32	4	0
241 to 270 nights	j.	10	5	0
271 to 300 nights	k.	15	4	0
301 to 330 nights	I.	13	2	0
331 to 360 nights	m.	10	2	0
361 to 366 nights	n.	32	3	0
Missing this Information	0.	1	0	0
Τ	otal:	472	130	1

### TH-FAM Question 14: Number of Nights in Transitional Housing for Children in Families

		# of FEMALES	# of MALES	# of MISSING GENDER
1 to 7 nights	a.	28	32	0
8 to 30 nights	b.	56	92	0
31 to 60 nights	c.	75	56	0
61 to 90 nights	d.	38	35	0
91 to 120 nights	e.	46	51	0
121 to 150 nights	f.	62	75	0
151 to 180 nights	g.	20	16	0
181 to 210 nights	h.	10	19	0
211 to 240 nights	i.	30	23	0
241 to 270 nights	j.	16	8	0
271 to 300 nights	k.	12	17	0
301 to 330 nights	I.	14	9	0
331 to 360 nights	m.	9	9	0
361 to 366 nights	n.	21	22	0
Missing this Information	0.	2	0	0
7	Total:	439	464	0

### **Household Counts**

## TH-FAM Question 15: How Many Family Households Stayed in Transitional Housing

		# of Households
at any time during the covered time	a.	500
period?		
on Wednesday of the last week in	b.	175
October (October 26, 2011)?		
on Wednesday of the last week in	c.	180
January (January 25, 2012)?		
on Wednesday of the last week in April	d.	181
(April 25, 2012)?		
on Wednesday of the last week in July	e.	180

(July 25, 2012)?

# Survey Response Set: TH-IND: Transitional Housing for Individuals

### **Total Counts**

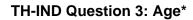
# TH-IND Question 1: Total Number of Individuals Who Used Transitional Housing During Covered Time Period

	# of Persons / Beds		
	3518	a.	Unduplicated number of Individuals <sup>a</sup> that
			used Transitional Housing participating in HMIS
HMIS Bed Coverage Rate: 99.00%	1407.00	b.	Number of transitional housing beds for Individuals included in HMIS (i.e., bed capacity for participating providers)
	21.00	c.	Number of transitional housing beds for Individuals at providers not participating in HMIS (i.e., bed capacity for non-participating providers)
	579	d.	Number of Individuals who used more than one HMIS participating transitional housing provider as an individual

## TH-IND Question 2: How many Individuals were using Transitional Housing $\dots$

		# of Persons	# of HMIS participating beds
on average per night during covered	a.	1295.89	1407.00
time period? <b>B</b>	ed Ut	ilization Rate:	92.00%
on Wednesday of the last week in	b.	1301	1407.00
October (October 26, 2011)?B	ed Ut	ilization Rate:	92.00%
on Wednesday of the last week in	c.	1271	1407.00
January (January 25, 2012)? <b>B</b>	ed Ut	ilization Rate:	90.00%
on Wednesday of the last week in April	d.	1291	1407.00
(April 25, 2012)? <b>B</b>	ed Ut	ilization Rate:	92.00%
on Wednesday of the last week in July	e.	1317	1407.00
(July 25, 2012)? <b>B</b>	ed Ut	ilization Rate:	94.00%

# Demographics



Age of Children:		# of Persons
Under 1	a.	1
1 to 5	b.	1
6 to 12	C.	0
13 to 17	d.	39
Total:		41
Age of Adults:		# of Persons
18 to 30	e.	492
31 to 50	f.	1612
51 to 61	g.	1192
62 or older	h.	181
Total:		3477
Missing this information	i.	0
Persons Reported:		3518

#### **TH-IND Question 4: Gender\***

		# of Children	# of Adults
Female	a.	24	891
Male	b.	17	2577
Transgender male to female	c.	0	7
Transgender female to male	d.	0	0
Other	e.	0	0
Missing this information	f.	0	2
	Total:	41	3477
Persons Rep	 orted:	3518	

TH-IND Question 5: Ethnicity

# of Persons

Non-Hispanic/Non-Latino **a.** 2928

Hispanic/Latino **b.** 580

Missing this information **c.** 10

Total: 3518

#### **TH-IND Question 6: Race**

		# of Persons
White, Non-Hispanic/Non-Latino	a.	1769
White, Hispanic/Latino	b.	519
Black or African-American	C.	959
Asian	d.	47
American Indian or Alaska Native	•	20
American mulan of Alaska Native	e.	30
Native Hawaiian or Other Pacific Islander	f.	39
Tradive Flawarian of Other Facilie Islander	••	37
Multiple races	g.	141
Waldpio racco	3.	171
Missing this information	h.	14
g and mornique		
	Total:	3518


### **TH-IND Question 7: Persons by Household Size**

		Persons by Household Size
1 Person	a.	3503
2 Persons	b.	12
3 Persons	C.	3
4 Persons	d.	0
5 or more persons	e.	0
Missing this information	f.	0
	Total:	3518

#### **TH-IND Question 8: Persons by Household Type**

		# of Persons
Persons in adult-only households: *Options: A + B + E		3475
·		
Persons in children-only households: *Options: F + G		41
Options: F + G		
Persons in one-person households:		3501
*Options: A + B + G		
Persons in multiple-person		15
households: *Options: E + F		
Options: 2 11		
Individual adult male	a.	2572
Individual adult female	b.	892
Adult in family, with child(ren)	C.	
Children in families, with adults	d.	
Households with only adults	e.	11
Households with only children	f.	4
Unaccompanied child <sup>a</sup>	g.	37
Missing this information	h.	2
	Total:	3518

### TH-IND Question 9: Veteran Status (Adults only)



### TH-IND Question 10: How Many Individuals are Disabled (Adults Only)?

7	Total:	3477
Missing this information	C.	24
Not disabled	b.	1273
Yes, disabled	a.	2180
		# of Persons

### **Prior Living Situation**

## TH-IND Question 11: Living Arrangement the Night Before Program Entry for Individuals using Transitional Housing

		# of Persons
Emergency shelter	a.	271
Transitional housing	b.	369
Permanent supportive housing	c.	7
Psychiatric facility	d.	56
Substance abuse treatment center/detox	e.	200
Hospital (non-psychiatric)	f.	88
Jail, prison, or juvenile detention	g.	73
Rental by client (VASH subsidy)	h.	0
Rental by client (other subsidy)	i.	5
Rental by client (no subsidy)	j.	29
Owned by client (with subsidy)	k.	0
Owned by client (no subsidy)	I.	1
Staying with family	m.	97
Staying with friends	n.	128
Hotel or motel (no voucher)	о.	34
Foster care home	p.	0
Place not meant for habitation	q.	2054
Safe Haven	r.	2
Other living arrangement	s.	79
Missing this information	t.	25
	Total:	3518

## TH-IND Question 12: How long did individual stay in their living arrangements the night before program entry?

		# of Persons
One week or less	; a.	415
More than one week, but less than a month		919
One to three months	с.	783
More than three months, but less than a year		690
One year or longer	е.	421
Missing this information	f.	290
	Total:	3518

Length of Stay

#### **TH-IND Question 13: Number of Nights in Transitional Housing for Adults**

		# of FEMALES	# of MALES	# of MISSING GENDER
1 to 7 nights	a.	80	208	0
8 to 30 nights	b.	127	415	1
31 to 60 nights	c.	137	337	0
61 to 90 nights	d.	91	272	0
91 to 120 nights	e.	90	222	0
121 to 150 nights	f.	50	186	1
151 to 180 nights	g.	53	148	0
181 to 210 nights	h.	38	141	0
211 to 240 nights	i.	29	114	0
241 to 270 nights	j.	36	86	0
271 to 300 nights	k.	33	67	0
301 to 330 nights	I.	20	66	0
331 to 360 nights	m.	29	76	0
361 to 366 nights	n.	77	233	0
Missing this Information	0.	8	6	0
7	otal:	898	2577	2

## TH-IND Question 14: Number of Nights in Transitional Housing for Children (i.e., unaccompanied youth)

		# of FEMALES	# of MALES	# of MISSING GENDER
1 to 7 nights	a.	0	0	0
8 to 30 nights	b.	1	1	0
31 to 60 nights	c.	4	1	0
61 to 90 nights	d.	4	1	0
91 to 120 nights	e.	3	1	0
121 to 150 nights	f.	2	0	0
151 to 180 nights	g.	2	3	0
181 to 210 nights	h.	1	1	0
211 to 240 nights	i.	1	1	0
241 to 270 nights	j.	0	2	0
271 to 300 nights	k.	0	1	0
301 to 330 nights	I.	1	1	0
331 to 360 nights	m.	0	1	0
361 to 366 nights	n.	5	3	0
Missing this Information	0.	0	0	0
7	otal:	24	17	0

### Survey Response Set: PSH-FAM: Permanent Supportive Housing for Families

#### **Total Counts**

### PSH-FAM Question 1: Total Number of Persons in Families Who Used Permanent Supportive Housing (PSH) During Covered Time Period

# of Persons /

		Beds	
Unduplicated number of Persons in	a.	276	
Families <sup>a</sup> that used a PSH program			
participating in HMIS			
Number of PSH beds for Persons in	b.	239.00	HMIS Bed Coverage Rate: 100%
Families included in HMIS (i.e., bed			
capacity for participating providers)			
Number of PSH beds for Persons in	c.	0.00	
Families at providers not participating in			
HMIS (i.e., bed capacity for			
non-participating providers)			
Number of Persons in Families who used	d.	2	
more than one HMIS participating PSH			
program as part of a family			

### PSH-FAM Question 2: How many Persons in Families were using Permanent Supportive Housing


		# of Persons	# of HMIS participating beds
on average per night during covered	a.	216.91	239.00
time period?B	ed U	tilization Rate:	91.00%
on Wednesday of the last week in	b.	162	167.00
October (October 26, 2011)?B	ed U	tilization Rate:	97.00%
on Wednesday of the last week in	c.	210	219.00
January (January 25, 2012)? <b>B</b>	ed Ut	tilization Rate:	96.00%
on Wednesday of the last week in April	d.	247	267.00
(April 25, 2012)? <b>B</b>	ed U	tilization Rate:	93.00%
on Wednesday of the last week in July	e.	255	271.00
(July 25, 2012)? <b>B</b>	ed Ut	tilization Rate:	94.00%

# PSH-FAM Question 3: How many Persons in Families used Permanent Supportive Housing at some time during covered period and...

# of Persons		
<b>a</b> . 2	a.	were also served as an individual in an emergency shelter during covered time period?
<b>b.</b> 0	b.	were also served as a person in a family in an emergency shelter during covered time period?
<b>c.</b> 1	C.	were also served as an individual in transitional housing during covered time period?
d. 7	d.	were also served as a person in a family in transitional housing during covered time period?
<b>e</b> . 2	e.	were also served as an individual in permanent supportive housing during

### Demographics

### **PSH-FAM Question 4: Age\***




Age of Adults:		# of Persons
18 to 30	e.	44
31 to 50	f.	73
51 to 61	g.	15
62 or older	h.	1
	tal:	133
Missing this information	i.	0

Persons Reported:

48 of 81 5/10/17, 3:43 PM

276

#### **PSH-FAM Question 5: Gender\***



### **PSH-FAM Question 6: Ethnicity**

# of Persons

Non-Hispanic/Non-Latino

Hispanic/Latino

b. 145

Missing this information

C. 1


Total: 276

#### **PSH-FAM Question 7: Race**

		# of Persons
White, Non-Hispanic/Non-Latino	a.	37
White, Hispanic/Latino	b.	133
Black or African-American	C.	81
Asian	d.	5
American Indian or Alaska Native	e.	1
Native Hawaiian or Other Pacific Islander	f.	0
Multiple races	g.	19
Missing this information	h.	0
	Total:	276

50 of 81


#### **PSH-FAM Question 8: Persons by Household Size**




#### **PSH-FAM Question 9: Persons by Household Type**

		# of Persons
Individual adult male	. a.	
Individual adult female	b.	
Adults in family, with child(ren)	C.	133
Children in families, with adults	d.	143
Unaccompanied child <sup>a</sup>	e.	
Missing this information	f.	0
	Total:	276

#### **PSH-FAM Question 10: Veteran Status (Adults only)**



#### PSH-FAM Question 11: How Many Persons in Families are Disabled (Adults Only)?



### PSH-FAM Question 12: How Many Persons in Families had the Following Disability Types (Adults Only)

		# of Persons
Physical disability	a.	1
Developmental disability	b.	4
HIV/AIDS	C.	38
Mental health <sup>a</sup>	d.	7
Substance abuse <sup>a</sup>	e.	1
Both mental health and substance abuse <sup>b</sup>		6
Missing this information <sup>c</sup>	g.	1
	Total:	58

### **Prior Living Situation**

PSH-FAM Question 13: How Many Persons in Families *Entered* Permanent Supportive Housing During the AHAR Reporting Period

Unduplicated count of persons who a. 116 entered

## PSH-FAM Question 14: Living Arrangement the Night Before Program Entry for adults in families in permanent supportive housing

		# of Persons
Emergency shelter	a.	16
Transitional housing	b.	18
Permanent supportive housing	c.	1
Psychiatric facility	d.	0
Substance abuse treatment center/detox	е.	2
Hospital (non-psychiatric)	f.	0
Jail, prison, or juvenile detention	g.	0
Rental by client (VASH subsidy)	h.	0
Rental by client (other subsidy)	i.	3
Rental by client (no subsidy)	j.	38
Owned by client (with subsidy)	k.	0
Owned by client (no subsidy)	I.	2
Staying with family	m.	16
Staying with friends	n.	2
Hotel or motel (no voucher)	О.	4
Foster care home	p.	0
Place not meant for habitation	q.	5
Safe Haven	r.	0
Other living arrangement	s.	5
Missing this information	t.	21
	Total:	133

## PSH-FAM Question 15: How long did adults in families stay in their living arrangements the night before program entry?

		# of Persons
One week or less	a.	3
More than one week, but less than a month		13
One to three months	C.	20
More than three months, but less than a year		31
One year or longer	e.	40
Missing this information	f.	26
	Total:	133

# PSH-FAM Question 16: How Many Persons in Families *Exited* Permanent Supportive Housing During the AHAR Reporting Period

Unduplicated count of persons who exited a. 19

## PSH-FAM Question 17: What was the Destination of Persons in Families in Permanent Supportive Housing Who Exited the Program During the AHAR Period?

Emergency shelter	a.	0
Transitional housing	b.	0
Permanent supportive housing	C.	0
Psychiatric facility	d.	0
Substance abuse treatment or detox	e.	0
Hospital (non-psychiatric)	f.	0
Jail, prison or juvenile detention	g.	0
Rental by client (VASH subsidy)	h.	0
Rental by client (other subsidy)	i.	2
Rental by client (no subsidy)	j.	9
Owned by client (with subsidy)	k.	0
Owned by client (no subsidy)	I.	0
Staying with family, temporary tenure	m.	2
Staying with family, permanent tenure	n.	1
Staying with friends, temporary tenure	0.	0
Staying with friends, permanent tenure	p.	0
Hotel or motel (no voucher)	q.	0
Foster care home	r.	0
Place not meant for habitation	s.	0
Safe Haven	t.	0
Deceased	u.	0
Other living arrangement	v.	0
Missing this information	w.	5
T	otal:	19

### Length of Stay

# PSH-FAM Question 18: Number of Nights in Permanent Supportive Housing for Adults in Families During the AHAR Reporting Period

		# of FEMALES	# of MALES	# of MISSING GENDER
1 to 7 nights	a.	0	1	0
8 to 30 nights	b.	1	1	0
31 to 60 nights	c.	2	2	0
61 to 90 nights	d.	4	0	0
91 to 120 nights	e.	2	1	0
121 to 150 nights	f.	3	0	0
151 to 180 nights	g.	6	0	0
181 to 210 nights	h.	4	0	0
211 to 240 nights	i.	2	1	0
241 to 270 nights	j.	13	12	0
271 to 300 nights	k.	2	1	0
301 to 330 nights	l.	0	0	0
331 to 360 nights	m.	0	0	0
361 to 366 nights	n.	47	27	0
Missing this Information	О.	0	1	0
7	otal:	86	47	0

## PSH-FAM Question 19: Number of Nights in Permanent Supportive Housing for Children in Families During the AHAR Reporting Period

		# of FEMALES	# of MALES	# of MISSING GENDER
1 to 7 nights	a.	1	2	0
8 to 30 nights	b.	2	0	0
31 to 60 nights	c.	0	2	0
61 to 90 nights	d.	2	3	0
91 to 120 nights	e.	0	2	0
121 to 150 nights	f.	3	1	0
151 to 180 nights	g.	4	2	0
181 to 210 nights	h.	2	5	0
211 to 240 nights	i.	1	1	0
241 to 270 nights	j.	17	13	0
271 to 300 nights	k.	1	1	0
301 to 330 nights	I.	1	0	0
331 to 360 nights	m.	0	0	0
361 to 366 nights	n.	33	42	1
Missing this Information	О.	0	1	0
To	otal:	67	75	1

### PSH-FAM Question 20: Total Length of Stay for Adults in Permanent Supportive Housing for the *Most Recent Consecutive Stay* During the AHAR Reporting Period

		# of FEMALES	# of MALES	# of MISSING GENDER
0 to 6 months (or 1 to 180 nights)	a.	15	4	0
7 to 12 months (or 181 to 366 nights)	b.	21	14	0
13 to 18 months (or 367 to 545 nights)	C.	7	1	0
19 to 24 months (or 546 to 730 nights)	d.	7	2	0
2 to 5 years (or 731 to 1,825 nights)	e.	19	14	0
More than 5 years (1,826 nights or greater)		17	12	0
Missing this information	g.	0	0	0
	Total:	86	47	0

### PSH-FAM Question 21: Total Length of Stay for Children in Permanent Supportive Housing for the *Most Recent Consecutive Stay* During the AHAR Reporting Period

		# of FEMALES	# of MALES	# of MISSING GENDER
0 to 6 months (or 1 to 180 nights)	a.	11	11	0
7 to 12 months (or 181 to 366 nights)	b.	22	20	0
13 to 18 months (or 367 to 545 nights)	C.	2	4	1
19 to 24 months (or 546 to 730 nights)	d.	5	11	0
2 to 5 years (or 731 to 1,825 nights)	e.	19	19	0
More than 5 years (1,826 nights or greater)	f.	8	10	0
Missing this information	g.	0	0	0
	Total:	67	75	1

#### **Household Counts**

### PSH-FAM Question 22: How Many Family Households Stayed in Permanent Supportive Housing

		# of Households
at any time during the covered time period?	a.	88
on Wednesday of the last week in October (October 26, 2011)?	b.	49
on Wednesday of the last week in January (January 25, 2012)?	c.	62
on Wednesday of the last week in April (April 25, 2012)?	d.	77
on Wednesday of the last week in July (July 25, 2012)?	e.	81

#### Survey Response Set: PSH-IND: Permanent Supportive Housing for Individuals

#### **Total Counts**

### PSH-IND Question 1: Total Number of Individuals Who Used Permanent Supportive Housing (PSH) During Covered Time Period

# of Persons /

Beds Unduplicated number of Individualsa that 994 used a PSH program participating in **HMIS** Number of PSH beds for Individuals b. 768.00 **HMIS Bed Coverage Rate: 78.00%** included in HMIS (i.e., bed capacity for participating providers) Number of PSH beds for Individuals at C. 218.00 providers not participating in HMIS (i.e., bed capacity for non-participating providers) d. Number of Individuals who used more 19 than one HMIS participating permanent supportive housing as an individuals

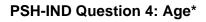
#### PSH-IND Question 2: How many Individuals were using Permanent Supportive Housing ...

# of Persons # of HMIS participating beds ... on average per night during covered a. 737.09 768.00 time period?Bed Utilization Rate: 96.00% ... on Wednesday of the last week in b. 528 615.00 October (October 26, 2011)? Bed Utilization Rate: 86.00% ... on Wednesday of the last week in 729 787.00 January (January 25, 2012)? Bed Utilization Rate: 93.00% ... on Wednesday of the last week in April 790 818.00 (April 25, 2012)?Bed Utilization Rate: 97.00% ... on Wednesday of the last week in July 820 855.00 (July 25, 2012)?Bed Utilization Rate: 96.00%

## PSH-IND Question 3: How many Individuals used Permanent Supportive Housing at some time during covered period and...

# of Persons		
53	a.	were also served as an individual in an emergency shelter during covered time
		period?
0	b.	were also served as a person in a
		family in an emergency shelter during
		covered time period?
93	c.	were also served as an individual in
		transitional housing during covered time
		period?
1	d.	were also served as a person in a
		family in transitional housing during
		covered time period?
2	e.	were also served as a person in a
		family in permanent supportive housing
		during covered time period?

### Demographics



Age of Children: Under 1 1 to 5 6 to 12	a. b. c.	# of Persons  0  0  0
13 to 17	d.	1
7	otal:	1
Age of Adults: 18 to 30	 e.	# of Persons
31 to 50	f.	337
51 to 61	g.	453
62 or older	h.	132
7	otal:	992
Missing this information	i.	1
Persons Repo	<b>-</b> rted:	994

#### **PSH-IND Question 5: Gender\***

		# of Children	# of Adults
Female	a.	1	270
Male	b.	0	708
Transgender male to female	c.	0	11
Transgender female to male	d.	0	1
Other	e.	0	1
Missing this information	f.	0	1
	Total:	1	992
Persons Repo	 orted:	993	

### **PSH-IND Question 6: Ethnicity**

	Total:	994
Missing this information	C.	6
Hispanic/Latino	b.	139
Non-Hispanic/Non-Latino	a.	849
		# of Persons

#### **PSH-IND Question 7: Race**

		# of Persons
White, Non-Hispanic/Non-Latino	a.	530
White, Hispanic/Latino	b.	114
Black or African-American	c.	283
Asian	d.	17
American Indian or Alaska Native	e.	14
Native Hawaiian or Other Pacific Islander	f.	6
Multiple races	g.	21
Missing this information	h.	9
	Total:	994


#### **PSH-IND Question 8: Persons by Household Size**

	Total:	994
Missing this information	f.	0
5 or more persons	e.	0
4 Persons	d.	0
3 Persons	c.	3
2 Persons	b.	52
1 Person	a.	939
		Persons by Household Size


#### **PSH-IND Question 9: Persons by Household Type**

		# of Persons
Persons in adult-only households: *Options: A + B + E		990
Persons in children-only households: *Options: F + G		1
Persons in one-person households: *Options: A + B + G		936
Persons in multiple-person households: *Options: E + F		55
Individual adult male	a.	678
Individual adult female	b.	257
Adult in family, with child(ren)	c.	
Children in families, with adults	d.	
Households with only adults	e.	55
Households with only children	f.	0
Unaccompanied child <sup>a</sup>	g.	1
Missing this information	h.	1
	Total:	992

#### **PSH-IND Question 10: Veteran Status (Adults only)**



#### PSH-IND Question 11: How Many Individuals are Disabled (Adults Only)?



#### PSH-IND Question 12: How Many Individuals had the Following Disability Types (Adults Only)

		# of Persons
Physical disability	, a.	115
Developmental disability	, <b>b.</b>	135
HIV/AIDS	С.	174
Mental health <sup>a</sup>	d.	254
Substance abuse <sup>a</sup>	е.	43
Both mental health and substance abuse <sup>b</sup>		262
Missing this information <sup>c</sup>	g.	24
	Total:	1007

#### **Prior Living Situation**

PSH-IND Question 13: How Many Individuals *Entered* Permanent Supportive Housing During the AHAR Reporting Period

Unduplicated count of persons who a. 481 entered

## PSH-IND Question 14: Living Arrangement the Night Before Program Entry for individuals in permanent supportive housing

		# of Persons
Emergency shelter	a.	145
Transitional housing	b.	122
Permanent supportive housing	C.	22
Psychiatric facility	d.	16
Substance abuse treatment center/detox	e.	18
Hospital (non-psychiatric)	f.	7
Jail, prison, or juvenile detention	g.	5
Rental by client (VASH subsidy)	h.	1
Rental by client (other subsidy)	i.	17
Rental by client (no subsidy)	j.	121
Owned by client (with subsidy)	k.	0
Owned by client (no subsidy)	l.	4
Staying with family	m.	21
Staying with friends	n.	24
Hotel or motel (no voucher)	О.	11
Foster care home	p.	1
Place not meant for habitation	q.	285
Safe Haven	r.	7
Other living arrangement	s.	17
Missing this information	t.	150
7	otal:	994

## PSH-IND Question 15: How long did individuals stay in their living arrangements the night before program entry?

		# of Persons
One week or less	a.	30
More than one week, but less than a month		79
One to three months	c.	137
More than three months, but less than a year		188
One year or longer	r <b>e.</b>	370
Missing this information	f.	190
	Total:	994

# PSH-IND Question 16: How Many Individuals *Exited* Permanent Supportive Housing During the AHAR Reporting Period

Unduplicated count of persons who a. 116 exited

## PSH-IND Question 17: What was the Destination of Individuals in Permanent Supportive Housing Who Exited the Program During the AHAR Period?

Emergency shelter	a.	0
Transitional housing	b.	0
Permanent supportive housing	c.	6
Psychiatric facility	d.	0
Substance abuse treatment or detox	e.	0
Hospital (non-psychiatric)	f.	1
Jail, prison or juvenile detention	g.	2
Rental by client (VASH subsidy)	h.	0
Rental by client (other subsidy)	i.	20
Rental by client (no subsidy)	j.	29
Owned by client (with subsidy)	k.	3
Owned by client (no subsidy)	I.	1
Staying with family, temporary tenure	m.	2
Staying with family, permanent tenure	n.	18
Staying with friends, temporary tenure	ο.	2
Staying with friends, permanent tenure	p.	1
Hotel or motel (no voucher)	q.	1
Foster care home	r.	0
Place not meant for habitation	s.	1
Safe Haven	t.	0
Deceased	u.	14
Other living arrangement	V.	6
Missing this information	w.	9
•	Total:	116

### Length of Stay

# PSH-IND Question 18: Number of Nights in Permanent Supportive Housing for Adults During the AHAR Reporting Period

		# of FEMALES	# of MALES	# of MISSING GENDER
1 to 7 nights	a.	0	14	0
8 to 30 nights	b.	4	22	0
31 to 60 nights	c.	10	31	0
61 to 90 nights	d.	6	33	0
91 to 120 nights	e.	8	35	0
121 to 150 nights	f.	10	20	0
151 to 180 nights	g.	5	18	0
181 to 210 nights	h.	9	25	1
211 to 240 nights	i.	8	25	0
241 to 270 nights	j.	35	169	0
271 to 300 nights	k.	6	15	0
301 to 330 nights	I.	8	13	0
331 to 360 nights	m.	6	12	0
361 to 366 nights	n.	161	269	0
Missing this Information	О.	5	8	0
Τ	otal:	281	709	1

# PSH-IND Question 19: Number of Nights in Permanent Supportive Housing for Children (i.e., unaccompanied youth) During the AHAR Reporting Period

		# of FEMALES	# of MALES	# of MISSING GENDER
1 to 7 nights	a.	0	0	0
8 to 30 nights	b.	0	0	0
31 to 60 nights	c.	0	0	0
61 to 90 nights	d.	0	0	0
91 to 120 nights	e.	0	0	0
121 to 150 nights	f.	0	0	0
151 to 180 nights	g.	1	0	0
181 to 210 nights	h.	0	0	0
211 to 240 nights	i.	0	0	0
241 to 270 nights	j.	0	0	0
271 to 300 nights	k.	0	0	0
301 to 330 nights	I.	0	0	0
331 to 360 nights	m.	0	0	0
361 to 366 nights	n.	0	0	0
Missing this Information	0.	0	0	0
T	otal:	1	0	0

## PSH-IND Question 20: Total Length of Stay for Adults in Permanent Supportive Housing for the *Most Recent Consecutive Stay* During the AHAR Reporting Period

		# of FEMALES	# of MALES	# of MISSING GENDER
0 to 6 months (or 1 to 180 nights)	a.	33	162	0
7 to 12 months (or 181 to 366 nights)	b.	76	237	1
13 to 18 months (or 367 to 545 nights)	C.	27	45	0
19 to 24 months (or 546 to 730 nights)	d.	22	52	0
2 to 5 years (or 731 to 1,825 nights)	e.	74	120	0
More than 5 years (1,826 nights or greater)		49	93	0
Missing this information	g.	0	0	0
	Total:	281	709	1

## PSH-IND Question 21: Total Length of Stay for Children in Permanent Supportive Housing for the *Most Recent Consecutive Stay* During the AHAR Reporting Period

		# of FEMALES	# of MALES	# of MISSING GENDER
0 to 6 months (or 1 to 180 nights)	a.	1	0	0
7 to 12 months (or 181 to 366 nights)	b.	0	0	0
13 to 18 months (or 367 to 545 nights)	C.	0	0	0
19 to 24 months (or 546 to 730 nights)	d.	0	0	0
2 to 5 years (or 731 to 1,825 nights)	e.	0	0	0
More than 5 years (1,826 nights or greater)		0	0	0
Missing this information	g.	0	0	0
	Total:	1	0	0

### Survey Response Set: Summary: Summary of the reporting categories

Summary

**THIND** 

**ESIND THFAM** 

**ESFAM** 

#### Summary Question 1: Number of persons in your HMIS who appeared in...\*

# of Persons

		# 01 7 6130113	LOIA		10 111171	
All four program-household types:	a.	1	ESFAM	ESIND	THFAM	THIND
<ul> <li>Individual in emergency shelter (ESIND),</li> <li>Family member in emergency shelter (ESFAM),</li> <li>Individual in transitional housing (THIND), and</li> <li>Family member in transitional housing (THFAM).</li> </ul>			1		1 1	1
these 3 program-household types only: ESIND, ESFAM, and THIND	b.	1	ESFAM 1	ESIND	THFAM <b>1</b> 0	THIND 1
these 3 program-household types only: ESIND, ESFAM, and THFAM	c.	5	ESFAM 5	ESIND	THFAM 5 5	THIND 0
these 3 program-household types only: ESIND, THIND, and THFAM	d.	7	ESFAM 0	ESIND	THFAM <b>7</b>	THIND 7
these 3 program-household types only: ESFAM, THIND, and THFAM	e.	3	ESFAM 3	ESIND	THFAM 0 <b>3</b>	THIND 3
these 2 program-household types only: ESIND and ESFAM	f.	3	ESFAM 3	ESIND	THFAM <b>3</b> 0	THIND 0
these 2 program-household types only: ESIND and THIND	g.	875	ESFAM 0	ESIND 87	THFAM <b>5</b> 0	THIND <b>875</b>
these 2 program-household types only: ESIND and THFAM	h.	12	ESFAM 0	ESIND 1	THFAM 2 12	THIND 0
these 2 program-household types only: ESFAM and THIND	i.	3	ESFAM 3	ESIND	THFAM 0 0	THIND 3
these 2 program-household types only: ESFAM and THFAM	j.	361	ESFAM <b>361</b>	ESIND	THFAM 0 <b>361</b>	THIND 0
these 2 program-household types only: THIND and THFAM	k.	30	ESFAM 0	ESIND	THFAM 0 <b>30</b>	THIND <b>30</b>

one program-household type only: ESIND	<b>I.</b> 1446	ESFAM ESIND 0 <b>14</b> 4	THFAM THIND  16 0 0
one program-household type only: ESFAM	<b>m.</b> 447	ESFAM ESIND 447	THFAM THIND 0 0
one program-household type only: THIND	<b>n.</b> 2598	ESFAM ESIND 0	THFAM THIND 0 0 <b>2598</b>
one program-household type only: THFAM	<b>o</b> . 1089	ESFAM ESIND 0	THFAM THIND 0 0
7	otal:		

ESFAM ESIND THFAM THIND

Reporting Category Totals: 824 2350 1508 3518

Summary Question 2: Number of emergency shelter year round family units in your current inventory for the AHAR community at the start of the covered time period (Information for 2a has been pre-populated from your Housing Inventory Count (HIC). Please edit if you updated your emergency shelter units.)

# of Units
Year Round Family Units
a. 1.00

Summary Question 3: Number of transitional housing family units in your current inventory for the AHAR community at the start of the covered time period (Information for 3a has been pre-populated from your Housing Inventory Count (HIC). Please edit if you updated your transitional housing units.)

# of Units
Year Round Family Units a. 189.00

Summary Question 4: Number of permanent supportive housing family units in your current inventory for the AHAR community at the start of the covered time period (Information for 4a has been pre-populated from your Housing Inventory Count (HIC). Please edit if you updated your permanent supportive housing units.)

# of Units

Year Round Family Units

**a.** 63.00