Survey Response Set: ES-FAM: Emergency Shelters for Families

Total Counts

ES-FAM Question 1: Total Number of Persons in Families Who Used Emergency Shelters During Covered Time Period

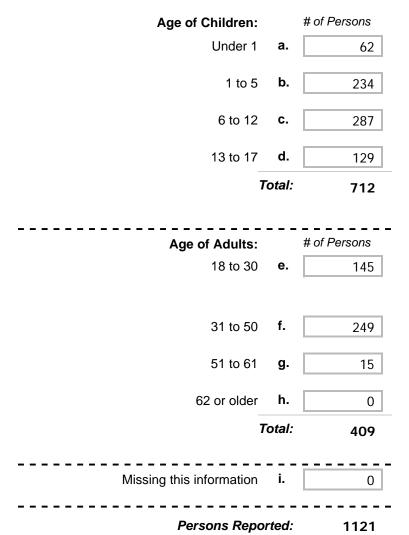
		# of Persons / Beds	
Unduplicated number of Persons in	a.	1121	
Families ^a that used Emergency Shelters participating in HMIS			
Number of emergency, year-round	b.	68.90	HMIS Bed Coverage Rate: 100%
equivalent shelter beds ^b for Persons in			
Families included in HMIS (i.e., bed			
capacity for participating providers)			
Number of emergency, year-round	C.	0.00	
equivalent shelter beds ^b for Persons in			
Families at providers not participating in			
HMIS (i.e., bed capacity for			
non-participating providers)			
Number of Persons in Families who used	d.	42	
more than one HMIS participating			
emergency shelter as part of a family			

ES-FAM Question 2: How many Persons in Families were using Emergency Shelters ...

		# of Persons	# of HMIS participating beds
on average per night during covered	a.	76.00	68.90
time period? B	ed Ut	ilization Rate:	110.00%
on Wednesday of the last week in	b.	151	140.00
October (October 31, 2012)?B	ed Ut	ilization Rate:	108.00%
on Wednesday of the last week in	C.	96	90.00
January (January 30, 2013)? B	ed Ut	ilization Rate:	107.00%
on Wednesday of the last week in April	d.	52	53.00
(April 24, 2013)? B	ed Ut	ilization Rate:	98.00%
on Wednesday of the last week in July	e.	85	61.00
(July 31, 2013)? B	ed Ut	ilization Rate:	139.00%

Demographics





ES-FAM Question 4: Gender*

		# of Children	# of Adults
Female	e a.	372	378
Male	b.	340	30
Transgender male to female	c.	0	0
Transgender female to male	d.	0	0
Other	е.	0	0
Missing this information	f.	0	1
	Total:	712	409
Persons Rep	 orted:	1121	

ES-FAM Question 5: Ethnicity

of Persons

Non-Hispanic/Non-Latino **a.** 571

Hispanic/Latino **b.** 550

Missing this information **c.** 0

Total: 1121

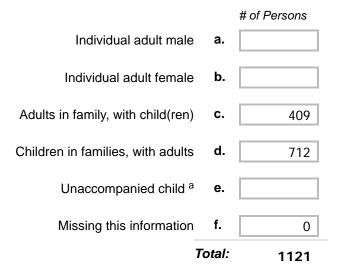
ES-FAM Question 6: Race

		# of Persons
White, Non-Hispanic/Non-Latino	a.	166
White, Hispanic/Latino	b.	503
Black or African-American	C.	337
Asian	d.	7
American Indian or Alaska Native	e.	11
Native Hawaiian or Other Pacific Islander	f.	18
Multiple races	g.	69
Missing this information	h.	10
	Total:	1121

ES-FAM Question 7: Persons by Household Size

7	Total:	1121
Missing this information	f.	0
5 or more persons	e.	272
4 Persons	d.	196
3 Persons	C.	269
2 Persons	b.	384
1 Person	a.	
		Persons by Household Size

ES-FAM Question 8: Persons by Household Type



ES-FAM Question 9: Veteran Status (Adults only)

•	Total:	409
Missing this information	C.	2
Not a veteran	b.	382
A veteran	a.	25
		# of Persons

ES-FAM Question 10: How Many Persons in Families are Disabled (Adults Only)?

	Total:	409
Missing this information	C.	5
Not disabled	b.	295
Yes, disabled	a.	109
		# of Persons

Prior Living Situation

ES-FAM Question 11: Living Arrangement the Night Before Program Entry for adults in families in emergency shelters

		# of Persons
Emergency shelter	a.	47
Transitional housing	b.	18
Permanent supportive housing	c.	0
Psychiatric facility	d.	0
Substance abuse treatment center/detox	e.	2
Hospital (non-psychiatric)	f.	1
Jail, prison, or juvenile detention	g.	0
Rental by client (VASH subsidy)	h.	2
Rental by client (other subsidy)	i.	0
Rental by client (no subsidy)	j.	94
Owned by client (with subsidy)	k.	0
Owned by client (no subsidy)	l.	4
Staying with family	m.	72
Staying with friends	n.	67
Hotel or motel (no voucher)	Ο.	44
Foster care home	p.	0
Place not meant for habitation	q.	34
Safe Haven	r.	3
Other living arrangement	s.	14
Missing this information	t.	7
7	otal:	409

ES-FAM Question 12: How long did adults in families stay in their living arrangements the night before program entry?

		# of Persons
One week or less	а.	30
More than one week, but less than a month		24
One to three months	C.	37
More than three months, but less than a year		20
One year or longer	е.	13
Missing this information	f.	285
	Total:	409

Length of Stay

ES-FAM Question 13: Number of Nights in Emergency Shelter for Adults in Families

		# of FEMALES	# of MALES	# of MISSING GENDER
1 to 7 nights	a.	153	6	1
8 to 30 nights	b.	134	19	0
31 to 60 nights	c.	63	5	0
61 to 90 nights	d.	18	0	0
91 to 120 nights	e.	7	0	0
121 to 150 nights	f.	0	0	0
151 to 180 nights	g.	1	0	0
181 to 210 nights	h.	0	0	0
211 to 240 nights	i.	0	0	0
241 to 270 nights	j.	0	0	0
271 to 300 nights	k.	0	0	0
301 to 330 nights	l.	0	0	0
331 to 360 nights	m.	2	0	0
361 to 365 nights	n.	0	0	0
Missing this Information	0.	0	0	0
7	Total:	378	30	1

ES-FAM Question 14: Number of Nights in Emergency Shelter for Children in Families

		# of FEMALES	# of MALES	# of MISSING GENDER
1 to 7 nights	a.	149	133	0
8 to 30 nights	b.	124	127	0
31 to 60 nights	c.	69	51	0
61 to 90 nights	d.	18	19	0
91 to 120 nights	e.	10	4	0
121 to 150 nights	f.	0	0	0
151 to 180 nights	g.	0	3	0
181 to 210 nights	h.	0	0	0
211 to 240 nights	i.	0	0	0
241 to 270 nights	j.	0	0	0
271 to 300 nights	k.	0	0	0
301 to 330 nights	I.	0	0	0
331 to 360 nights	m.	2	3	0
361 to 365 nights	n.	0	0	0
Missing this Information	о.	0	0	0
7	otal:	372	340	0

Household Counts

ES-FAM Question 15: How Many Family Households Stayed in Emergency Shelters

		# of Households
at any time during the covered time	a.	379
period?		
on Wednesday of the last week in	b.	43
October (October 31, 2012)?		
on Wednesday of the last week in	c.	31
January (January 30, 2013)?		
on Wednesday of the last week in April	d.	16
(April 24, 2013)?		
on Wednesday of the last week in July	e.	26
(July 31, 2013)?		

Survey Response Set: ES-IND: Emergency Shelters for Individuals

Total Counts

ES-IND Question 1: Total Number of Individuals Who Used Emergency Shelters During Covered Time Period

of Persons /

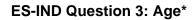
Beds Unduplicated number of Individuals^a that 3158 used Emergency Shelters participating in **HMIS** Number of emergency, year-round b. 355.10 **HMIS Bed Coverage Rate: 95.00%** equivalent shelter beds^b for Individuals included in HMIS (i.e., bed capacity for participating providers) Number of emergency, year-round C. 20.00 equivalent shelter beds^b for Individuals at providers not participating in HMIS (i.e., bed capacity for non-participating providers) d. Number of Individuals who used more 204 than one HMIS participating emergency

shelter as an individual

$\textbf{ES-IND Question 2: How many Individuals were using Emergency Shelters} \ \dots \\$

		# of Persons	# of HMIS participating beds
on average per night during covered	a.	347.00	355.10
time period? B	ed Ut	ilization Rate:	98.00%
on Wednesday of the last week in	b.	46	48.00
October (October 31, 2012)?B	ed Ut	ilization Rate:	96.00%
on Wednesday of the last week in	c.	436	433.00
January (January 30, 2013)? B	ed Ut	ilization Rate:	101.00%
on Wednesday of the last week in April	d.	400	426.00
(April 24, 2013)? B	ed Ut	ilization Rate:	94.00%
on Wednesday of the last week in July	e.	409	406.00
(July 31, 2013)? B	ed Ut	ilization Rate:	101.00%

Demographics



Age of Children:		# of Persons
Under 1	a.	0
1 to 5	b.	0
6 to 12	C.	0
13 to 17	d.	0
7	otal:	0
Age of Adults:		# of Persons
18 to 30	e.	455
31 to 50	f.	1371
51 to 61	g.	1028
62 or older	h.	304
7	otal:	3158
Missing this information	i.	0
Persons Repo	3158	

ES-IND Question 4: Gender*

		# of Children	# of Adults
Female	a.	0	1051
Male	b.	0	2102
Transgender male to female	c.	0	3
Transgender female to male	d.	0	0
Other	e.	0	1
Missing this information	f.	0	1
7	Total:	0	3158
Persons Repo	 rted:	3158	

ES-IND Question 5: Ethnicity

of Persons

Non-Hispanic/Non-Latino **a.** 2636

Hispanic/Latino **b.** 522

Missing this information **c.** 0

Total: 3158

ES-IND Question 6: Race

	Total:	3158
Missing this information	h.	42
Multiple races	g.	94
Native Hawaiian or Other Pacific Islander	f.	42
American Indian or Alaska Native	e.	44
Asian	d.	35
Black or African-American	c.	836
White, Hispanic/Latino	b.	448
White, Non-Hispanic/Non-Latino	a.	1617
		# of Persons


ES-IND Question 7: Persons by Household Size

		Persons by Household Size
1 Person	a.	3133
2 Persons	b.	25
3 Persons	C.	0
4 Persons	d.	0
5 or more persons	e.	0
Missing this information	f.	0
	Total:	3158

ES-IND Question 8: Persons by Household Type

		# of Persons
Persons in adult-only households:		3156
*Options: A + B + E		
Persons in children-only households:		0
*Options: F + G		· ·
·		
Persons in one-person households:		3131
*Options: A + B + G		
Persons in multiple-person		25
households:		
*Options: E + F		
Individual adult male	a.	2089
marviadai addit male	u.	2009
Individual adult female	b.	1042
Adult in family, with child(ren)	C.	
Children in families, with adults	d.	
Households with only adults	e.	25
Households with only shildren	f.	0
Households with only children	1.	0
Unaccompanied child ^a	g.	0
Missing this information	h.	1
-	Total:	3157

ES-IND Question 9: Veteran Status (Adults only)



ES-IND Question 10: How Many Individuals are Disabled (Adults Only)?

	Total:	3158
Missing this information	C.	72
Not disabled	b.	1610
Yes, disabled	a.	1476
		# of Persons

Prior Living Situation

ES-IND Question 11: Living Arrangement the Night Before Program Entry for Individuals in Emergency Shelters

		# of Persons
Emergency shelter	a.	204
Transitional housing	b.	97
Permanent supportive housing	c.	44
Psychiatric facility	d.	20
Substance abuse treatment center/detox	e.	54
Hospital (non-psychiatric)	f.	50
Jail, prison, or juvenile detention	g.	84
Rental by client (VASH subsidy)	h.	2
Rental by client (other subsidy)	i.	3
Rental by client (no subsidy)	j.	194
Owned by client (with subsidy)	k.	0
Owned by client (no subsidy)	l.	17
Staying with family	m.	155
Staying with friends	n.	140
Hotel or motel (no voucher)	0.	105
Foster care home	p.	1
Place not meant for habitation	q.	1860
Safe Haven	r.	9
Other living arrangement	S.	58
Missing this information	t.	61
7	otal:	3158

ES-IND Question 12: How long did individuals stay in their living arrangements the night before program entry?

	Total:	3158
Missing this information	f.	797
One year or longer	r e.	788
More than three months, but less than a year		445
One to three months	S C.	477
More than one week, but less than a month		260
One week or less	a.	391
		# of Persons

Length of Stay

ES-IND Question 13: Number of Nights in Emergency Shelter for Adults

		# of FEMALES	# of MALES	# of MISSING GENDER
1 to 7 nights	a.	545	653	1
8 to 30 nights	b.	284	654	0
31 to 60 nights	c.	97	278	0
61 to 90 nights	d.	49	163	0
91 to 120 nights	e.	30	116	0
121 to 150 nights	f.	16	56	0
151 to 180 nights	g.	10	37	0
181 to 210 nights	h.	8	38	0
211 to 240 nights	i.	7	21	0
241 to 270 nights	j.	4	21	0
271 to 300 nights	k.	2	27	0
301 to 330 nights	I.	2	38	0
331 to 360 nights	m.	0	0	0
361 to 365 nights	n.	0	0	0
Missing this Information	О.	0	0	0
	Total:	1054	2102	1

ES-IND Question 14: Number of Nights in Emergency Shelter for Children (i.e., unaccompanied youth)

		# of FEMALES	# of MALES	# of MISSING GENDER
1 to 7 nights	a.	0	0	0
8 to 30 nights	b.	0	0	0
31 to 60 nights	c.	0	0	0
61 to 90 nights	d.	0	0	0
91 to 120 nights	e.	0	0	0
121 to 150 nights	f.	0	0	0
151 to 180 nights	g.	0	0	0
181 to 210 nights	h.	0	0	0
211 to 240 nights	i.	0	0	0
241 to 270 nights	j.	0	0	0
271 to 300 nights	k.	0	0	0
301 to 330 nights	I.	0	0	0
331 to 360 nights	m.	0	0	0
361 to 365 nights	n.	0	0	0
Missing this Information	О.	0	0	0
T	otal:	0	0	0

Survey Response Set: TH-FAM: Transitional Housing for Families

Total Counts

TH-FAM Question 1: Total Number of Persons in Families Who Used Transitional Housing During Covered Time Period

of Persons /


		Beds	
Unduplicated number of Persons in	a.	1360	
Families ^a that used Transitional Housing			
participating in HMIS			
Number of transitional housing beds for	b.	539.00	HMIS Bed Coverage Rate: 95.00%
Persons in Families included in HMIS			
(i.e., bed capacity for participating			
providers)			
Number of transitional bousing body for	•	20.00	
Number of transitional housing beds for	C.	28.00	
Persons in Families at providers not			
participating in HMIS (i.e., bed capacity			
for non-participating providers)			
Number of Persons in Families who used	d.	220	
more than one HMIS participating			
transitional housing program in a family			

TH-FAM Question 2: How many Persons in Families were using Transitional Housing ...

		# of Persons	# of HMIS participating beds
on average per night during covered	a.	494.00	539.00
time period? B e	ed Ut	ilization Rate:	92.00%
on Wednesday of the last week in	b.	489	539.00
October (October 31, 2012)?Be	ed Ut	ilization Rate:	91.00%
on Wednesday of the last week in	c.	513	539.00
January (January 30, 2013)? B	ed Ut	ilization Rate:	95.00%
on Wednesday of the last week in April	d.	490	539.00
(April 24, 2013)? B	ed Ut	ilization Rate:	91.00%
on Wednesday of the last week in July	e.	471	539.00
(July 31, 2013)? B	ed Ut	ilization Rate:	87.00%

Demographics

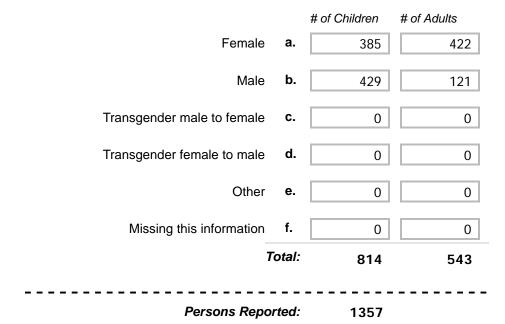
TH-FAM Question 3: Age*



Age of Adults: # of Pe	ersons
18 to 30 e.	198
31 to 50 f .	316
51 to 61 g .	27
62 or older h.	2
Total:	543
this information i.	3

Persons Reported: 1360

TH-FAM Question 4: Gender*



TH-FAM Question 5: Ethnicity

	Total:	1360
Missing this information	C.	3
Hispanic/Latino	b.	599
Non-Hispanic/Non-Latino	a.	758
		# of Persons

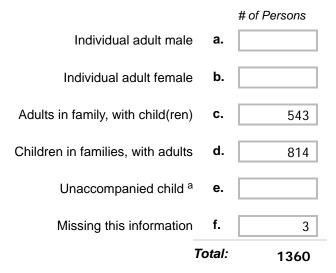
TH-FAM Question 6: Race

	Total:	1360
Missing this information	h.	6
Multiple races	g.	37
Native Hawaiian or Other Pacific Islander	f.	25
American Indian or Alaska Native	e.	42
Asian	d.	30
Black or African-American	C.	490
White, Hispanic/Latino	b.	476
White, Non-Hispanic/Non-Latino	a.	254
		# of Persons

TH-FAM Question 7: Persons by Household Size

	Total:	1360
Missing this information	f.	0
5 or more persons	e.	298
4 Persons	d.	281
3 Persons	c.	383
2 Persons	b.	398
1 Person	a.	
		Persons by Household Size

TH-FAM Question 8: Persons by Household Type



TH-FAM Question 9: Veteran Status (Adults only)

		# of Persons
A veteran	a.	38
Not a veteran	b.	503
Missing this information	C.	2
	Total:	543

TH-FAM Question 10: How Many Persons in Families are Disabled (Adults Only)?

	Total:	543
Missing this information	C.	2
Not disabled	b.	441
Yes, disabled	a.	100
		# of Persons

Prior Living Situation

TH-FAM Question 11: Living Arrangement the Night Before Program Entry for Adults in Families using Transitional Housing

		# of Persons
Emergency shelter	a.	159
Transitional housing	b.	96
Permanent supportive housing	c.	0
Psychiatric facility	d.	0
Substance abuse treatment center/detox	e.	9
Hospital (non-psychiatric)	f.	0
Jail, prison, or juvenile detention	g.	2
Rental by client (VASH subsidy)	h.	0
Rental by client (other subsidy)	i.	3
Rental by client (no subsidy)	j.	10
Owned by client (with subsidy)	k.	0
Owned by client (no subsidy)	I.	0
Staying with family	m.	86
Staying with friends	n.	63
Hotel or motel (no voucher)	0.	25
Foster care home	p.	0
Place not meant for habitation	q.	79
Safe Haven	r.	0
Other living arrangement	s.	1
Missing this information	t.	10
T	otal:	543

TH-FAM Question 12: How long did adults in families stay in their living arrangements the night before program entry?

		# of Persons
One week or less	а.	43
More than one week, but less than a month		140
One to three months	C.	181
More than three months, but less than a year		119
One year or longer	е.	45
Missing this information	f.	15
	Total:	543

Length of Stay

TH-FAM Question 13: Number of Nights in Transitional Housing for Adults in Families

		# of FEMALES	# of MALES	# of MISSING GENDER
1 to 7 nights	a.	13	3	0
8 to 30 nights	b.	33	9	0
31 to 60 nights	c.	59	13	0
61 to 90 nights	d.	58	22	0
91 to 120 nights	e.	62	17	0
121 to 150 nights	f.	59	17	0
151 to 180 nights	g.	26	11	0
181 to 210 nights	h.	25	9	0
211 to 240 nights	i.	14	6	0
241 to 270 nights	j.	18	2	0
271 to 300 nights	k.	12	5	0
301 to 330 nights	l.	9	3	0
331 to 360 nights	m.	8	0	0
361 to 365 nights	n.	26	4	0
Missing this Information	0.	0	0	0
T	otal:	422	121	0

TH-FAM Question 14: Number of Nights in Transitional Housing for Children in Families

		# of FEMALES	# of MALES	# of MISSING GENDER
1 to 7 nights	a.	12	12	0
8 to 30 nights	b.	28	36	0
31 to 60 nights	c.	55	65	0
61 to 90 nights	d.	44	68	0
91 to 120 nights	e.	61	60	0
121 to 150 nights	f.	52	69	0
151 to 180 nights	g.	36	30	0
181 to 210 nights	h.	19	24	0
211 to 240 nights	i.	16	10	0
241 to 270 nights	j.	15	12	0
271 to 300 nights	k.	7	11	0
301 to 330 nights	l.	7	9	0
331 to 360 nights	m.	5	4	0
361 to 365 nights	n.	28	19	0
Missing this Information	0.	0	0	0
7	otal:	385	429	0

Household Counts

TH-FAM Question 15: How Many Family Households Stayed in Transitional Housing

		# of Households
at any time during the covered time	a.	438
period?		
on Wednesday of the last week in	b.	167
October (October 31, 2012)?		
on Wednesday of the last week in	c.	163
January (January 30, 2013)?		
on Wednesday of the last week in April	d.	162
(April 24, 2013)?		
on Wednesday of the last week in July	e.	156

(July 31, 2013)?

Survey Response Set: TH-IND: Transitional Housing for Individuals

Total Counts

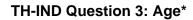
TH-IND Question 1: Total Number of Individuals Who Used Transitional Housing During Covered Time Period

		# of Persons / Beds	
Unduplicated number of Individuals ^a that	a.	4499	
used Transitional Housing participating in HMIS			
Number of transitional housing beds for Individuals included in HMIS (i.e., bed capacity for participating providers)	b.	1499.96	HMIS Bed Coverage Rate: 98.00%
Number of transitional housing beds for Individuals at providers not participating in HMIS (i.e., bed capacity for non-participating providers)	C.	29.00	
Number of Individuals who used more than one HMIS participating transitional housing provider as an individual	d.	744	

TH-IND Question 2: How many Individuals were using Transitional Housing \dots

		# of Persons	# of HMIS participating beds
on average per night during covered	a.	1354.00	1499.96
time period? B	ed U	tilization Rate:	90.00%
on Wednesday of the last week in	b.	1272	1399.00
October (October 31, 2012)?B	ed U	tilization Rate:	91.00%
on Wednesday of the last week in	C.	1267	1533.00
January (January 30, 2013)? B	ed U	tilization Rate:	83.00%
on Wednesday of the last week in April	d.	1439	1549.00
(April 24, 2013)? B	ed U	tilization Rate:	93.00%
on Wednesday of the last week in July	e.	1407	1549.00
(July 31, 2013)? B	ed U	tilization Rate:	91.00%

Demographics



Age of Children:		# of Persons
Under 1	a.	0
1 to 5	b.	0
6 to 12	C.	0
13 to 17	d.	50
Total:		50
Age of Adults:		# of Persons
18 to 30	e.	672
31 to 50	f.	2087
51 to 61	g.	1460
62 or older	h.	228
7	Total:	4447
Missing this information	i.	2
Persons Repo	4499	

TH-IND Question 4: Gender*

		# of Children	# of Adults
Female	a.	26	1109
Male	b.	24	3325
Transgender male to female	c.	0	11
Transgender female to male	d.	0	1
Other	r e.	0	0
Missing this information	f.	0	3
	Total:	50	4449
5			

Persons Reported: 4499

TH-IND Question 5: Ethnicity

of Persons Non-Hispanic/Non-Latino a. 3642 Hispanic/Latino b. 852 5 Missing this information c. Total:

4499

TH-IND Question 6: Race

	Total:	4499
Missing this information	h.	22
Multiple races	g.	58
Native Hawaiian or Other Pacific Islander	f.	53
American Indian or Alaska Native	e.	70
Asian	d.	64
Black or African-American	c.	1192
White, Hispanic/Latino	b.	788
White, Non-Hispanic/Non-Latino	a.	2252
		# of Persons

TH-IND Question 7: Persons by Household Size

		Persons by Household Size
1 Person	a.	4499
2 Persons	b.	0
3 Persons	С.	0
4 Persons	d.	0
5 or more persons	е.	0
Missing this information	f.	0
	Total:	4499

TH-IND Question 8: Persons by Household Type


		# of Persons
Persons in adult-only households: *Options: A + B + E		4446
Persons in children-only households: *Options: F + G		50
Persons in one-person households: *Options: A + B + G		4496
Persons in multiple-person households: *Options: E + F		0
Individual adult male	 а.	3326
Individual adult female	b.	1120
Adult in family, with child(ren)	c.	
Children in families, with adults	d.	
Households with only adults	e.	0
Households with only children	f.	0
Unaccompanied child ^a	g.	50
Missing this information	h.	3

Total:

39 of 81 5/10/17, 3:41 PM

4499

TH-IND Question 9: Veteran Status (Adults only)



TH-IND Question 10: How Many Individuals are Disabled (Adults Only)?

	Total:	4449
Missing this information	c.	50
Not disabled	b.	1706
Yes, disabled	a.	2693
		# of Persons

Prior Living Situation

TH-IND Question 11: Living Arrangement the Night Before Program Entry for Individuals using Transitional Housing

		# of Persons
Emergency shelter	a.	357
Transitional housing	b.	400
Permanent supportive housing	c.	30
Psychiatric facility	d.	28
Substance abuse treatment center/detox	e.	227
Hospital (non-psychiatric)	f.	123
Jail, prison, or juvenile detention	g.	74
Rental by client (VASH subsidy)	h.	0
Rental by client (other subsidy)	i.	5
Rental by client (no subsidy)	j.	40
Owned by client (with subsidy)	k.	0
Owned by client (no subsidy)	l.	0
Staying with family	m.	159
Staying with friends	n.	178
Hotel or motel (no voucher)	О.	46
Foster care home	p.	2
Place not meant for habitation	q.	2752
Safe Haven	r.	3
Other living arrangement	s.	38
Missing this information	t.	37
ī	otal:	4499

TH-IND Question 12: How long did individual stay in their living arrangements the night before program entry?

		# of Persons
One week or less	a.	542
More than one week, but less than a month		1034
One to three months	C.	715
More than three months, but less than a year		730
One year or longer	е.	738
Missing this information	f.	740
	Total:	4499

Length of Stay

TH-IND Question 13: Number of Nights in Transitional Housing for Adults

		# of FEMALES	# of MALES	# of MISSING GENDER
1 to 7 nights	a.	126	368	0
8 to 30 nights	b.	237	755	1
31 to 60 nights	c.	155	426	1
61 to 90 nights	d.	122	336	0
91 to 120 nights	e.	95	274	0
121 to 150 nights	f.	82	229	1
151 to 180 nights	g.	40	154	0
181 to 210 nights	h.	45	168	0
211 to 240 nights	i.	44	119	0
241 to 270 nights	j.	34	95	0
271 to 300 nights	k.	21	86	0
301 to 330 nights	I.	34	75	0
331 to 360 nights	m.	21	55	0
361 to 365 nights	n.	64	186	0
Missing this Information	Ο.	0	0	0
	Total:	1120	3326	3

TH-IND Question 14: Number of Nights in Transitional Housing for Children (i.e., unaccompanied youth)

		# of FEMALES	# of MALES	# of MISSING GENDER
1 to 7 nights	a.	1	2	0
8 to 30 nights	b.	2	1	0
31 to 60 nights	c.	4	7	0
61 to 90 nights	d.	5	2	0
91 to 120 nights	e.	0	1	0
121 to 150 nights	f.	0	1	0
151 to 180 nights	g.	3	1	0
181 to 210 nights	h.	0	0	0
211 to 240 nights	i.	2	1	0
241 to 270 nights	j.	2	2	0
271 to 300 nights	k.	0	0	0
301 to 330 nights	I.	2	1	0
331 to 360 nights	m.	0	0	0
361 to 365 nights	n.	5	5	0
Missing this Information	ο.	0	0	0
T	otal:	26	24	0

Survey Response Set: PSH-FAM: Permanent Supportive Housing for Families

Total Counts

PSH-FAM Question 1: Total Number of Persons in Families Who Used Permanent Supportive Housing (PSH) During Covered Time Period

Unduplicated number of Persons in Families ^a that used a PSH program participating in HMIS	a.	# of Persons / Beds 350	
Number of PSH beds for Persons in Families included in HMIS (i.e., bed capacity for participating providers)	b.	295.02	HMIS Bed Coverage Rate: 91.00%
Number of PSH beds for Persons in Families at providers not participating in HMIS (i.e., bed capacity for non-participating providers)	c.	30.23	
Number of Persons in Families who used more than one HMIS participating PSH program as part of a family	d.	1	

PSH-FAM Question 2: How many Persons in Families were using Permanent Supportive Housing


		# of Persons	# of HMIS participating beds
on average per night during covered	a.	288.00	295.02
time period? B	ed Ut	tilization Rate:	98.00%
on Wednesday of the last week in	b.	285	292.00
October (October 31, 2012)?B	ed Ut	tilization Rate:	98.00%
on Wednesday of the last week in	c.	287	296.00
January (January 30, 2013)? B	ed Ut	tilization Rate:	97.00%
on Wednesday of the last week in April	d.	298	296.00
(April 24, 2013)? B	ed Ut	tilization Rate:	101.00%
on Wednesday of the last week in July	e.	285	296.00
(July 31, 2013)? B	ed Ut	tilization Rate:	96.00%

PSH-FAM Question 3: How many Persons in Families used Permanent Supportive Housing at some time during covered period and...

		# of Persons
were also served as an individual in emergency shelter during covered to peri	ime	0
were also served as a person family in an emergency shelter du covered time peri	ring	2
were also served as an individual transitional housing during covered to period	time	0
were also served as a person family in transitional housing du covered time peri	ring	0
were also served as an individual permanent supportive housing du	ring	0

Demographics


PSH-FAM Question 4: Age*



Age of Adults:		# of Persons
18 to 30	e.	67
31 to 50	t.	80
51 to 61	g.	23
62 or older	h.	2
	Total:	172
Missing this information	i.	0

Persons Reported: 350

PSH-FAM Question 5: Gender*



PSH-FAM Question 6: Ethnicity

of Persons

Non-Hispanic/Non-Latino

Hispanic/Latino

b. 163

Missing this information

C. 0


Total: 350

PSH-FAM Question 7: Race

		# of Persons
White, Non-Hispanic/Non-Latino	a.	53
White, Hispanic/Latino	b.	140
Black or African-American	C.	118
Asian	d.	7
American Indian or Alaska Native	е.	2
Native Hawaiian or Other Pacific Islander	f.	0
Multiple races	g.	30
Missing this information	h.	0
	Total:	350

50 of 81


PSH-FAM Question 8: Persons by Household Size




PSH-FAM Question 9: Persons by Household Type

	Total:	350
Missing this information	f.	0
Unaccompanied child ^a	е.	
Children in families, with adults	d.	178
Adults in family, with child(ren)	c.	172
Individual adult female	b.	
Individual adult male	a.	
		# of Persons

PSH-FAM Question 10: Veteran Status (Adults only)



PSH-FAM Question 11: How Many Persons in Families are Disabled (Adults Only)?



PSH-FAM Question 12: How Many Persons in Families had the Following Disability Types (Adults Only)

		# of Persons
Physical disability	a.	18
Developmental disability	b.	17
HIV/AIDS	C.	54
Mental health ^a	d.	12
Substance abuse ^a	e.	1
Both mental health and substance abuse ^b		6
Missing this information ^c	g.	1
	Total:	109

Prior Living Situation

PSH-FAM Question 13: How Many Persons in Families *Entered* Permanent Supportive Housing During the AHAR Reporting Period

Unduplicated count of persons who		69
entered		

PSH-FAM Question 14: Living Arrangement the Night Before Program Entry for adults in families in permanent supportive housing

		# of Persons
Emergency shelter	a.	17
Transitional housing	b.	21
Permanent supportive housing	C.	1
Psychiatric facility	d.	0
Substance abuse treatment center/detox	e.	4
Hospital (non-psychiatric)	f.	0
Jail, prison, or juvenile detention	g.	0
Rental by client (VASH subsidy)	h.	0
Rental by client (other subsidy)	i.	4
Rental by client (no subsidy)	j.	39
Owned by client (with subsidy)	k.	0
Owned by client (no subsidy)	I.	0
Staying with family	m.	29
Staying with friends	n.	8
Hotel or motel (no voucher)	О.	4
Foster care home	p.	1
Place not meant for habitation	q.	5
Safe Haven	r.	0
Other living arrangement	s.	4
Missing this information	t.	35
	Total:	172

PSH-FAM Question 15: How long did adults in families stay in their living arrangements the night before program entry?

One week or less	_	
One week or less	a.	5
More than one week, but less than a	b.	17
month		
One to three months	c.	31
More than three months, but less than a	d.	40
year		
One year or longer	e.	41
Missing this information	f.	38
7	Total:	172

PSH-FAM Question 16: How Many Persons in Families *Exited* Permanent Supportive Housing During the AHAR Reporting Period

Unduplicated count of persons who exited 61

PSH-FAM Question 17: What was the Destination of Persons in Families in Permanent Supportive Housing Who Exited the Program During the AHAR Period?

Emergency shelter	a.	7
Transitional housing	b.	0
Permanent supportive housing	c.	0
Psychiatric facility	d.	0
Substance abuse treatment or detox	e.	2
Hospital (non-psychiatric)	f.	0
Jail, prison or juvenile detention	g.	0
Rental by client (VASH subsidy)	h.	0
Rental by client (other subsidy)	i.	4
Rental by client (no subsidy)	j.	27
Owned by client (with subsidy)	k.	0
Owned by client (no subsidy)	I.	0
Staying with family, temporary tenure	m.	1
Staying with family, permanent tenure	n.	6
Staying with friends, temporary tenure	О.	1
Staying with friends, permanent tenure	p.	2
Hotel or motel (no voucher)	q.	0
Foster care home	r.	0
Place not meant for habitation	s.	0
Safe Haven	t.	0
Deceased	u.	1
Other living arrangement	V.	0
Missing this information	w.	10
7	otal:	61

Length of Stay

PSH-FAM Question 18: Number of Nights in Permanent Supportive Housing for Adults in Families During the AHAR Reporting Period

		# of FEMALES	# of MALES	# of MISSING GENDER
1 to 7 nights	a.	2	0	0
8 to 30 nights	b.	3	1	0
31 to 60 nights	c.	1	0	0
61 to 90 nights	d.	4	0	0
91 to 120 nights	e.	4	0	0
121 to 150 nights	f.	4	0	0
151 to 180 nights	g.	4	0	0
181 to 210 nights	h.	5	4	0
211 to 240 nights	i.	7	2	0
241 to 270 nights	j.	3	1	0
271 to 300 nights	k.	0	1	0
301 to 330 nights	I.	1	1	0
331 to 360 nights	m.	3	4	0
361 to 365 nights	n.	75	42	0
Missing this Information	О.	0	0	0
Τ	otal:	116	56	0

PSH-FAM Question 19: Number of Nights in Permanent Supportive Housing for Children in Families During the AHAR Reporting Period

		# of FEMALES	# of MALES	# of MISSING GENDER
1 to 7 nights	a.	1	1	0
8 to 30 nights	b.	2	5	0
31 to 60 nights	c.	2	0	0
61 to 90 nights	d.	3	4	0
91 to 120 nights	e.	3	4	0
121 to 150 nights	f.	2	3	0
151 to 180 nights	g.	0	2	0
181 to 210 nights	h.	6	6	0
211 to 240 nights	i.	4	3	0
241 to 270 nights	j.	2	1	0
271 to 300 nights	k.	1	0	0
301 to 330 nights	I.	0	1	0
331 to 360 nights	m.	1	1	0
361 to 365 nights	n.	59	61	0
Missing this Information	О.	0	0	0
T	otal:	86	92	0

PSH-FAM Question 20: Total Length of Stay for Adults in Permanent Supportive Housing for the *Most Recent Consecutive Stay* During the AHAR Reporting Period

		# of FEMALES	# of MALES	# of MISSING GENDER
0 to 6 months (or 1 to 180 nights)	a.	16	0	0
7 to 12 months (or 181 to 365 nights)	b.	12	9	0
13 to 18 months (or 366 to 545 nights)	c.	16	6	0
19 to 24 months (or 546 to 730 nights)	d.	21	15	0
2 to 5 years (or 731 to 1,825 nights)	e.	33	15	0
More than 5 years (1,826 nights or greater)		18	11	0
Missing this information	g.	0	0	0
	Total:	116	56	0

PSH-FAM Question 21: Total Length of Stay for Children in Permanent Supportive Housing for the *Most Recent Consecutive Stay* During the AHAR Reporting Period

		# of FEMALES	# of MALES	# of MISSING GENDER
0 to 6 months (or 1 to 180 nights)	a.	13	13	0
7 to 12 months (or 181 to 365 nights)	b.	10	10	0
13 to 18 months (or 366 to 545 nights)	C.	11	12	0
19 to 24 months (or 546 to 730 nights)	d.	21	18	0
2 to 5 years (or 731 to 1,825 nights)	e.	22	29	0
More than 5 years (1,826 nights or greater)	f.	9	10	0
Missing this information	g.	0	0	0
	Total:	86	92	0

Household Counts

PSH-FAM Question 22: How Many Family Households Stayed in Permanent Supportive Housing

		# of Households
at any time during the covered time	a.	112
period?		
on Wednesday of the last week in	b.	88
October (October 31, 2012)?		
on Wednesday of the last week in	c.	88
January (January 30, 2013)?		
on Wednesday of the last week in April	d.	91
(April 24, 2013)?		
on Wednesday of the last week in July	e.	87
(July 31, 2013)?		

Survey Response Set: PSH-IND: Permanent Supportive Housing for Individuals

Total Counts

PSH-IND Question 1: Total Number of Individuals Who Used Permanent Supportive Housing (PSH) During Covered Time Period

of Persons /

Beds Unduplicated number of Individualsa that 1226 used a PSH program participating in **HMIS** Number of PSH beds for Individuals b. 1120.70 **HMIS Bed Coverage Rate: 79.00%** included in HMIS (i.e., bed capacity for participating providers) Number of PSH beds for Individuals at C. 291.20 providers not participating in HMIS (i.e., bed capacity for non-participating providers) d. Number of Individuals who used more 10 than one HMIS participating permanent supportive housing as an individuals

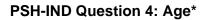
PSH-IND Question 2: How many Individuals were using Permanent Supportive Housing ...

		# of Persons	# of HMIS participating beds
on average per night during covered	a.	1002.00	1120.70
time period? B	ed Ut	ilization Rate:	89.00%
on Wednesday of the last week in	b.	915	1019.00
October (October 31, 2012)?B	ed Ut	ilization Rate:	90.00%
on Wednesday of the last week in	c.	970	1127.00
January (January 30, 2013)? B	ed Ut	ilization Rate:	86.00%
on Wednesday of the last week in April	d.	1040	1167.00
(April 24, 2013)? B	ed Ut	ilization Rate:	89.00%
on Wednesday of the last week in July	e.	1057	1167.00
(July 31, 2013)? B	ed Ut	ilization Rate:	91.00%

PSH-IND Question 3: How many Individuals used Permanent Supportive Housing at some time during covered period and...

			# of Persons
were also served as an in	dividual in an	a.	77
emergency shelter during	covered time		
	period?		
were also served as	a person in a	b.	1
family in an emergency	shelter during		
covered	I time period?		
were also served as a	n individual in	c.	76
		٥.	70
transitional housing during			
	period?		
were also served as	a person in a	d.	0
family in transitional h	ousing during		
covered	I time period?		
were also served as	a person in a	e.	0
family in permanent suppo	ortive housing		
during covered	I time period?		

Demographics



Age of Children:		# of Persons
Under 1	a.	0
1 to 5	b.	0
6 to 12	C.	0
13 to 17	d.	0
7	otal:	0
Age of Adults:		# of Persons
18 to 30	e.	92
31 to 50	f.	403
51 to 61	g.	557
62 or older	h.	173
7	otal:	1225
Missing this information	i.	1
Persons Repo	 rted:	1226

PSH-IND Question 5: Gender*

		# of Children	# of Adults
Female	a.	0	373
Male	b.	0	841
Transgender male to female	C.	0	8
Transgender female to male	d.	0	1
Other	e.	0	1
Missing this information	f.	0	2
	Total:	0	1226

Persons Reported: 1226

PSH-IND Question 6: Ethnicity

of Persons Non-Hispanic/Non-Latino 1074 a. Hispanic/Latino b. 151 Missing this information c. 1 Total:

1226

5/10/17, 3:41 PM 65 of 81

PSH-IND Question 7: Race

		# of Persons
White, Non-Hispanic/Non-Latino	a.	651
White, Hispanic/Latino	b.	130
Black or African-American	C.	359
Asian	d.	21
American Indian or Alaska Native	e.	22
Native Hawaiian or Other Pacific Islander	f.	11
Multiple races	g.	23
Missing this information	h.	9
	Total:	1226


PSH-IND Question 8: Persons by Household Size

;	Total:	1226
Missing this information	f.	0
5 or more persons	e.	0
4 Persons	d.	0
3 Persons	c.	9
2 Persons	b.	76
1 Person	a.	1141
		Persons by Household Size


PSH-IND Question 9: Persons by Household Type

		# of Persons
Persons in adult-only households: *Options: A + B + E		1224
Persons in children-only households: *Options: F + G		0
Persons in one-person households: *Options: A + B + G		1138
Persons in multiple-person households: *Options: E + F		86
Individual adult male	. a.	797
Individual adult female	b.	341
Adult in family, with child(ren)	c.	
Children in families, with adults	d.	
Households with only adults	е.	86
Households with only children	f.	0
Unaccompanied child ^a	g.	0
Missing this information	h.	1
	Total:	1225

PSH-IND Question 10: Veteran Status (Adults only)



PSH-IND Question 11: How Many Individuals are Disabled (Adults Only)?



PSH-IND Question 12: How Many Individuals had the Following Disability Types (Adults Only)

		# of Persons
Physical disability	, a.	316
Developmental disability	, b.	137
HIV/AIDS	С.	270
Mental health	d.	391
Substance abuse	е.	23
Both mental health and substance abuse ^t		224
Missing this information ^o	g.	6
	Total:	1367

Prior Living Situation

PSH-IND Question 13: How Many Individuals *Entered* Permanent Supportive Housing During the AHAR Reporting Period

Unduplicated count of persons who a. 340 entered

PSH-IND Question 14: Living Arrangement the Night Before Program Entry for individuals in permanent supportive housing

		# of Persons
Emergency shelter	a.	163
Transitional housing	b.	117
Permanent supportive housing	C.	20
Psychiatric facility	d.	12
Substance abuse treatment center/detox	e.	18
Hospital (non-psychiatric)	f.	5
Jail, prison, or juvenile detention	g.	3
Rental by client (VASH subsidy)	h.	2
Rental by client (other subsidy)	i.	17
Rental by client (no subsidy)	j.	120
Owned by client (with subsidy)	k.	0
Owned by client (no subsidy)	l.	4
Staying with family	m.	19
Staying with friends	n.	20
Hotel or motel (no voucher)	ο.	12
Foster care home	p.	0
Place not meant for habitation	q.	351
Safe Haven	r.	12
Other living arrangement	s.	15
Missing this information	t.	316
;	Total:	1226

PSH-IND Question 15: How long did individuals stay in their living arrangements the night before program entry?

		# of Persons
One week or less	a.	31
More than one week, but less than a month		82
One to three months	C.	153
More than three months, but less than a year		227
One year or longer	e.	403
Missing this information	f.	330
	Total:	1226

PSH-IND Question 16: How Many Individuals *Exited* Permanent Supportive Housing During the AHAR Reporting Period

Unduplicated count of persons who a. 157 exited

PSH-IND Question 17: What was the Destination of Individuals in Permanent Supportive Housing Who Exited the Program During the AHAR Period?

Emergency shelter	· a.	1
Transitional housing	b.	0
Permanent supportive housing	c.	6
Psychiatric facility	d.	7
Substance abuse treatment or detox	е.	2
Hospital (non-psychiatric)	f.	2
Jail, prison or juvenile detention	g.	7
Rental by client (VASH subsidy)	h.	2
Rental by client (other subsidy)	i.	8
Rental by client (no subsidy)	j.	39
Owned by client (with subsidy)	k.	1
Owned by client (no subsidy)	l.	1
Staying with family, temporary tenure	m.	2
Staying with family, permanent tenure	n.	10
Staying with friends, temporary tenure	О.	2
Staying with friends, permanent tenure	р.	2
Hotel or motel (no voucher)	q.	1
Foster care home	r.	0
Place not meant for habitation	s.	8
Safe Haven	t.	1
Deceased	u.	21
Other living arrangement	v.	5
Missing this information	w.	29
	Total:	157

Length of Stay

PSH-IND Question 18: Number of Nights in Permanent Supportive Housing for Adults During the AHAR Reporting Period

		# of FEMALES # of MALES		# of MISSING GENDER
1 to 7 nights	a.	2	13	0
8 to 30 nights	b.	7	18	0
31 to 60 nights	c.	9	30	0
61 to 90 nights	d.	10	17	0
91 to 120 nights	e.	8	13	0
121 to 150 nights	f.	12	19	0
151 to 180 nights	g.	17	31	0
181 to 210 nights	h.	11	40	0
211 to 240 nights	i.	18	32	0
241 to 270 nights	j.	33	21	0
271 to 300 nights	k.	7	9	0
301 to 330 nights	I.	11	14	0
331 to 360 nights	m.	11	20	0
361 to 365 nights	n.	225	565	2
Missing this Information	о.	0	0	0
Total:		381	842	2

PSH-IND Question 19: Number of Nights in Permanent Supportive Housing for Children (i.e., unaccompanied youth) During the AHAR Reporting Period

		# of FEMALES	# of MALES	# of MISSING GENDER
1 to 7 nights	a.	0	0	0
8 to 30 nights	b.	0	0	0
31 to 60 nights	c.	0	0	0
61 to 90 nights	d.	0	0	0
91 to 120 nights	e.	0	0	0
121 to 150 nights	f.	0	0	0
151 to 180 nights	g.	0	0	0
181 to 210 nights	h.	0	0	0
211 to 240 nights	i.	0	0	0
241 to 270 nights	j.	0	0	0
271 to 300 nights	k.	0	0	0
301 to 330 nights	ı.	0	0	0
331 to 360 nights	m.	0	0	0
361 to 365 nights	n.	0	0	0
Missing this Information	ο.	0	0	0
Total:		0	0	0

PSH-IND Question 20: Total Length of Stay for Adults in Permanent Supportive Housing for the *Most Recent Consecutive Stay* During the AHAR Reporting Period

		# of FEMALES	# of MALES	# of MISSING GENDER
0 to 6 months (or 1 to 180 nights)	a.	48	103	0
7 to 12 months (or 181 to 365 nights)	b.	84	132	0
13 to 18 months (or 366 to 545 nights)	C.	39	159	0
19 to 24 months (or 546 to 730 nights)	d.	62	207	1
2 to 5 years (or 731 to 1,825 nights)	e.	83	126	1
More than 5 years (1,826 nights or greater)		65	115	0
Missing this information	g.	0	0	0
	Total:	381	842	2

PSH-IND Question 21: Total Length of Stay for Children in Permanent Supportive Housing for the *Most Recent Consecutive Stay* During the AHAR Reporting Period

		# of FEMALES	# of MALES	# of MISSING GENDER
0 to 6 months (or 1 to 180 nights)	a.	0	0	0
7 to 12 months (or 181 to 365 nights)	b.	0	0	0
13 to 18 months (or 366 to 545 nights)	C.	0	0	0
19 to 24 months (or 546 to 730 nights)	d.	0	0	0
2 to 5 years (or 731 to 1,825 nights)	e.	0	0	0
More than 5 years (1,826 nights or greater)	f.	0	0	0
Missing this information	g.	0	0	0
	Total:	0	0	0

Survey Response Set: Summary: Summary of the reporting categories

Summary

THIND

ESIND THFAM

ESFAM

Summary Question 1: Number of persons in your HMIS who appeared in...*

of Persons

		# 01 7 6130113	LOIA		10	111174	
All four program-household types:	a.	0	ESFAM	ESIND			THIND
 Individual in emergency shelter (ESIND), Family member in emergency shelter (ESFAM), Individual in transitional housing (THIND), and Family member in transitional housing (THFAM). 			0		0	0	0
these 3 program-household types only: ESIND, ESFAM, and THIND	b.	2	ESFAM 2	ESIND	T 2	HFAM 0	THIND 2
these 3 program-household types only: ESIND, ESFAM, and THFAM	C.	9	ESFAM 9	ESIND	7 9	HFAM 9	THIND 0
these 3 program-household types only: ESIND, THIND, and THFAM	d.	5	ESFAM 0	ESIND	T 5	HFAM 5	THIND 5
these 3 program-household types only: ESFAM, THIND, and THFAM	e.	2	ESFAM 2	ESIND	T 0	HFAM 2	THIND 2
these 2 program-household types only: ESIND and ESFAM	f.	5	ESFAM 5	ESIND	T 5	HFAM 0	THIND 0
these 2 program-household types only: ESIND and THIND	g.	1136	ESFAM 0	ESIND 113		HFAM 0	THIND 1136
these 2 program-household types only: ESIND and THFAM	h.	9	ESFAM 0	ESIND	7 9	HFAM 9	THIND 0
these 2 program-household types only: ESFAM and THIND	i.	3	ESFAM 3	ESIND	T 0	HFAM 0	THIND 3
these 2 program-household types only: ESFAM and THFAM	j.	286	ESFAM 286	ESIND	T 0	HFAM 286	THIND 0
these 2 program-household types only: THIND and THFAM	k.	37	ESFAM 0	ESIND	T 0	HFAM 37	THIND 37

one program-household type only: ESIND	I.	1992	ESFAM 0	ESIND 199	THFAM 2 0	THIND 0
one program-household type only: ESFAM	m	814	ESFAM 814	ESIND	THFAM 0 C	THIND 0
one program-household type only: THIND	n.	3314	ESFAM 0	ESIND	THFAM 0 C	THIND 3314
one program-household type only: THFAM	o	1012	ESFAM 0	ESIND	THFAM 0 1012	THIND 0
$\overline{ au}$	otal:					

ESFAM ESIND THFAM THIND

Reporting Category Totals: 1121 3158 1360 4499

Summary Question 2: Number of emergency shelter year round family units in your current inventory for the AHAR community at the start of the covered time period (Information for 2a has been pre-populated from your Housing Inventory Count (HIC). Please edit if you updated your emergency shelter units.)

of Units
Year Round Family Units **a.** 1.00

Summary Question 3: Number of transitional housing family units in your current inventory for the AHAR community at the start of the covered time period (Information for 3a has been pre-populated from your Housing Inventory Count (HIC). Please edit if you updated your transitional housing units.)

of Units
Year Round Family Units **a.** 179.00

Summary Question 4: Number of permanent supportive housing family units in your current inventory for the AHAR community at the start of the covered time period (Information for 4a has been pre-populated from your Housing Inventory Count (HIC). Please edit if you updated your permanent supportive housing units.)

of Units

Year Round Family Units

a. 94.00