Survey Response Set: ES-FAM: Emergency Shelters for Families

Total Counts

ES-FAM Question 1: Total Number of Persons in Families Who Used Emergency Shelters During Covered Time Period

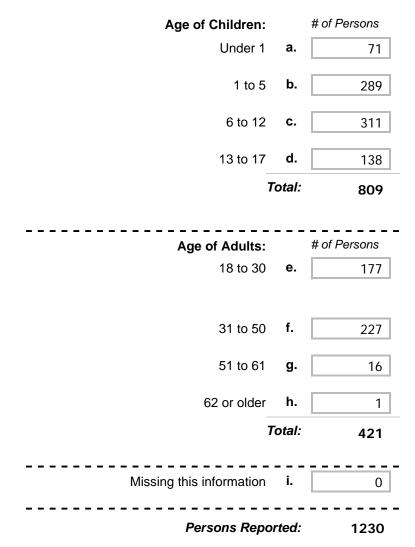
		Beds	
Unduplicated number of Persons in	a.	1230	
Families ^a that used Emergency Shelters			
participating in HMIS			
Number of emergency, year-round	b.	52.00	HMIS Bed Coverage Rate: 100%
equivalent shelter beds ^b for Persons in			
Families included in HMIS (i.e., bed			
capacity for participating providers)			
Number of emergency, year-round	c.	0.00	
equivalent shelter beds ^b for Persons in			
Families at providers not participating in			
HMIS (i.e., bed capacity for			
non-participating providers)			
Number of Persons in Families who used	d.	32	
more than one HMIS participating			
emergency shelter as part of a family			

ES-FAM Question 2: How many Persons in Families were using Emergency Shelters ...

		# of Persons	# of HMIS participating beds
on average per night during covered	a.	74.00	52.00
time period? B	ed Ut	ilization Rate:	142.00%
on Wednesday of the last week in	b.	91	84.00
October (October 30, 2013)?B	ed Ut	ilization Rate:	108.00%
on Wednesday of the last week in	C.	83	59.00
January (January 29, 2014)? B	ed Ut	ilization Rate:	141.00%
on Wednesday of the last week in April	d.	76	46.00
(April 30, 2014)? B	ed Ut	ilization Rate:	165.00%
on Wednesday of the last week in July	e.	58	41.00
(July 30, 2014)? B	ed Ut	ilization Rate:	141.00%

Demographics





ES-FAM Question 4: Gender*

		# of Children	# of Adults
Female	a.	427	402
Male	b.	382	19
Transgender male to female	C.	0	0
Transgender female to male	d.	0	0
Other	e.	0	0
Missing this information	f.	0	0
	Total:	809	421
Persons Rep	 orted:	1230	

ES-FAM Question 5: Ethnicity

of Persons

Non-Hispanic/Non-Latino **a.** 558

Hispanic/Latino **b.** 672

Missing this information **c.** 0

Total: 1230

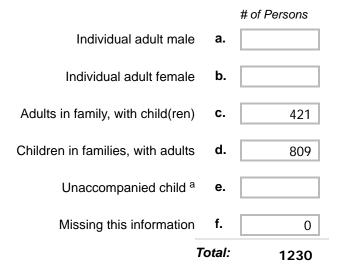
ES-FAM Question 6: Race

		# of Persons
White, Non-Hispanic/Non-Latino	a.	111
White, Hispanic/Latino	b.	591
Black or African-American	C.	387
Asian	d.	11
American Indian or Alaska Native	е.	38
Native Hawaiian or Other Pacific Islander	f.	10
Multiple races	g.	81
Missing this information	h.	1
	Total:	1230

ES-FAM Question 7: Persons by Household Size

•	Total:	1230
Missing this information	f.	0
5 or more persons	e.	322
4 Persons	d.	213
3 Persons	c.	338
2 Persons	b.	357
1 Person	a.	
		Persons by Household Size

ES-FAM Question 8: Persons by Household Type



ES-FAM Question 9: Veteran Status (Adults only)

	Total:	421
Missing this information	C.	1
Not a veteran	b.	408
A veteran	a.	12
		# of Persons

ES-FAM Question 10: How Many Persons in Families are Disabled (Adults Only)?

		# of Persons
Yes, disabled	a.	109
Not disabled	b.	312
Missing this information	C.	0
	Total:	421

Prior Living Situation

ES-FAM Question 11: Living Arrangement the Night Before Program Entry for adults in families in emergency shelters

		# of Persons
Emergency shelter	a.	51
Transitional housing	b.	19
Permanent supportive housing	c.	0
Psychiatric facility	d.	0
Substance abuse treatment center/detox	e.	3
Hospital (non-psychiatric)	f.	6
Jail, prison, or juvenile detention	g.	1
Rental by client (VASH subsidy)	h.	0
Rental by client (other subsidy)	i.	1
Rental by client (no subsidy)	j.	88
Owned by client (with subsidy)	k.	1
Owned by client (no subsidy)	l.	6
Staying with family	m.	90
Staying with friends	n.	69
Hotel or motel (no voucher)	ο.	38
Foster care home	p.	0
Place not meant for habitation	q.	33
Safe Haven	r.	4
Other living arrangement	s.	9
Missing this information	t.	2
7	otal:	421

ES-FAM Question 12: How long did adults in families stay in their living arrangements the night before program entry?

		# of Persons
One week or less	а.	41
More than one week, but less than a month		19
One to three months	C.	38
More than three months, but less than a year		29
One year or longer	e.	16
Missing this information	f.	278
	Total:	421

Length of Stay

ES-FAM Question 13: Number of Nights in Emergency Shelter for Adults in Families

		# of FEMALES	# of MALES	# of MISSING GENDER
1 to 7 nights	a.	163	2	0
8 to 30 nights	b.	138	12	0
31 to 60 nights	c.	81	5	0
61 to 90 nights	d.	12	0	0
91 to 120 nights	e.	1	0	0
121 to 150 nights	f.	2	0	0
151 to 180 nights	g.	1	0	0
181 to 210 nights	h.	1	0	0
211 to 240 nights	i.	3	0	0
241 to 270 nights	j.	0	0	0
271 to 300 nights	k.	0	0	0
301 to 330 nights	I.	0	0	0
331 to 360 nights	m.	0	0	0
361 to 365 nights	n.	0	0	0
Missing this Information	О.	0	0	0
	Total:	402	19	0

ES-FAM Question 14: Number of Nights in Emergency Shelter for Children in Families

		# of FEMALES	# of MALES	# of MISSING GENDER
1 to 7 nights	a.	159	147	0
8 to 30 nights	b.	137	144	0
31 to 60 nights	C.	107	75	0
61 to 90 nights	d.	13	9	0
91 to 120 nights	e.	1	1	0
121 to 150 nights	f.	4	1	0
151 to 180 nights	g.	4	0	0
181 to 210 nights	h.	0	1	0
211 to 240 nights	i.	2	3	0
241 to 270 nights	j.	0	1	0
271 to 300 nights	k.	0	0	0
301 to 330 nights	I.	0	0	0
331 to 360 nights	m.	0	0	0
361 to 365 nights	n.	0	0	0
Missing this Information	ο.	0	0	0
	Total:	427	382	0

Household Counts

ES-FAM Question 15: How Many Family Households Stayed in Emergency Shelters

		# of Households
at any time during the covered time	a.	398
period?		
on Wednesday of the last week in	b.	24
October (October 30, 2013)?		
on Wednesday of the last week in	c.	28
January (January 29, 2014)?		
on Wednesday of the last week in April	d.	23
(April 30, 2014)?		
on Wednesday of the last week in July	e.	21

(July 30, 2014)?

Survey Response Set: ES-IND: Emergency Shelters for Individuals

Total Counts

ES-IND Question 1: Total Number of Individuals Who Used Emergency Shelters During Covered Time Period

of Persons /

Beds Unduplicated number of Individuals^a that 3991 used Emergency Shelters participating in **HMIS** Number of emergency, year-round b. 387.00 **HMIS Bed Coverage Rate: 95.00%** equivalent shelter beds^b for Individuals included in HMIS (i.e., bed capacity for participating providers) Number of emergency, year-round C. 20.00 equivalent shelter beds^b for Individuals at providers not participating in HMIS (i.e., bed capacity for non-participating providers) d. Number of Individuals who used more 545 than one HMIS participating emergency shelter as an individual

ES-IND Question 2: How many Individuals were using Emergency Shelters ...

		# of Persons	# of HMIS participating beds
on average per night during covered	a.	410.00	387.00
time period? B	ed Ut	ilization Rate:	106.00%
on Wednesday of the last week in	b.	486	472.00
October (October 30, 2013)?B	ed Ut	ilization Rate:	103.00%
on Wednesday of the last week in	C.	544	500.00
January (January 29, 2014)? B	ed Ut	ilization Rate:	109.00%
on Wednesday of the last week in April	d.	509	498.00
(April 30, 2014)? B	ed Ut	ilization Rate:	102.00%
on Wednesday of the last week in July	e.	139	193.00
(July 30, 2014)? B	ed Ut	ilization Rate:	72.00%

Demographics

ES-IND Question 3: Age*

Age of Children: Under 1 1 to 5	a. b. c.	# of Persons 0 1
13 to 17		0
	Total:	1
Age of Adults:		# of Persons
18 to 30	e.	603
31 to 50	f.	1726
51 to 61	g.	1278
62 or older	h.	383
	Total:	3990
Missing this information	i. 	0
Persons Rep	orted:	3991

ES-IND Question 4: Gender*

		# of Children	# of Adults
Female	a.	1	1232
Male	b.	0	2750
Transgender male to female	c.	0	7
Transgender female to male	d.	0	1
Other	e.	0	0
Missing this information	f.	0	0
	Total:	1	3990
Persons Repo	 orted:	 3991	

ES-IND Question 5: Ethnicity

	Total:	3991
Missing this information	C.	0
Hispanic/Latino	b.	751
Non-Hispanic/Non-Latino	a.	3240
		# of Persons

ES-IND Question 6: Race

	Total:	3991
Missing this information	h.	12
Multiple races	g.	104
Native Hawaiian or Other Pacific Islander	f.	58
American Indian or Alaska Native	e.	69
Asian	d.	59
Black or African-American	C.	1071
White, Hispanic/Latino	b.	686
White, Non-Hispanic/Non-Latino	a.	1932
		# of Persons


ES-IND Question 7: Persons by Household Size

		Persons by Household Size
1 Person	a.	3956
2 Persons	b.	35
3 Persons	C.	0
4 Persons	d.	0
5 or more persons	e.	0
Missing this information	f.	0
	Total:	3991

ES-IND Question 8: Persons by Household Type

		# of Persons
Persons in adult-only households: *Options: A + B + E		3990
Persons in children-only households: *Options: F + G		1
Persons in one-person households: *Options: A + B + G		3956
Persons in multiple-person households: *Options: E + F		35
Individual adult male	а.	2737
Individual adult female	b.	1218
Adult in family, with child(ren)	c.	
Children in families, with adults	d.	
Households with only adults	e.	35
Households with only children	f.	0
Unaccompanied child ^a	g.	1
Missing this information	h.	0
	Total:	3991

ES-IND Question 9: Veteran Status (Adults only)



ES-IND Question 10: How Many Individuals are Disabled (Adults Only)?

		# of Persons
Yes, disabled	a.	1925
Not disabled	b.	1986
Missing this information	C.	79
	Total:	3990

Prior Living Situation

ES-IND Question 11: Living Arrangement the Night Before Program Entry for Individuals in Emergency Shelters

		# of Persons
Emergency shelter	a.	300
Transitional housing	b.	251
Permanent supportive housing	C.	35
Psychiatric facility	d.	34
Substance abuse treatment center/detox	e.	61
Hospital (non-psychiatric)	f.	62
Jail, prison, or juvenile detention	g.	89
Rental by client (VASH subsidy)	h.	3
Rental by client (other subsidy)	i.	3
Rental by client (no subsidy)	j.	212
Owned by client (with subsidy)	k.	1
Owned by client (no subsidy)	l.	11
Staying with family	m.	191
Staying with friends	n.	174
Hotel or motel (no voucher)	0.	87
Foster care home	p.	0
Place not meant for habitation	q.	2367
Safe Haven	r.	6
Other living arrangement	s.	52
Missing this information	t.	52
7	otal:	3991

ES-IND Question 12: How long did individuals stay in their living arrangements the night before program entry?

		# of Persons
One week or less	s a.	524
More than one week, but less than a month		718
One to three months	c.	605
More than three months, but less than a year		539
One year or longer	e.	953
Missing this information	f.	652
	Total:	3991

Length of Stay

ES-IND Question 13: Number of Nights in Emergency Shelter for Adults

		# of FEMALES	# of MALES	# of MISSING GENDER
1 to 7 nights	a.	490	588	0
8 to 30 nights	b.	394	977	0
31 to 60 nights	c.	213	625	0
61 to 90 nights	d.	68	216	0
91 to 120 nights	e.	23	105	0
121 to 150 nights	f.	15	81	0
151 to 180 nights	g.	16	43	0
181 to 210 nights	h.	10	40	0
211 to 240 nights	i.	1	22	0
241 to 270 nights	j.	4	22	0
271 to 300 nights	k.	2	30	0
301 to 330 nights	l.	1	2	0
331 to 360 nights	m.	2	0	0
361 to 365 nights	n.	0	0	0
Missing this Information	О.	0	0	0
	Total:	1239	2751	0

ES-IND Question 14: Number of Nights in Emergency Shelter for Children (i.e., unaccompanied youth)

		# of FEMALES	# of MALES	# of MISSING GENDER
1 to 7 nights	a.	0	0	0
8 to 30 nights	b.	1	0	0
31 to 60 nights	c.	0	0	0
61 to 90 nights	d.	0	0	0
91 to 120 nights	e.	0	0	0
121 to 150 nights	f.	0	0	0
151 to 180 nights	g.	0	0	0
181 to 210 nights	h.	0	0	0
211 to 240 nights	i.	0	0	0
241 to 270 nights	j.	0	0	0
271 to 300 nights	k.	0	0	0
301 to 330 nights	ı.	0	0	0
331 to 360 nights	m.	0	0	0
361 to 365 nights	n.	0	0	0
Missing this Information	о.	0	0	0
Te	otal:	1	0	0

Survey Response Set: TH-FAM: Transitional Housing for Families

Total Counts

TH-FAM Question 1: Total Number of Persons in Families Who Used Transitional Housing During Covered Time Period

of Persons /


		Beds	
Unduplicated number of Persons in	a.	1340	
Families ^a that used Transitional Housing			
participating in HMIS			
Number of transitional housing beds for	b.	554.00	HMIS Bed Coverage Rate: 96.00%
Persons in Families included in HMIS			
(i.e., bed capacity for participating			
providers)			
Number of transitional housing beds for	C.	22.00	
Persons in Families at providers not	U .	22.00	
participating in HMIS (i.e., bed capacity			
for non-participating providers)			
pa			
Number of Persons in Families who used	d.	154	
more than one HMIS participating			
transitional housing program in a family			

TH-FAM Question 2: How many Persons in Families were using Transitional Housing ...

		# of Persons	# of HMIS participating beds
on average per night during covered	a.	510.00	554.00
time period? B	ed Ut	ilization Rate:	92.00%
on Wednesday of the last week in	b.	483	554.00
October (October 30, 2013)?B	ed Ut	ilization Rate:	87.00%
on Wednesday of the last week in	c.	513	554.00
January (January 29, 2014)? B	ed Ut	ilization Rate:	93.00%
on Wednesday of the last week in April	d.	525	554.00
(April 30, 2014)? B	ed Ut	ilization Rate:	95.00%
on Wednesday of the last week in July	e.	518	554.00
(July 30, 2014)? B	ed Ut	ilization Rate:	94.00%

Demographics

TH-FAM Question 3: Age*



Age of Adults:		# of Persons
18 to 30	e.	200
31 to 50	f.	294
51 to 61	g.	32
62 or older	h.	3
	Total:	529
Missing this information	i.	0

Persons Reported: 1340

TH-FAM Question 4: Gender*

		# of Children	# of Adults
Female	a.	394	411
Male	b.	417	118
Transgender male to female	c.	0	0
Transgender female to male	d.	0	0
Other	e.	0	0
Missing this information	f.	0	0
	Total:	811	529
Persons Repo	 orted:	1340	

Persons Reported:

TH-FAM Question 5: Ethnicity

of Persons Non-Hispanic/Non-Latino 722 a. Hispanic/Latino b. 618 Missing this information c. 0 Total: 1340

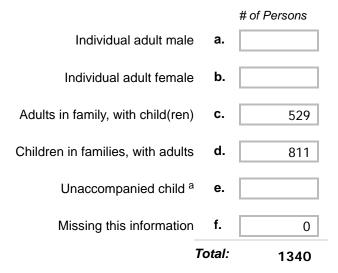
TH-FAM Question 6: Race

	Total:	1340
Missing this information	h.	5
Multiple races	g.	55
Native Hawaiian or Other Pacific Islander	f.	25
American Indian or Alaska Native	e.	74
Asian	d.	16
Black or African-American	c.	458
White, Hispanic/Latino	b.	460
White, Non-Hispanic/Non-Latino	a.	247
		# of Persons

TH-FAM Question 7: Persons by Household Size

		Persons by Household Size
1 Person	a.	
2 Persons	b.	398
3 Persons	C.	368
4 Persons	d.	285
5 or more persons	е.	289
Missing this information	f.	0
	Total:	1340

TH-FAM Question 8: Persons by Household Type



TH-FAM Question 9: Veteran Status (Adults only)

		# of Persons
A veteran	a.	39
Not a veteran	b.	490
Missing this information	c.	0
	Total:	529

TH-FAM Question 10: How Many Persons in Families are Disabled (Adults Only)?

	Total:	529
Missing this information	C.	0
Not disabled	b.	419
Yes, disabled	a.	110
		# of Persons

Prior Living Situation

TH-FAM Question 11: Living Arrangement the Night Before Program Entry for Adults in Families using Transitional Housing

		# of Persons
Emergency shelter	a.	156
Transitional housing	b.	109
Permanent supportive housing	c.	0
Psychiatric facility	d.	0
Substance abuse treatment center/detox	e.	9
Hospital (non-psychiatric)	f.	0
Jail, prison, or juvenile detention	g.	4
Rental by client (VASH subsidy)	h.	0
Rental by client (other subsidy)	i.	1
Rental by client (no subsidy)	j.	10
Owned by client (with subsidy)	k.	0
Owned by client (no subsidy)	l.	0
Staying with family	m.	90
Staying with friends	n.	60
Hotel or motel (no voucher)	0.	27
Foster care home	p.	1
Place not meant for habitation	q.	58
Safe Haven	r.	0
Other living arrangement	s.	3
Missing this information	t.	1
;	Total:	529

TH-FAM Question 12: How long did adults in families stay in their living arrangements the night before program entry?

		# of Persons
One week or less	a.	46
More than one week, but less than a month		135
One to three months	C.	168
More than three months, but less than a year		132
One year or longer	е.	42
Missing this information	f.	6
	Total:	529

Length of Stay

TH-FAM Question 13: Number of Nights in Transitional Housing for Adults in Families

		# of FEMALES	# of MALES	# of MISSING GENDER
1 to 7 nights	a.	20	4	0
8 to 30 nights	b.	41	9	0
31 to 60 nights	C.	46	19	0
61 to 90 nights	d.	45	18	0
91 to 120 nights	e.	49	14	0
121 to 150 nights	f.	53	19	0
151 to 180 nights	g.	28	8	0
181 to 210 nights	h.	18	7	0
211 to 240 nights	i.	25	6	0
241 to 270 nights	j.	21	4	0
271 to 300 nights	k.	10	3	0
301 to 330 nights	l.	10	2	0
331 to 360 nights	m.	7	2	0
361 to 365 nights	n.	38	3	0
Missing this Information	ο.	0	0	0
	Total:	411	118	0

TH-FAM Question 14: Number of Nights in Transitional Housing for Children in Families

		# of FEMALES	# of MALES	# of MISSING GENDER
1 to 7 nights	a.	29	21	0
8 to 30 nights	b.	46	39	0
31 to 60 nights	c.	37	51	0
61 to 90 nights	d.	33	53	0
91 to 120 nights	e.	59	53	0
121 to 150 nights	f.	53	57	0
151 to 180 nights	g.	19	30	0
181 to 210 nights	h.	20	20	0
211 to 240 nights	i.	17	19	0
241 to 270 nights	j.	20	16	0
271 to 300 nights	k.	8	14	0
301 to 330 nights	I.	13	10	0
331 to 360 nights	m.	12	8	0
361 to 365 nights	n.	28	26	0
Missing this Information	0.	0	0	0
7	otal:	394	417	0

Household Counts

TH-FAM Question 15: How Many Family Households Stayed in Transitional Housing

		# of Households
at any time during the covered time	a.	430
period?		
on Wednesday of the last week in	b.	160
October (October 30, 2013)?		
on Wednesday of the last week in	c.	176
January (January 29, 2014)?		
on Wednesday of the last week in April	d.	175
(April 30, 2014)?		
on Wednesday of the last week in July	e.	169
(July 30, 2014)?		

Survey Response Set: TH-IND: Transitional Housing for Individuals

Total Counts

TH-IND Question 1: Total Number of Individuals Who Used Transitional Housing During Covered Time Period

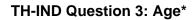
		# of Persons / Beds	
Unduplicated number of Individuals ^a that used Transitional Housing participating in	a.	4084	
HMIS			
Number of transitional housing beds for Individuals included in HMIS (i.e., bed capacity for participating providers)	b.	1475.00	HMIS Bed Coverage Rate: 98.00%
Number of transitional housing beds for Individuals at providers not participating in HMIS (i.e., bed capacity for non-participating providers)	C.	25.00	
Number of Individuals who used more than one HMIS participating transitional	d.	428	

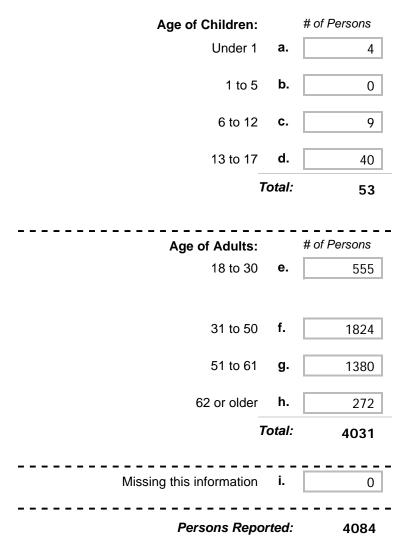
housing provider as an individual

TH-IND Question 2: How many Individuals were using Transitional Housing \dots

		# of Persons	# of HMIS participating beds				
on average per night during covered	a.	1318.00	1475.00				
time period?Bed Utilization Rate: 89.00%							
on Wednesday of the last week in October (October 30, 2013)?	b. ed Ut	1320	1475.00 89.00%				
on Wednesday of the last week in January (January 29, 2014)?	c. ed Ut	1315	1475.00 89.00%				
on Wednesday of the last week in April (April 30, 2014)?	d. ed Ut	1308	1475.00 89.00%				
on Wednesday of the last week in July (July 30, 2014)?	e. ed Ut	1359	1475.00 92.00%				

Demographics





TH-IND Question 4: Gender*

		# of Children	# of Adults
Female	e a.	22	1006
Male	b.	31	3013
Transgender male to female	e C.	0	9
Transgender female to male	d.	0	3
Other	r e.	0	0
Missing this information	f.	0	0
	Total:	53	4031
Persons Rep	orted:	4084	

TH-IND Question 5: Ethnicity

		# of Persons
Non-Hispanic/Non-Latino	a.	3308
Hispanic/Latino	b.	776
Missing this information	C.	0
	Total:	4084

TH-IND Question 6: Race

		# of Persons
White, Non-Hispanic/Non-Latino	a.	2006
White, Hispanic/Latino	b.	713
Black or African-American	C.	1073
Asian	d.	71
American Indian or Alaska Native	e.	62
Native Hawaiian or Other Pacific Islander	f.	58
Multiple races	g.	93
Missing this information	h.	8
	Total:	4084


TH-IND Question 7: Persons by Household Size

		Persons by Household Size
1 Person	a.	4070
2 Persons	b.	10
3 Persons	C.	0
4 Persons	d.	4
5 or more persons	e.	0
Missing this information	f.	0
	Total:	4084

TH-IND Question 8: Persons by Household Type

		# of Persons
Persons in adult-only households:		4031
*Options: A + B + E		
Persons in children-only households:		53
*Options: F + G		
Persons in one-person households:		4070
*Options: A + B + G		
Persons in multiple-person		14
households:		14
*Options: E + F		
Individual adult male	a.	3013
Individual adult female	b.	1010
Adult in family, with child(ren)	C.	
, ,		
Children in families, with adults	d.	
Households with only adults	e.	8
Households with only children	f.	6
riouseriolus with only chiluren	••	0
Unaccompanied child a	g.	47
Missing this information	h.	0
	Total:	4084

TH-IND Question 9: Veteran Status (Adults only)



TH-IND Question 10: How Many Individuals are Disabled (Adults Only)?

-	Total:	4031
Missing this information	C.	24
Not disabled	b.	1664
Yes, disabled	a.	2343
		# of Persons

Prior Living Situation

TH-IND Question 11: Living Arrangement the Night Before Program Entry for Individuals using Transitional Housing

		# of Persons
Emergency shelter	a.	501
Transitional housing	b.	692
Permanent supportive housing	C.	13
Psychiatric facility	d.	39
Substance abuse treatment center/detox	e.	258
Hospital (non-psychiatric)	f.	107
Jail, prison, or juvenile detention	g.	50
Rental by client (VASH subsidy)	h.	2
Rental by client (other subsidy)	i.	8
Rental by client (no subsidy)	j.	53
Owned by client (with subsidy)	k.	0
Owned by client (no subsidy)	l.	2
Staying with family	m.	169
Staying with friends	n.	182
Hotel or motel (no voucher)	0.	69
Foster care home	p.	0
Place not meant for habitation	q.	1874
Safe Haven	r.	2
Other living arrangement	s.	30
Missing this information	t.	33
7	otal:	4084

TH-IND Question 12: How long did individual stay in their living arrangements the night before program entry?

		# of Persons
One week or less	a.	512
More than one week, but less than a month		1330
One to three months	c.	561
More than three months, but less than a year		615
One year or longer	r e.	807
Missing this information	f.	259
	Total:	4084

Length of Stay

TH-IND Question 13: Number of Nights in Transitional Housing for Adults

		# of FEMALES	# of MALES	# of MISSING GENDER
1 to 7 nights	а.	101	259	0
8 to 30 nights	b.	161	562	0
31 to 60 nights	C.	135	426	0
61 to 90 nights	d.	119	356	0
91 to 120 nights	е.	96	283	0
121 to 150 nights	f.	76	243	0
151 to 180 nights	g.	57	179	0
181 to 210 nights	h.	56	132	0
211 to 240 nights	i.	36	118	0
241 to 270 nights	j.	35	85	0
271 to 300 nights	k.	30	84	0
301 to 330 nights	l.	28	76	0
331 to 360 nights	m.	17	67	0
361 to 365 nights	n.	68	146	0
Missing this Information	0.	0	0	0
	Total:	1015	3016	0

TH-IND Question 14: Number of Nights in Transitional Housing for Children (i.e., unaccompanied youth)

		# of FEMALES	# of MALES	# of MISSING GENDER
1 to 7 nights	a.	1	1	0
8 to 30 nights	b.	5	4	0
31 to 60 nights	c.	0	5	0
61 to 90 nights	d.	0	4	0
91 to 120 nights	e.	0	0	0
121 to 150 nights	f.	0	1	0
151 to 180 nights	g.	3	4	0
181 to 210 nights	h.	1	1	0
211 to 240 nights	i.	1	1	0
241 to 270 nights	j.	1	0	0
271 to 300 nights	k.	1	3	0
301 to 330 nights	ı.	3	0	0
331 to 360 nights	m.	2	1	0
361 to 365 nights	n.	4	6	0
Missing this Information	о.	0	0	0
7	otal:	22	31	0

Survey Response Set: PSH-FAM: Permanent Supportive Housing for Families

Total Counts

PSH-FAM Question 1: Total Number of Persons in Families Who Used Permanent Supportive Housing (PSH) During Covered Time Period

Unduplicated number of Persons in Families ^a that used a PSH program participating in HMIS	a.	# of Persons / Beds 339	
Number of PSH beds for Persons in Families included in HMIS (i.e., bed capacity for participating providers)	b.	343.00	HMIS Bed Coverage Rate: 94.00%
Number of PSH beds for Persons in Families at providers not participating in HMIS (i.e., bed capacity for non-participating providers)	c.	23.00	
Number of Persons in Families who used more than one HMIS participating PSH program as part of a family	d.	1	

PSH-FAM Question 2: How many Persons in Families were using Permanent Supportive Housing


		# of Persons	# of HMIS participating beds
on average per night during covered	a.	274.00	343.00
time period? B	ed U	tilization Rate:	80.00%
on Wednesday of the last week in	b.	284	343.00
October (October 30, 2013)?B	ed U	tilization Rate:	83.00%
on Wednesday of the last week in	c.	279	343.00
January (January 29, 2014)? B	ed U	tilization Rate:	81.00%
on Wednesday of the last week in April	d.	271	343.00
(April 30, 2014)? B	ed U	tilization Rate:	79.00%
on Wednesday of the last week in July	e.	264	343.00
(July 30, 2014)? B	ed U	tilization Rate:	77.00%

PSH-FAM Question 3: How many Persons in Families used Permanent Supportive Housing at some time during covered period and...

# of Persons		
1	a.	were also served as an individual in an
		emergency shelter during covered time
		period?
0	b.	were also served as a person in a
		family in an emergency shelter during
		covered time period?
0	c.	were also served as an individual in
		transitional housing during covered time
		period?
4	d.	were also served as a person in a
		family in transitional housing during
		covered time period?
2	e.	were also served as an individual in
		permanent supportive housing during
		covered time period?

Demographics

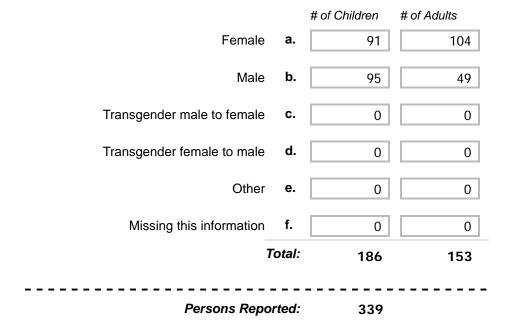
PSH-FAM Question 4: Age*



Age of Adults:	:	# of Persons
18 to 30) e.	57
31 to 50	ı f	73
31 10 30	,	73
51 to 61	g.	22
62 or older	h.	1
	Total:	153
Missing this information	i.	0

Persons Reported: 339

PSH-FAM Question 5: Gender*



PSH-FAM Question 6: Ethnicity

	Total:	330
Missing this information	C.	0
Hispanic/Latino	b.	161
Non-Hispanic/Non-Latino	a.	178
		# of Persons

PSH-FAM Question 7: Race

		# of Persons
White, Non-Hispanic/Non-Latino	a.	59
White, Hispanic/Latino	b.	145
Black or African-American	c.	107
Asian	d.	3
American Indian or Alaska Native	e.	3
Native Hawaiian or Other Pacific Islander	f.	0
Multiple races	g.	22
Missing this information	h.	0
	Total:	339

50 of 81


PSH-FAM Question 8: Persons by Household Size

1 Person a. 0 2 Persons b. 72 3 Persons c. 122 4 Persons d. 77 5 or more persons e. 68 Missing this information f. 0		Total:	339
1 Person a. 0 2 Persons b. 72 3 Persons c. 122 4 Persons d. 77	Missing this information	f.	0
1 Person a. 0 2 Persons b. 72 3 Persons c. 122	5 or more persons	е.	68
1 Person a. 0 2 Persons b. 72	4 Persons	d.	77
1 Person a. 0	3 Persons	C.	122
	2 Persons	b.	72
Household Size	1 Person	a.	0
Persons by			Household Size


PSH-FAM Question 9: Persons by Household Type

wissing this information	Total:	339
Missing this information	f.	0
Unaccompanied child ^a	e.	
Children in families, with adults	d.	186
Adults in family, with child(ren)	C.	153
Individual adult female	b.	
Individual adult male	a.	
		# of Persons

PSH-FAM Question 10: Veteran Status (Adults only)



PSH-FAM Question 11: How Many Persons in Families are Disabled (Adults Only)?



PSH-FAM Question 12: How Many Persons in Families had the Following Disability Types (Adults Only)

		# of Persons
Physical disability	a.	4
Developmental disability	b.	1
HIV/AIDS	C.	50
Mental health ^a	d.	7
Substance abuse ^a	e.	5
Both mental health and substance abuse ^b		10
Missing this information ^c	g.	0
	Total:	77

Prior Living Situation

PSH-FAM Question 13: How Many Persons in Families *Entered* Permanent Supportive Housing During the AHAR Reporting Period

Unduplicated count of persons who a. 41 entered

PSH-FAM Question 14: Living Arrangement the Night Before Program Entry for adults in families in permanent supportive housing

		# of Persons
Emergency shelter	a.	16
Transitional housing	b.	12
Permanent supportive housing	c.	1
Psychiatric facility	d.	0
Substance abuse treatment center/detox	e.	6
Hospital (non-psychiatric)	f.	0
Jail, prison, or juvenile detention	g.	0
Rental by client (VASH subsidy)	h.	0
Rental by client (other subsidy)	i.	4
Rental by client (no subsidy)	j.	41
Owned by client (with subsidy)	k.	0
Owned by client (no subsidy)	I.	0
Staying with family	m.	30
Staying with friends	n.	4
Hotel or motel (no voucher)	ο.	3
Foster care home	p.	0
Place not meant for habitation	q.	5
Safe Haven	r.	0
Other living arrangement	s.	3
Missing this information	t.	28
7	otal:	153

PSH-FAM Question 15: How long did adults in families stay in their living arrangements the night before program entry?

		# of Persons
One week or less	a.	7
More than one week, but less than a month		9
One to three months	C.	27
Nore than three months, but less than a		39
One year or longer	e.	40
Missing this information	f.	31
	Total:	153

PSH-FAM Question 16: How Many Persons in Families *Exited* Permanent Supportive Housing During the AHAR Reporting Period

Unduplicated count of persons who exited 60

PSH-FAM Question 17: What was the Destination of Persons in Families in Permanent Supportive Housing Who Exited the Program During the AHAR Period?

_	otal:	60
Missing this information	w.	7
Other living arrangement	v.	0
Deceased	u.	0
Safe Haven	t.	0
Place not meant for habitation	s.	0
Foster care home	r.	0
Hotel or motel (no voucher)	q.	0
Staying with friends, permanent tenure	p.	2
Staying with friends, temporary tenure	о.	2
Staying with family, permanent tenure	n.	7
Staying with family, temporary tenure	m.	8
Owned by client (no subsidy)	I.	0
Owned by client (with subsidy)	k.	0
Rental by client (no subsidy)	j.	20
Rental by client (other subsidy)	i.	4
Rental by client (VASH subsidy)	h.	0
Jail, prison or juvenile detention	g.	0
Hospital (non-psychiatric)	f.	0
Substance abuse treatment or detox	e.	2
Psychiatric facility	d.	0
Permanent supportive housing	C.	3
Transitional housing	b.	5
Emergency shelter	a.	0

Length of Stay

PSH-FAM Question 18: Number of Nights in Permanent Supportive Housing for Adults in Families During the AHAR Reporting Period

		# of FEMALES	# of MALES	# of MISSING GENDER
1 to 7 nights	a.	1	0	0
8 to 30 nights	b.	0	0	0
31 to 60 nights	c.	3	2	0
61 to 90 nights	d.	1	0	0
91 to 120 nights	e.	1	0	0
121 to 150 nights	f.	4	0	0
151 to 180 nights	g.	6	0	0
181 to 210 nights	h.	4	0	0
211 to 240 nights	i.	3	1	0
241 to 270 nights	j.	3	1	0
271 to 300 nights	k.	1	1	0
301 to 330 nights	I.	1	0	0
331 to 360 nights	m.	4	1	0
361 to 365 nights	n.	72	43	0
Missing this Information	О.	0	0	0
	Total:	104	49	0

PSH-FAM Question 19: Number of Nights in Permanent Supportive Housing for Children in Families During the AHAR Reporting Period

		# of FEMALES	# of MALES	# of MISSING GENDER
1 to 7 nights	a.	1	0	0
8 to 30 nights	b.	0	0	0
31 to 60 nights	c.	4	4	0
61 to 90 nights	d.	3	4	0
91 to 120 nights	e.	2	1	0
121 to 150 nights	f.	4	3	0
151 to 180 nights	g.	7	9	0
181 to 210 nights	h.	10	3	0
211 to 240 nights	i.	4	3	0
241 to 270 nights	j.	3	0	0
271 to 300 nights	k.	0	1	0
301 to 330 nights	I.	0	1	0
331 to 360 nights	m.	2	3	0
361 to 365 nights	n.	51	63	0
Missing this Information	ο.	0	0	0
7	otal:	91	95	0

PSH-FAM Question 20: Total Length of Stay for Adults in Permanent Supportive Housing for the *Most Recent Consecutive Stay* During the AHAR Reporting Period

		# of FEMALES	# of MALES	# of MISSING GENDER
0 to 6 months (or 1 to 180 nights)	a.	8	1	0
7 to 12 months (or 181 to 365 nights)	b.	12	1	0
13 to 18 months (or 366 to 545 nights)	C.	7	1	0
19 to 24 months (or 546 to 730 nights)	d.	7	6	0
2 to 5 years (or 731 to 1,825 nights)	е.	46	31	0
More than 5 years (1,826 nights or greater)		24	9	0
Missing this information	g.	0	0	0
	Total:	104	49	0

PSH-FAM Question 21: Total Length of Stay for Children in Permanent Supportive Housing for the *Most Recent Consecutive Stay* During the AHAR Reporting Period

		# of FEMALES	# of MALES	# of MISSING GENDER
0 to 6 months (or 1 to 180 nights)	a.	15	14	0
7 to 12 months (or 181 to 365 nights)	b.	16	9	0
13 to 18 months (or 366 to 545 nights)	C.	4	6	0
19 to 24 months (or 546 to 730 nights)	d.	9	10	0
2 to 5 years (or 731 to 1,825 nights)	e.	37	41	0
More than 5 years (1,826 nights or greater)	f.	10	15	0
Missing this information	g.	0	0	0
7	Total:	91	95	0

Household Counts

PSH-FAM Question 22: How Many Family Households Stayed in Permanent Supportive Housing

		# of Households
at any time during the covered time	a.	99
period?		
on Wednesday of the last week in	b.	86
October (October 30, 2013)?		
on Wednesday of the last week in	c.	85
January (January 29, 2014)?		
on Wednesday of the last week in April	d.	83
(April 30, 2014)?		
on Wednesday of the last week in July	e.	80
(July 30, 2014)?		

Survey Response Set: PSH-IND: Permanent Supportive Housing for Individuals

Total Counts

PSH-IND Question 1: Total Number of Individuals Who Used Permanent Supportive Housing (PSH) During Covered Time Period

of Persons /

		Beds	
Unduplicated number of Individuals ^a that	a.	1403	
used a PSH program participating in			
HMIS			
Number of PSH beds for Individuals	b.	1584.00	HMIS Bed Coverage Rate: 86.00%
included in HMIS (i.e., bed capacity for			
participating providers)			
Number of PSH beds for Individuals at	c.	260.00	
providers not participating in HMIS (i.e.,			
bed capacity for non-participating			
providers)			
Number of Individuals who used more	d.	10	
than one HMIS participating permanent			
supportive housing as an individuals			

PSH-IND Question 2: How many Individuals were using Permanent Supportive Housing ...

		# of Persons	# of HMIS participating beds
on average per night during covered	a.	1092.00	1584.00
time period? B	ed Ut	ilization Rate:	69.00%
on Wednesday of the last week in	b.	1024	1584.00
October (October 30, 2013)?B	ed Ut	ilization Rate:	65.00%
on Wednesday of the last week in	C.	1025	1584.00
January (January 29, 2014)? B	ed Ut	ilization Rate:	65.00%
on Wednesday of the last week in April	d.	1089	1584.00
(April 30, 2014)? B	ed Ut	ilization Rate:	69.00%
on Wednesday of the last week in July	e.	1191	1584.00
(July 30, 2014)? B	ed Ut	ilization Rate:	75.00%

PSH-IND Question 3: How many Individuals used Permanent Supportive Housing at some time during covered period and...

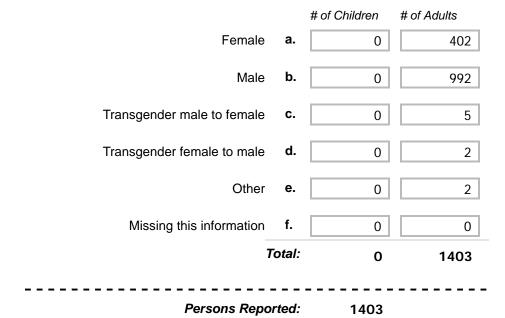
# of Persons		
99	a.	were also served as an individual in an
		emergency shelter during covered time
		period?
0	b.	were also served as a person in a
		family in an emergency shelter during
		covered time period?
51	C.	were also served as an individual in
		transitional housing during covered time
		period?
1	d.	were also served as a person in a
		family in transitional housing during
		covered time period?
2	e.	were also served as a person in a
		family in permanent supportive housing
		during covered time period?

Demographics



Age of Children:		# of Persons
Under 1	a.	0
1 to 5	b.	0
6 to 12	c.	0
13 to 17	d.	0
7	otal:	0
Age of Adults:		# of Persons
18 to 30	e.	100
31 to 50	f.	426
51 to 61	g.	646
62 or older	h.	231
7	otal:	1403
Missing this information		0
Missing this information	i. 	0
Persons Repo	rted:	1403

PSH-IND Question 5: Gender*



PSH-IND Question 6: Ethnicity

of Persons

Non-Hispanic/Non-Latino **a.** 1205

Hispanic/Latino **b.** 198

Missing this information **c.** 0

Total: 1403

PSH-IND Question 7: Race

		# of Persons
White, Non-Hispanic/Non-Latino	a.	705
White, Hispanic/Latino	b.	170
Black or African-American	c.	420
Asian	d.	24
American Indian or Alaska Native	e.	25
Native Hawaiian or Other Pacific Islander	f.	11
Multiple races	g.	42
Missing this information	h.	6
	Total:	1403


PSH-IND Question 8: Persons by Household Size

	Total:	1403
Missing this information	f.	0
5 or more persons	e.	0
4 Persons	d.	0
3 Persons	c.	1
2 Persons	b.	56
1 Person	a.	1346
		Persons by Household Size


PSH-IND Question 9: Persons by Household Type

		# of Persons
Persons in adult-only households: *Options: A + B + E		1401
Persons in children-only households: *Options: F + G		0
Persons in one-person households: *Options: A + B + G		1321
Persons in multiple-person households: *Options: E + F		80
Individual adult male	a.	948
Individual adult female	b.	373
Adult in family, with child(ren)	c.	
Children in families, with adults	d.	
Households with only adults	e.	80
Households with only children	f.	0
Unaccompanied child ^a	g.	0
Missing this information	h.	0
	Total:	1401

PSH-IND Question 10: Veteran Status (Adults only)



PSH-IND Question 11: How Many Individuals are Disabled (Adults Only)?



PSH-IND Question 12: How Many Individuals had the Following Disability Types (Adults Only)

		# of Persons
Physical disability	, а.	244
Developmental disability	b.	32
HIV/AIDS	с.	144
Mental health ^a	d.	311
Substance abuse ^a	е.	41
Both mental health and substance abuse ^b		213
Missing this information ^c	g.	76
	Total:	1061

Prior Living Situation

PSH-IND Question 13: How Many Individuals *Entered* Permanent Supportive Housing During the AHAR Reporting Period

Unduplicated count of persons who a. 406 entered

PSH-IND Question 14: Living Arrangement the Night Before Program Entry for individuals in permanent supportive housing

		# of Persons
Emergency shelter	a.	152
Transitional housing	b.	121
Permanent supportive housing	C.	14
Psychiatric facility	d.	10
Substance abuse treatment center/detox	e.	10
Hospital (non-psychiatric)	f.	5
Jail, prison, or juvenile detention	g.	0
Rental by client (VASH subsidy)	h.	2
Rental by client (other subsidy)	i.	13
Rental by client (no subsidy)	j.	120
Owned by client (with subsidy)	k.	0
Owned by client (no subsidy)	I.	4
Staying with family	m.	19
Staying with friends	n.	15
Hotel or motel (no voucher)	ο.	12
Foster care home	p.	0
Place not meant for habitation	q.	334
Safe Haven	r.	15
Other living arrangement	s.	14
Missing this information	t.	543
	Total:	1403

PSH-IND Question 15: How long did individuals stay in their living arrangements the night before program entry?

		# of Persons
One week or less	a.	27
More than one week, but less than a month		73
One to three months	C.	127
More than three months, but less than a year		199
One year or longer	e.	427
Missing this information	f.	550
	Total:	1403

PSH-IND Question 16: How Many Individuals *Exited* Permanent Supportive Housing During the AHAR Reporting Period

Unduplicated count of persons who exited 208

PSH-IND Question 17: What was the Destination of Individuals in Permanent Supportive Housing Who Exited the Program During the AHAR Period?

Emergency shelter	a.	3
Transitional housing	b.	1
Permanent supportive housing	c.	6
Psychiatric facility	d.	4
Substance abuse treatment or detox	e.	1
Hospital (non-psychiatric)	f.	0
Jail, prison or juvenile detention	g.	11
Rental by client (VASH subsidy)	h.	1
Rental by client (other subsidy)	i.	20
Rental by client (no subsidy)	j.	35
Owned by client (with subsidy)	k.	0
Owned by client (no subsidy)	I.	5
Staying with family, temporary tenure	m.	5
Staying with family, permanent tenure	n.	10
Staying with friends, temporary tenure	о.	3
Staying with friends, permanent tenure	p.	1
Hotel or motel (no voucher)	q.	0
Foster care home	r.	0
Place not meant for habitation	s.	3
Safe Haven	t.	1
Deceased	u.	23
Other living arrangement	v.	4
Missing this information	w.	71
	Total:	208

Length of Stay

PSH-IND Question 18: Number of Nights in Permanent Supportive Housing for Adults During the AHAR Reporting Period

		# of FEMALES	# of MALES	# of MISSING GENDER
1 to 7 nights	a.	2	8	0
8 to 30 nights	b.	13	21	0
31 to 60 nights	c.	19	42	0
61 to 90 nights	d.	18	66	0
91 to 120 nights	e.	7	38	0
121 to 150 nights	f.	21	39	0
151 to 180 nights	g.	13	31	0
181 to 210 nights	h.	23	34	0
211 to 240 nights	i.	8	41	0
241 to 270 nights	j.	7	15	0
271 to 300 nights	k.	7	20	0
301 to 330 nights	I.	4	18	0
331 to 360 nights	m.	7	22	0
361 to 365 nights	n.	258	599	0
Missing this Information	О.	0	0	0
T	otal:	407	994	0

PSH-IND Question 19: Number of Nights in Permanent Supportive Housing for Children (i.e., unaccompanied youth) During the AHAR Reporting Period

		# of FEMALES	# of MALES	# of MISSING GENDER
1 to 7 nights	a.	0	0	0
8 to 30 nights	b.	0	0	0
31 to 60 nights	c.	0	0	0
61 to 90 nights	d.	0	0	0
91 to 120 nights	e.	0	0	0
121 to 150 nights	f.	0	0	0
151 to 180 nights	g.	0	0	0
181 to 210 nights	h.	0	0	0
211 to 240 nights	i.	0	0	0
241 to 270 nights	j.	0	0	0
271 to 300 nights	k.	0	0	0
301 to 330 nights	I.	0	0	0
331 to 360 nights	m.	0	0	0
361 to 365 nights	n.	0	0	0
Missing this Information	О.	0	0	0
Te	otal:	0	0	0

PSH-IND Question 20: Total Length of Stay for Adults in Permanent Supportive Housing for the *Most Recent Consecutive Stay* During the AHAR Reporting Period

		# of FEMALES	# of MALES	# of MISSING GENDER
0 to 6 months (or 1 to 180 nights)	a.	64	203	0
7 to 12 months (or 181 to 365 nights)	b.	47	108	0
13 to 18 months (or 366 to 545 nights)	C.	35	81	0
19 to 24 months (or 546 to 730 nights)	d.	59	104	0
2 to 5 years (or 731 to 1,825 nights)	e.	126	370	0
More than 5 years (1,826 nights or greater)		76	128	0
Missing this information	g.	0	0	0
	Total:	407	994	0

PSH-IND Question 21: Total Length of Stay for Children in Permanent Supportive Housing for the *Most Recent Consecutive Stay* During the AHAR Reporting Period

		# of FEMALES	# of MALES	# of MISSING GENDER
0 to 6 months (or 1 to 180 nights)	a.	0	0	0
7 to 12 months (or 181 to 365 nights)	b.	0	0	0
13 to 18 months (or 366 to 545 nights)	C.	0	0	0
19 to 24 months (or 546 to 730 nights)	d.	0	0	0
2 to 5 years (or 731 to 1,825 nights)	e.	0	0	0
More than 5 years (1,826 nights or greater)		0	0	0
Missing this information	g.	0	0	0
	Total:	0	0	0

Survey Response Set: Summary: Summary of the reporting categories

Summary

THIND

ESIND THFAM

ESFAM

Summary Question 1: Number of persons in your HMIS who appeared in...*

of Persons

		# of Persons	ESPAIN	I ESINL	INFAI	טוווחו ו
All four program-household types:	a.	1	ESFAM	ESIND	THFAM	THIND
 Individual in emergency shelter (ESIND), Family member in emergency shelter (ESFAM), Individual in transitional housing (THIND), and Family member in transitional housing (THFAM). 			1	1	1	1
these 3 program-household types only: ESIND, ESFAM, and THIND	b.	4	ESFAM 4	ESIND 4	THFAM 0	THIND 4
these 3 program-household types only: ESIND, ESFAM, and THFAM	C.	7	ESFAM 7	ESIND 7	THFAM 7	THIND 0
these 3 program-household types only: ESIND, THIND, and THFAM	d.	18	ESFAM 0	ESIND 18	THFAM 18	THIND 18
these 3 program-household types only: ESFAM, THIND, and THFAM	e.	5	ESFAM 5	ESIND 0	THFAM 5	THIND 5
these 2 program-household types only: ESIND and ESFAM	f.	12	ESFAM 12	ESIND 12	THFAM 0	THIND 0
these 2 program-household types only: ESIND and THIND	g.	1573	ESFAM 0	ESIND 1573	THFAM 0	THIND 1573
these 2 program-household types only: ESIND and THFAM	h.	10	ESFAM 0	ESIND 10	THFAM 10	THIND 0
these 2 program-household types only: ESFAM and THIND	i.	5	ESFAM 5	ESIND 0	THFAM 0	THIND 5
these 2 program-household types only: ESFAM and THFAM	j.	331	ESFAM 331	ESIND 0	THFAM 331	THIND 0
these 2 program-household types only: THIND and THFAM	k.	22	ESFAM 0	ESIND 0	THFAM 22	THIND 22

one program-household type only: ESIND	I. 2366	ESFAM ESIND 0 236	THFAM THIND 6 0 0
one program-household type only: ESFAM	m. 865	ESFAM ESIND 865	THFAM THIND 0 0 0
one program-household type only: THIND	n. 2456	ESFAM ESIND 0	THFAM THIND 0 0 2456
one program-household type only: THFAM	o . 946	ESFAM ESIND 0	THFAM THIND 0 946 0
au	otal:		

ESFAM ESIND THFAM THIND

Reporting Category Totals: 1230 3991 1340 4084

Summary Question 2: Number of emergency shelter year round family units in your current inventory for the AHAR community at the start of the covered time period (Information for 2a has been pre-populated from your Housing Inventory Count (HIC). Please edit if you updated your emergency shelter units.)

of Units
Year Round Family Units **a.** 0.86

Summary Question 3: Number of transitional housing family units in your current inventory for the AHAR community at the start of the covered time period (Information for 3a has been pre-populated from your Housing Inventory Count (HIC). Please edit if you updated your transitional housing units.)

of Units
Year Round Family Units
a. 246.52

81 of 81

Summary Question 4: Number of permanent supportive housing family units in your current inventory for the AHAR community at the start of the covered time period (Information for 4a has been pre-populated from your Housing Inventory Count (HIC). Please edit if you updated your permanent supportive housing units.)

151.10

of Units

Year Round Family Units

a.

5/10/17, 3:40 PM