Survey Response Set: ES-FAM: Emergency Shelters for Families

Total Counts

ES-FAM Question 1: Total Number of Persons in Families Who Used Emergency Shelters During Covered Time Period

		# of Persons / Beds	
Unduplicated number of Persons in	a.	1784	
Families ^a that used Emergency Shelters participating in HMIS			
Number of emergency, year-round equivalent shelter beds ^b for Persons in Families included in HMIS (i.e., bed capacity for participating providers)	b.	386.00	HMIS Bed Coverage Rate: 100%
Number of emergency, year-round equivalent shelter beds ^b for Persons in Families at providers not participating in HMIS (i.e., bed capacity for non-participating providers)	c.	0.00	
Number of Persons in Families who used more than one HMIS participating emergency shelter as part of a family	d.	395	

ES-FAM Question 2: How many Persons in Families were using Emergency Shelters ...

		# of Persons	# of HMIS participating beds
on average per night during covered	a.	348.00	386.00
time period?B	ed Ut	ilization Rate:	90.00%
on Wednesday of the last week in	b.	323	386.00
October (October 26, 2016)?B	ed Ut	ilization Rate:	84.00%
on Wednesday of the last week in	c.	341	386.00
January (January 25, 2017)? B	ed Ut	ilization Rate:	88.00%
. on Wednesday of the last week in April	d.	363	386.00
(April 26, 2017)? B	ed Ut	ilization Rate:	94.00%
on Wednesday of the last week in July	e.	368	386.00
(July 26, 2017)? B	ed Ut	ilization Rate:	95.00%

Demographics

ES-FAM Question 3: Age*

Age of Children:		# of Persons
Under 1	a.	105
1 to 5	b.	382
6 to 12	c.	437
13 to 17	d.	191
	Total:	1115

	Age of Adults:		# of Persons
	18 to 24	e.	109
	25 to 30	f.	128
	31 to 50	g.	376
	51 to 61	h.	38
	62 or older	i.	5
	•	Total:	656
M	issing this information	j.	13
	Persons Repo	orted:	1784

ES-FAM Question 4: Gender*

		# of Children	# of Adults
Female	a.	561	537
Male	b.	553	119
Transgender male to female	c.	0	0
Transgender female to male	d.	1	0
Other	е.	0	0
Missing this information		0	0
	Total:	1115	656

Persons Reported:

1771

ES-FAM Question 5: Ethnicity

		# of Persons
Non-Hispanic/Non-Latino	a.	902
Hispanic/Latino	b.	864
Missing this information	c.	18
	Total:	1784

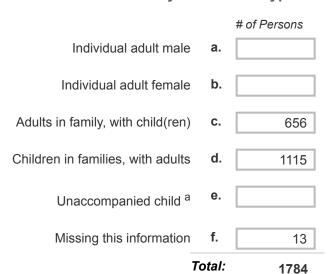
ES-FAM Question 6: Race

		# of Persons
White, Non-Hispanic/Non-Latino	a.	240
White, Hispanic/Latino	b.	731
Black or African-American	C.	605
Asian	d.	18
American Indian or Alaska Native	е.	18
Native Hawaiian or Other Pacific Islander	f.	24
Multiple races	g.	118
Missing this information	h.	30
	Total:	1784


ES-FAM Question 7: Persons by Household Size

wissing this information	Total:	1784
Missing this information	f.	0
5 or more persons	e.	490
4 Persons	d.	396
3 Persons	C.	474
2 Persons	b.	424
1 Person	a.	Household Size
		Persons by

ES-FAM Question 8: Persons by Household Type



ES-FAM Question 9: Veteran Status (Adults only)



ES-FAM Question 10: How Many Persons in Families are Disabled (Adults Only)?

		# of Persons
Yes, disabled	a.	164
Not disabled	b.	468
Missing this information	c.	24
•	Total:	656

Prior Living Situation

ES-FAM Question 11: Living Arrangement the Night Before Program Entry for adults in families in emergency shelters

		# of Persons
Emergency shelter	a.	122
Transitional housing	b.	31
Permanent supportive housing	c.	0
Psychiatric facility	d.	0
Substance abuse treatment center/detox	e.	5
Hospital (non-psychiatric)	f.	2
Jail, prison, or juvenile detention	g.	1
Rental by client (VASH subsidy)	h.	0
Rental by client (other subsidy)	i.	3
Rental by client (no subsidy)	j.	30
Owned by client (with subsidy)	k.	0
Owned by client (no subsidy)	I.	3
Staying with family	m.	127
Staying with friends	n.	64
Hotel or motel (no voucher)	О.	74
Foster care home	p.	0

Place not meant for habitation q. 181

Safe Haven r. 6

Other living arrangement s. 1

Missing this information t. 6

Total: 656

ES-FAM Question 12: How long did adults in families stay in their living arrangements the night before program entry?

		# of Persons
One week or less	a.	131
More than one week, but less than a month	b.	146
One to three months	c.	179
More than three months, but less than a year	d.	134
One year or longer	e.	58
Missing this information	f.	8
7	Total:	656

Length of Stay

ES-FAM Question 13: Number of Nights in Emergency Shelter for Adults in Families

		# of FEMALES	# of MALES	# of MISSING GENDER
1 to 7 nights	a.	109	8	0
8 to 30 nights	b.	90	17	0
31 to 60 nights	C.	91	26	0
61 to 90 nights	d.	94	34	0
91 to 120 nights	e.	81	15	0
121 to 150 nights	f.	22	2	0

	Total:	537	119	0
Missing this Information	O.	0	0	0
361 to 365 nights	n.	5	4	0
331 to 360 nights	m.	0	0	0
301 to 330 nights	s I.	3	1	0
271 to 300 nights	s k .	5	2	0
241 to 270 nights	j.	4	1	0
211 to 240 nights	i.	8	0	0
181 to 210 nights	h.	11	1	0
151 to 180 nights	g.	14	8	0

ES-FAM Question 14: Number of Nights in Emergency Shelter for Children in Families

		# of FEMALES	# of MALES	# of MISSING GENDER
1 to 7 nights	a.	108	102	0
8 to 30 nights	b.	110	97	0
31 to 60 nights	c.	78	86	0
61 to 90 nights	d.	102	88	0
91 to 120 nights	e.	77	86	0
121 to 150 nights	f.	24	31	0
151 to 180 nights	g.	14	20	0
181 to 210 nights	h.	11	11	0
211 to 240 nights	i.	10	8	0
241 to 270 nights	j.	5	5	0
271 to 300 nights	k.	4	8	0
301 to 330 nights	I.	4	3	0
331 to 360 nights	m.	0	0	0
361 to 365 nights	n.	14	9	0
Missing this Information	0.	0	0	0
T	otal:	561	554	0

Household Counts

ES-FAM Question 15: How Many Family Households Stayed in Emergency Shelters

# of H	ouse	holo	ds
--------	------	------	----

- ... at any time during the covered time a. 545 period?
- ... on Wednesday of the last week in b. 98
 October (October 26, 2016)?
- ... on Wednesday of the last week in January (January 25, 2017)?
- ... on Wednesday of the last week in April d. 103 (April 26, 2017)?
- ... on Wednesday of the last week in July e. 106 (July 26, 2017)?

Survey Response Set: ES-IND: Emergency Shelters for Individuals

Total Counts

ES-IND Question 1: Total Number of Individuals Who Used Emergency Shelters During Covered Time Period

of Persons /

Unduplicated number of Individuals ^a that used Emergency Shelters participating in HMIS	a.	# 01 Persons / Beds 3809
Number of emergency, year-round equivalent shelter beds ^b for Individuals included in HMIS (i.e., bed capacity for participating providers)	b.	608.00 HMIS Bed Coverage Rate: 100%
Number of emergency, year-round equivalent shelter beds ^b for Individuals at providers not participating in HMIS (i.e., bed capacity for non-participating providers)	C.	0.00
Number of Individuals who used more than one HMIS participating emergency shelter as an individual	d.	497

ES-IND Question 2: How many Individuals were using Emergency Shelters ...

		# of Persons	# of HMIS participating beds
on average per night during covered	a.	661.00	608.00
time period? B	ed Ut	ilization Rate:	109.00%
on Wednesday of the last week in	b.	690	808.00
October (October 26, 2016)?B	ed Ut	ilization Rate:	85.00%
on Wednesday of the last week in	c.	616	692.00
January (January 25, 2017)? B	ed Ut	ilization Rate:	89.00%
on Wednesday of the last week in April	d.	654	751.00
(April 26, 2017)? B	ed Ut	ilization Rate:	87.00%
on Wednesday of the last week in July	e.	680	772.00
(July 26, 2017)? B	ed Ut	ilization Rate:	88.00%

Demographics

ES-IND Question 3: Age*

Age of Children: # of Persons

Under 1 **a.** 0

1 to 5 **b.** 0

6 to 12 **c.** 0

13 to 17 **d.** 272

Total: 272

Persons Repo	orted:	3809
Missing this information	Total: j.	3535
62 or older	i.	422
51 to 61	h.	1240
31 to 50	g.	1357
25 to 30	f.	300
18 to 24	e.	216
Age of Adults:		# of Persons

ES-IND Question 4: Gender*

		# of Children	# of Adults
Female	а.	162	1228
Male	b.	99	2290
Transgender male to female	c.	3	16
Transgender female to male	d.	6	1
Other	e.	2	0
Missing this information		0	2
	Total:	272	3537

Persons Reported:

3809

ES-IND Question 5: Ethnicity

		# of Persons
Non-Hispanic/Non-Latino	a.	2906
Hispanic/Latino	b.	888
Missing this information	c.	15
	Total:	3809

ES-IND Question 6: Race

		# of Persons
White, Non-Hispanic/Non-Latino	a.	1607
White, Hispanic/Latino	b.	710
Black or African-American	c.	1043
Asian	d.	61
American Indian or Alaska Native	e.	93
Native Hawaiian or Other Pacific Islander	f.	45
Multiple races	g.	216
Missing this information	h.	34
	Total:	3809


ES-IND Question 7: Persons by Household Size

1 Person	a.	Persons by Household Size
2 Persons	b.	26
3 Persons	c.	6
4 Persons	d.	0
5 or more persons	е.	0
Missing this information	f.	0
	Total:	3809


ES-IND Question 8: Persons by Household Type

		# of Persons
Persons in adult-only households: *Options: A + B + E		3535
Persons in children-only households: *Options: F + G		272
Persons in one-person households: *Options: A + B + G		3775
Persons in multiple-person households: *Options: E + F		32
Individual adult male	a.	2283
Individual adult female	b.	1232
Adult in family, with child(ren)	C.	
Children in families, with adults	d.	
Households with only adults	e.	20
Households with only children	f.	12
Unaccompanied child ^a	g.	260
Missing this information	h.	2
	Total:	3809

ES-IND Question 9: Veteran Status (Adults only)



ES-IND Question 10: How Many Individuals are Disabled (Adults Only)?



Prior Living Situation

ES-IND Question 11: Living Arrangement the Night Before Program Entry for Individuals in Emergency Shelters

		# of Persons
Emergency shelter	a.	335
Transitional housing	b.	112
Permanent supportive housing	c.	5
Psychiatric facility	d.	159
Substance abuse treatment center/detox	e.	73
Hospital (non-psychiatric)	f.	95
Jail, prison, or juvenile detention	g.	28
Rental by client (VASH subsidy)	h.	2
Rental by client (other subsidy)	i.	24
Rental by client (no subsidy)	j.	64
Owned by client (with subsidy)	k.	0
Owned by client (no subsidy)	I.	1
Staying with family	m.	286
Staying with friends	n.	151
Hotel or motel (no voucher)	о.	115
Foster care home	p.	5

7	otal:	3809
Missing this information	t.	28
Other living arrangement	s.	15
Safe Haven	r.	11
Place not meant for habitation	q.	2300

ES-IND Question 12: How long did individuals stay in their living arrangements the night before program entry?

		# of Persons
One week or less	a.	631
More than one week, but less than a month	b.	795
One to three months	c.	714
More than three months, but less than a year	d.	643
One year or longer	e.	965
Missing this information	f.	61
	Total:	3809

Length of Stay

ES-IND Question 13: Number of Nights in Emergency Shelter for Adults

		# of FEMALES	# of MALES	# of MISSING GENDER
1 to 7 nights	a.	319	572	0
8 to 30 nights	b.	344	580	0
31 to 60 nights	c.	190	344	1
61 to 90 nights	d.	105	213	0
91 to 120 nights	e.	61	123	1
121 to 150 nights	f.	56	104	0

	Total:	1244	2291	2
Missing this Information	O.	0	0	0
361 to 365 nights	s n .	17	36	0
331 to 360 nights	s m.	11	22	0
301 to 330 nights	s I.	12	21	0
271 to 300 nights	s k .	14	27	0
241 to 270 nights	j.	21	55	0
211 to 240 nights	s i.	21	55	0
181 to 210 nights	s h.	36	57	0
151 to 180 nights	g.	37	82	0

ES-IND Question 14: Number of Nights in Emergency Shelter for Children (i.e., unaccompanied youth)

		# of FEMALES	# of MALES	# of MISSING GENDER
1 to 7 nights	a.	54	35	0
8 to 30 nights	b.	94	58	0
31 to 60 nights	c.	4	7	0
61 to 90 nights	d.	1	1	0
91 to 120 nights	e.	3	2	0
121 to 150 nights	f.	0	1	0
151 to 180 nights	g.	0	0	0
181 to 210 nights	h.	2	0	0
211 to 240 nights	i.	2	0	0
241 to 270 nights	j.	0	0	0
271 to 300 nights	k.	0	0	0
301 to 330 nights	I.	3	0	0
331 to 360 nights	m.	0	0	0
361 to 365 nights	n.	2	1	0
Missing this Information	0.	0	0	0
Τ	otal:	165	105	0

Survey Response Set: TH-FAM: Transitional Housing for Families

Total Counts

TH-FAM Question 1: Total Number of Persons in Families Who Used Transitional Housing During Covered Time Period

Unduplicated number of Persons in Families ^a that used Transitional Housing	a.	# of Persons / Beds 659	
participating in HMIS			
Number of transitional housing beds for Persons in Families included in HMIS (i.e., bed capacity for participating providers)	b.	306.00	HMIS Bed Coverage Rate: 94.73%
Number of transitional housing beds for Persons in Families at providers not participating in HMIS (i.e., bed capacity for non-participating providers)	C.	17.00	
Number of Persons in Families who used more than one HMIS participating transitional housing program in a family	d.	10	

TH-FAM Question 2: How many Persons in Families were using Transitional Housing ...

		# of Persons	# of HMIS participating beds
on average per night during covered	a.	269.00	306.00
time period? B	ed Ut	tilization Rate:	88.00%
on Wednesday of the last week in	b.	256	306.00
October (October 26, 2016)?B	ed Ut	ilization Rate:	84.00%
on Wednesday of the last week in	c.	258	306.00
January (January 25, 2017)? B	ed Ut	ilization Rate:	84.00%
on Wednesday of the last week in April	d.	263	306.00
(April 26, 2017)? B	ed Ut	ilization Rate:	86.00%
on Wednesday of the last week in July	e.	261	306.00
(July 26, 2017)? B	ed Ut	ilization Rate:	85.00%

Demographics

TH-FAM Question 3: Age*

Age of Children: # of Persons
Under 1 a. 67

1 to 5 **b**. 160

6 to 12 **c.** 128

13 to 17 **d.** 40

Total: 395

Age of Adults:		# of Persons
18 to 24	e.	82
25 to 30	f.	50
31 to 50	g.	118
51 to 61	h.	12
62 or older	i.	1
7	Total:	263
 Missing this information	 j.	1
 Persons Repo	rted:	659

TH-FAM Question 4: Gender*

		# of Children	# of Adults
Female	a.	204	223
Male	b.	191	40
Transgender male to female	C.	0	0
Transgender female to male	d.	0	0
Other	e.	0	0
Missing this information	f.	0	0
Т	otal:	395	263

Persons Reported: 658

TH-FAM Question 5: Ethnicity

		# of Persons
Non-Hispanic/Non-Latino	a.	332
Hispanic/Latino	b.	326
Missing this information	c.	1
7	otal:	659


TH-FAM Question 6: Race

		# of Persons
White, Non-Hispanic/Non-Latino	a.	108
White, Hispanic/Latino	b.	271
Black or African-American	C.	196
Asian	d.	5
American Indian or Alaska Native	е.	5
Native Hawaiian or Other Pacific Islander	f.	6
Multiple races	g.	62
Missing this information	h.	6
	Total:	659


TH-FAM Question 7: Persons by Household Size

Aissing this information	f.	0
5 or more persons	e.	107
4 Persons	d.	132
3 Persons	c.	162
2 Persons	b.	258
1 Person	a.	Persons by Household Size

TH-FAM Question 8: Persons by Household Type



TH-FAM Question 9: Veteran Status (Adults only)



TH-FAM Question 10: How Many Persons in Families are Disabled (Adults Only)?

		# of Persons
Yes, disabled	a.	94
Not disabled	b.	164
Missing this information	C.	5
	Total:	263

Prior Living Situation

TH-FAM Question 11: Living Arrangement the Night Before Program Entry for Adults in Families using Transitional Housing

		# of Persons
Emergency shelter		126
Transitional housing		41
Permanent supportive housing	c.	0
Psychiatric facility	d.	1
Substance abuse treatment center/detox	e.	7
Hospital (non-psychiatric)	f.	0
Jail, prison, or juvenile detention	g.	0
Rental by client (VASH subsidy)	h.	0
Rental by client (other subsidy)	i.	1
Rental by client (no subsidy)	j.	2
Owned by client (with subsidy)	k.	0
Owned by client (no subsidy)	I.	0
Staying with family	m.	32
Staying with friends	n.	18
Hotel or motel (no voucher)	0.	4
Foster care home	p.	5

Place not meant for habitation q. 26

Safe Haven r. 0

Other living arrangement s. 0

Missing this information t. 0

Total: 263

TH-FAM Question 12: How long did adults in families stay in their living arrangements the night before program entry?

		# of Persons
One week or less	a.	28
More than one week, but less than a month	b.	57
One to three months	c.	69
More than three months, but less than a year	d.	80
One year or longer	e.	23
Missing this information	f.	6
7	Total:	263

Length of Stay

TH-FAM Question 13: Number of Nights in Transitional Housing for Adults in Families

		# of FEMALES	# of MALES	# of MISSING GENDER
1 to 7 nights	a.	17	2	0
8 to 30 nights	b.	18	7	0
31 to 60 nights	c.	24	7	0
61 to 90 nights	d.	19	4	0
91 to 120 nights	e.	16	4	0
121 to 150 nights	f.	24	4	0

;	Total:	223	40	0
Missing this Information	0.	0	0	0
361 to 365 nights	n.	21	1	0
331 to 360 nights	m.	9	0	0
301 to 330 nights	I.	8	1	0
271 to 300 nights	k.	13	0	0
241 to 270 nights	j.	13	1	0
211 to 240 nights	i.	8	5	0
181 to 210 nights	h.	10	1	0
151 to 180 nights	g.	23	3	0

TH-FAM Question 14: Number of Nights in Transitional Housing for Children in Families

		# of FEMALES	# of MALES	# of MISSING GENDER
1 to 7 nights	a.	11	14	0
8 to 30 nights	b.	18	20	0
31 to 60 nights	c.	25	33	0
61 to 90 nights	d.	18	16	0
91 to 120 nights	e.	16	19	0
121 to 150 nights	f.	20	19	0
151 to 180 nights	g.	21	18	0
181 to 210 nights	h.	12	6	0
211 to 240 nights	i.	6	11	0
241 to 270 nights	j.	14	8	0
271 to 300 nights	k.	10	7	0
301 to 330 nights	I.	9	1	0
331 to 360 nights	m.	3	6	0
361 to 365 nights	n.	21	13	0
Missing this Information	0.	0	0	0
7	otal:	204	191	0

Household Counts

TH-FAM Question 15: How Many Family Households Stayed in Transitional Housing

	_				
#	$\sim f$	\mathbf{L}	use	ha	1~
#	()I	Π	ハハシに	TIO	(15

- ... at any time during the covered time a. 231 period?
- ... on Wednesday of the last week in b. 98
 October (October 26, 2016)?
- ... on Wednesday of the last week in c. 98

 January (January 25, 2017)?
- ... on Wednesday of the last week in April d. 99 (April 26, 2017)?
- ... on Wednesday of the last week in July e. 97 (July 26, 2017)?

Survey Response Set: TH-IND: Transitional Housing for Individuals

Total Counts

TH-IND Question 1: Total Number of Individuals Who Used Transitional Housing During Covered Time Period

Unduplicated number of Individuals ^a that used Transitional Housing participating in HMIS	a.	# of Persons / Beds 1904	
Number of transitional housing beds for Individuals included in HMIS (i.e., bed capacity for participating providers)	b.	771.00	HMIS Bed Coverage Rate: 89.03%
Number of transitional housing beds for Individuals at providers not participating in HMIS (i.e., bed capacity for non- participating providers)	c.	95.00	
Number of Individuals who used more than one HMIS participating transitional housing provider as an individual	d.	115	

TH-IND Question 2: How many Individuals were using Transitional Housing ...

		# of Persons	# of HMIS participating beds
on average per night during covered	a.	630.00	771.00
time period? B	ed Ut	tilization Rate:	82.00%
on Wednesday of the last week in	b.	671	771.00
October (October 26, 2016)?B	ed U1	tilization Rate:	87.00%
on Wednesday of the last week in	C.	642	771.00
January (January 25, 2017)? B	ed U1	tilization Rate:	83.00%
on Wednesday of the last week in April	d.	626	771.00
(April 26, 2017)? B	ed Ut	tilization Rate:	81.00%
on Wednesday of the last week in July	e.	617	771.00
(July 26, 2017)? B	ed Ut	tilization Rate:	80.00%

Demographics

TH-IND Question 3: Age*

Age of Children: # of Persons

Under 1 a. 0

1 to 5 **b.** 0

6 to 12 **c.** 0

13 to 17 **d.** 16

Total: 16

Age of Adults: # of Persons 18 to 24 e. 132 25 to 30 f. 202 31 to 50 g. 738 51 to 61 h. 640 62 or older i. 176 Total: 1888 Missing this information j. 0	Persons Repo	rted:	1904
18 to 24 e. 132 25 to 30 f. 202 31 to 50 g. 738 51 to 61 h. 640 62 or older i. 176	Missing this information	 j.	0
18 to 24 e . 132 25 to 30 f . 202 31 to 50 g . 738 51 to 61 h . 640	7	Total:	1888
18 to 24 e. 132 25 to 30 f. 202 31 to 50 g. 738	62 or older	i.	176
18 to 24 e . 132	51 to 61	h.	640
18 to 24 e. 132	31 to 50	g.	738
7.90 0.7 (0.00)	25 to 30	f.	202
Age of Adults: # of Persons	18 to 24	e.	132
	Age of Adults:		# of Persons

TH-IND Question 4: Gender*

		# of Children	# of Adults
Female	a.	8	388
Male	b.	8	1489
Transgender male to female	C.	0	9
Transgender female to male	d.	0	1
Other	e.	0	0
Missing this information	f.	0	1
ı	otal:	16	1888

Persons Reported:

1904

TH-IND Question 5: Ethnicity

		# of Persons
Non-Hispanic/Non-Latino	a.	1484
Hispanic/Latino	b.	413
Missing this information	C.	7
	Total:	1904

TH-IND Question 6: Race

		# of Persons
White, Non-Hispanic/Non-Latino	a.	888
White, Hispanic/Latino	b.	344
Black or African-American	C.	446
Asian	d.	27
American Indian or Alaska Native	е.	38
Native Hawaiian or Other Pacific Islander	f.	24
Multiple races	g.	120
Missing this information	h.	17
	Total:	1904


TH-IND Question 7: Persons by Household Size

1 Person	a.	Persons by Household Size 1900
2 Persons	b.	4
3 Persons	c.	0
4 Persons	d.	0
5 or more persons	e.	0
Missing this information	f.	0
	Total:	1904

TH-IND Question 8: Persons by Household Type

		# of Persons
Persons in adult-only households: *Options: A + B + E		1887
Persons in children-only households: *Options: F + G		16
Persons in one-person households: *Options: A + B + G		1899
Persons in multiple-person households: *Options: E + F		4
Individual adult male	a.	1489
Individual adult female	b.	394
Adult in family, with child(ren)	c.	
Children in families, with adults	d.	
Households with only adults	e.	4
Households with only children	f.	0
Unaccompanied child ^a	g.	16
Missing this information	h.	1
	Total:	1904

TH-IND Question 9: Veteran Status (Adults only)



TH-IND Question 10: How Many Individuals are Disabled (Adults Only)?

		# of Persons
Yes, disabled	a.	1397
Not disabled	b.	475
Missing this information	C.	16
	Total:	1888

Prior Living Situation

TH-IND Question 11: Living Arrangement the Night Before Program Entry for Individuals using Transitional Housing

		# of Persons
Emergency shelter	a.	211
Transitional housing	b.	99
Permanent supportive housing	c.	1
Psychiatric facility	d.	42
Substance abuse treatment center/detox	e.	163
Hospital (non-psychiatric)	f.	148
Jail, prison, or juvenile detention	g.	104
Rental by client (VASH subsidy)	h.	2
Rental by client (other subsidy)	i.	9
Rental by client (no subsidy)	j.	19
Owned by client (with subsidy)	k.	1
Owned by client (no subsidy)	I.	0
Staying with family	m.	124
Staying with friends	n.	97
Hotel or motel (no voucher)	о.	53
Foster care home	p.	8

Place not meant for habitation q. 782

Safe Haven r. 8

Other living arrangement s. 25

Missing this information t. 8

Total: 1904

TH-IND Question 12: How long did individual stay in their living arrangements the night before program entry?

		# of Persons
One week or less	a.	209
More than one week, but less than a month	b.	474
One to three months	C.	361
More than three months, but less than a year	d.	402
One year or longer	e.	386
Missing this information	f.	72
;	Total:	1904

Length of Stay

TH-IND Question 13: Number of Nights in Transitional Housing for Adults

		# of FEMALES	# of MALES	# of MISSING GENDER
1 to 7 nights	a.	48	144	0
8 to 30 nights	b.	60	245	1
31 to 60 nights	c.	62	230	0
61 to 90 nights	d.	35	171	0
91 to 120 nights	e.	42	119	0
121 to 150 nights	f.	33	85	0

	Total:	397	1490	1
Missing this Information	0.	0	0	0
361 to 365 nights	n.	30	97	0
331 to 360 nights	m.	8	30	0
301 to 330 nights	I.	6	49	0
271 to 300 nights	k.	12	49	0
241 to 270 nights	j.	10	52	0
211 to 240 nights	i.	8	60	0
181 to 210 nights	h.	20	67	0
151 to 180 nights	g.	23	92	0

TH-IND Question 14: Number of Nights in Transitional Housing for Children (i.e., unaccompanied youth)

		# of FEMALES	# of MALES	# of MISSING GENDER
1 to 7 nights	a.	0	1	0
8 to 30 nights	b.	0	1	0
31 to 60 nights	c.	0	0	0
61 to 90 nights	d.	7	3	0
91 to 120 nights	e.	0	1	0
121 to 150 nights	f.	1	0	0
151 to 180 nights	g.	0	0	0
181 to 210 nights	h.	0	0	0
211 to 240 nights	i.	0	0	0
241 to 270 nights	j.	0	1	0
271 to 300 nights	k.	0	0	0
301 to 330 nights	I.	0	1	0
331 to 360 nights	m.	0	0	0
361 to 365 nights	n.	0	0	0
Missing this Information	0.	0	0	0
Τ	otal:	8	8	0

Survey Response Set: PSH-FAM: Permanent Supportive Housing for Families

Total Counts

PSH-FAM Question 1: Total Number of Persons in Families Who Used Permanent Supportive Housing (PSH) During Covered Time Period

Unduplicated number of Persons in Families ^a that used a PSH program participating in HMIS	a.	# of Persons / Beds 481	
Number of PSH beds for Persons in Families included in HMIS (i.e., bed capacity for participating providers)	b.	424.00	HMIS Bed Coverage Rate: 100%
Number of PSH beds for Persons in Families at providers not participating in HMIS (i.e., bed capacity for non-participating providers)	c.	0.00	
Number of Persons in Families who used more than one HMIS participating PSH program as part of a family	d.	2	

PSH-FAM Question 2: How many Persons in Families were using Permanent Supportive Housing

of Persons # of HMIS participating beds ... on average per night during covered a. 397.00 424.00 time period?Bed Utilization Rate: 94.00% ... on Wednesday of the last week in 356 424.00 October (October 26, 2016)?Bed Utilization Rate: 84.00% ... on Wednesday of the last week in 400 424.00 January (January 25, 2017)?Bed Utilization Rate: 94.00% ... on Wednesday of the last week in April 411 424.00 (April 26, 2017)?Bed Utilization Rate: 97.00% ... on Wednesday of the last week in July 424.00 404

(July 26, 2017)?Bed Utilization Rate: 95.00%

 $http://hudhdx.info/Survey/PrintSurvey/?ids=60883_60884_60885_60886_60887_60888_60889\&title=Print\%20Answers\%20 for \%20 San\%20 Diego\%20 City Answers\%20 Diego\%20 City Diego\%20 Diego\%20$

PSH-FAM Question 3: How many Persons in Families used Permanent Supportive Housing at some time during covered period and...

# or Persons		
4	a.	were also served as an individual in an
		emergency shelter during covered time
		period?
22	b.	were also served as a person in a
		family in an emergency shelter during
		covered time period?
3	c.	were also served as an individual in
		transitional housing during covered time
		period?
11	d.	were also served as a person in a
		family in transitional housing during
		covered time period?
19	e.	were also served as an individual in
		permanent supportive housing during
		covered time period?

Demographics

PSH-FAM Question 4: Age*

Age of Children: # of Persons

Under 1 **a.** 12

1 to 5 **b.** 74

6 to 12 **c.** 110

13 to 17 **d.** 57

Total: 253

Age of Adults:		# of Persons
18 to 24	e.	51
25 to 30	f.	25
31 to 50	g.	112
51 to 61	h.	34
62 or older	i.	5
-	Total:	227
Missing this information	j.	1
Persons Repo	orted:	481

PSH-FAM Question 5: Gender*

		# of Children	# of Adults
Female	a.	124	145
Male	b.	129	82
Transgender male to female	C.	0	0
Transgender female to male	d.	0	0
Other	e.	0	0
Missing this information	f.	0	0
	Total:	253	227
Devenue Den		400	

Persons Reported: 480

PSH-FAM Question 6: Ethnicity

of Persons

Non-Hispanic/Non-Latino

A. 291

Hispanic/Latino

b. 188

Missing this information

c. 2

Total: 481

PSH-FAM Question 7: Race

		# of Persons
White, Non-Hispanic/Non-Latino	а.	54
White, Hispanic/Latino	b.	142
Black or African-American	C.	176
Asian	d.	8
American Indian or Alaska Native	е.	3
Native Hawaiian or Other Pacific Islander	f.	1
Multiple races	g.	96
Missing this information	h.	1
	Total:	481


PSH-FAM Question 8: Persons by Household Size

wissing the mornation	Total:	481
Missing this information	f.	0
5 or more persons	e.	132
4 Persons	d.	128
3 Persons	c.	111
2 Persons	b.	110
1 Person	a.	Household Size
		Persons by

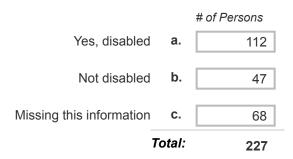
PSH-FAM Question 9: Persons by Household Type

	Total:	481
Missing this information	f.	1
Unaccompanied child ^a	е.	
Children in families, with adults	d.	253
Adults in family, with child(ren)	С.	227
Individual adult female	b.	
Individual adult male	e a.	# of Persons


PSH-FAM Question 10: Veteran Status (Adults only)



PSH-FAM Question 11: How Many Persons in Families are Disabled (Adults Only)?



PSH-FAM Question 12: How Many Persons in Families had the Following Disability Types (Adults Only)



Both mental health and substance f. 25

abuse^b

Missing this information^c g. 15

Total: 161

Prior Living Situation

PSH-FAM Question 13: How Many Persons in Families *Entered* Permanent Supportive Housing During the AHAR Reporting Period

Unduplicated count of persons who		136
entered		

PSH-FAM Question 14: Living Arrangement the Night Before Program Entry for adults in families in permanent supportive housing

		# of Persons
Emergency shelter	a.	28
Transitional housing	b.	18
Permanent supportive housing	c.	0
Psychiatric facility	d.	0
Substance abuse treatment center/detox	e.	2
Hospital (non-psychiatric)	f.	0
Jail, prison, or juvenile detention	g.	0
Rental by client (VASH subsidy)	h.	0
Rental by client (other subsidy)	i.	1
Rental by client (no subsidy)	j.	10
Owned by client (with subsidy)	k.	0
Owned by client (no subsidy)	I.	0
Staying with family	m.	18

	Total:	227
Missing this information	t.	94
Other living arrangement	s.	0
Safe Haven	r.	1
Place not meant for habitation	q.	44
Foster care home	p.	0
Hotel or motel (no voucher)	0.	6
Staying with friends	n.	5

PSH-FAM Question 15: How long did adults in families stay in their living arrangements the night before program entry?

		# of Persons
One week or less	a.	14
More than one week, but less than a month		21
One to three months	C.	32
More than three months, but less than a year		30
One year or longer	e.	41
Missing this information	f.	89
	Total:	227

PSH-FAM Question 16: How Many Persons in Families *Exited* Permanent Supportive Housing During the AHAR Reporting Period

Unduplicated count of persons who a. 57 exited

PSH-FAM Question 17: What was the Destination of Persons in Families in Permanent Supportive Housing Who Exited the Program During the AHAR Period?

a. 0	a.	Emergency shelter
b. 2	b.	Transitional housing
c . 0	c.	Permanent supportive housing
d. 0	d.	Psychiatric facility
e. 0	e.	Substance abuse treatment or detox
f. 0	f.	Hospital (non-psychiatric)
g. 0	g.	Jail, prison or juvenile detention
h. 2	h.	Rental by client (VASH subsidy)
i. 9	i.	Rental by client (other subsidy)
j. 4	j.	Rental by client (no subsidy)
k . 0	k.	Owned by client (with subsidy)
I. 0	I.	Owned by client (no subsidy)
m. 3	m.	Staying with family, temporary tenure
n. 0	n.	Staying with family, permanent tenure
o. 0	0.	Staying with friends, temporary tenure
p. 2	p.	Staying with friends, permanent tenure
q. 0	q.	Hotel or motel (no voucher)
r. 0	r.	Foster care home
s. 0	S.	Place not meant for habitation

Safe Haven t. 0

Deceased u. 0

Other living arrangement v. 3

Missing this information w. 32

Total: 57

Length of Stay

PSH-FAM Question 18: Number of Nights in Permanent Supportive Housing for Adults in Families During the AHAR Reporting Period

		# of FEMALES	# of MALES	# of MISSING GENDER
1 to 7 nights	a.	2	2	0
8 to 30 nights	b.	2	0	0
31 to 60 nights	c.	7	0	0
61 to 90 nights	d.	4	2	0
91 to 120 nights	e.	3	2	0
121 to 150 nights	f.	5	3	0
151 to 180 nights	g.	2	2	0
181 to 210 nights	h.	2	4	0
211 to 240 nights	i.	6	3	0
241 to 270 nights	j.	8	4	0
271 to 300 nights	k.	3	0	0

	Total:	145	82	0
Missing this Information	ο.	0	0	0
361 to 365 nights	n.	90	55	0
331 to 360 nights	m.	5	1	0
301 to 330 nights	i I.	6	4	0

PSH-FAM Question 19: Number of Nights in Permanent Supportive Housing for Children in Families During the AHAR Reporting Period

		# of FEMALES	# of MALES	# of MISSING GENDER
1 to 7 nights	a.	2	2	0
8 to 30 nights	b.	4	1	0
31 to 60 nights	c.	2	6	0
61 to 90 nights	d.	0	5	0
91 to 120 nights	e.	2	4	0
121 to 150 nights	f.	5	5	0
151 to 180 nights	g.	1	1	0
181 to 210 nights	h.	1	3	0
211 to 240 nights	i.	6	1	0
241 to 270 nights	j.	8	6	0
271 to 300 nights	k.	2	4	0
301 to 330 nights	l.	8	6	0
331 to 360 nights	m.	3	1	0
361 to 365 nights	n.	80	84	0
Missing this Information	ο.	0	0	0
T	otal:	124	129	0

PSH-FAM Question 20: Total Length of Stay for Adults in Permanent Supportive Housing for the *Most Recent Consecutive Stay* During the AHAR Reporting Period

		# of FEMALES	# of MALES	# of MISSING GENDER
0 to 6 months (or 1 to 180 nights)	a.	20	7	0
7 to 12 months (or 181 to 365 nights)) b.	28	16	0
13 to 18 months (or 366 to 545 nights)	С.	18	14	0
19 to 24 months (or 546 to 730 nights)	d.	12	5	0
2 to 5 years (or 731 to 1,825 nights)	е.	34	17	0
More than 5 years (1,826 nights or greater)		33	23	0
Missing this information	g.	0	0	0
	Total:	145	82	0

PSH-FAM Question 21: Total Length of Stay for Children in Permanent Supportive Housing for the *Most Recent Consecutive Stay* During the AHAR Reporting Period

		# of FEMALES	# of MALES	# of MISSING GENDER
0 to 6 months (or 1 to 180 nights)	a.	12	18	0
7 to 12 months (or 181 to 365 nights)	b.	27	17	0
13 to 18 months (or 366 to 545 nights)	c.	12	23	0
19 to 24 months (or 546 to 730 nights)	d.	10	9	0
2 to 5 years (or 731 to 1,825 nights)	e.	35	36	0

More than 5 years (1,826 nights or greater)

Missing this information g. 0 0 0

Total: 124 129 0

Household Counts

PSH-FAM Question 22: How Many Family Households Stayed in Permanent Supportive Housing

118

		# of Households
at any time during the covered time	a.	149
period?		
on Wednesday of the last week in	b.	107
October (October 26, 2016)?		
on Wednesday of the last week in	C.	120
January (January 25, 2017)?		
on Wednesday of the last week in April	d.	122
(April 26, 2017)?		

(July 26, 2017)?

... on Wednesday of the last week in July

Survey Response Set: PSH-IND: Permanent Supportive Housing for Individuals

Total Counts

PSH-IND Question 1: Total Number of Individuals Who Used Permanent Supportive Housing (PSH) During Covered Time Period

Unduplicated number of Individuals ^a that used a PSH program participating in HMIS	a.	# of Persons / Beds 2082	
Number of PSH beds for Individuals included in HMIS (i.e., bed capacity for participating providers)	b.	2033.00	HMIS Bed Coverage Rate: 100%
Number of PSH beds for Individuals at providers not participating in HMIS (i.e., bed capacity for non-participating providers)	c.	0.00	
Number of Individuals who used more than one HMIS participating permanent supportive housing as an individuals	d.	92	

PSH-IND Question 2: How many Individuals were using Permanent Supportive Housing ...

of Persons # of HMIS participating beds ... on average per night during covered 2033.00 1794.00 time period?Bed Utilization Rate: 88.00% ... on Wednesday of the last week in 1703 2033.00 October (October 26, 2016)?Bed Utilization Rate: 84.00% ... on Wednesday of the last week in 1795 2033.00 January (January 25, 2017)?Bed Utilization Rate: 88.00% ... on Wednesday of the last week in April 1810 2033.00 (April 26, 2017)?Bed Utilization Rate: 89.00% ... on Wednesday of the last week in July 1830 2033.00 (July 26, 2017)?Bed Utilization Rate: 90.00%

PSH-IND Question 3: How many Individuals used Permanent Supportive Housing at some time during covered period and...

# of Persons		
a. 135		were also served as an indivi emergency shelter during cov
b. 2	during	were also served as a perfamily in an emergency shell covered time.
c. 72		were also served as an inc transitional housing during cov
d. 1	during	were also served as a per family in transitional house covered time
e. 19	nousing	were also served as a perfamily in permanent supportive during covered times.

Demographics

PSH-IND Question 4: Age*

Age of Children: # of Persons

Under 1 a. 0

1 to 5 **b**. 0

6 to 12 **c.** 0

13 to 17 **d.** 0

Total:

0

Persons Repo	rted:	2082
Missing this information	j.	0
7	otal:	2082
62 or older	i.	435
51 to 61	h.	930
31 to 50	g.	567
25 to 30	f.	78
18 to 24	e.	72
Age of Adults:		# of Persons
25/2018		

PSH-IND Question 5: Gender*

		# of Children	# of Adults
Female	a.	0	547
Male	b.	0	1511
Transgender male to female	c.	0	13
Transgender female to male	d.	0	8
Other	e.	0	3
Missing this information	f.	0	0
	Total:	0	2082
Persons Rep	orted:	2082	

PSH-IND Question 6: Ethnicity

of Persons

Non-Hispanic/Non-Latino

Hispanic/Latino

b. 319

Missing this information

c. 4

Total: 2082

PSH-IND Question 7: Race

		# of Persons
White, Non-Hispanic/Non-Latino	a.	933
White, Hispanic/Latino	b.	248
Black or African-American	c.	556
Asian	d.	45
American Indian or Alaska Native	e.	31
Native Hawaiian or Other Pacific Islander	f.	18
Multiple races	g.	241
Missing this information	h.	10
	Total:	2082

PSH-IND Question 8: Persons by Household Size

	Total:	2082
Missing this information	f.	0
5 or more persons	e.	5
4 Persons	d.	12
3 Persons	c.	21
2 Persons	b.	78
1 Person	a.	1966
		Persons by Household Size

PSH-IND Question 9: Persons by Household Type

of Persons Persons in adult-only households: 2079 *Options: A + B + E Persons in children-only households: 0 *Options: F + G Persons in one-person households: 1965 *Options: A + B + G Persons in multiple-person 114 households: *Options: E + F Individual adult male 1455 a. Individual adult female b. 510 Adult in family, with child(ren) C. Children in families, with adults d. Households with only adults e. 114 Households with only children 0

Unaccompanied child a

Missing this information

0


3

2082

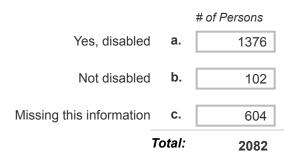
g.

Total:


PSH-IND Question 10: Veteran Status (Adults only)



PSH-IND Question 11: How Many Individuals are Disabled (Adults Only)?



PSH-IND Question 12: How Many Individuals had the Following Disability Types (Adults Only)



Both mental health and substance f. 738

abuse^b

Missing this information^c g. 86

Total: 2639

Prior Living Situation

PSH-IND Question 13: How Many Individuals *Entered* Permanent Supportive Housing During the AHAR Reporting Period

Unduplicated count of persons who	a.	402
entered		

PSH-IND Question 14: Living Arrangement the Night Before Program Entry for individuals in permanent supportive housing

		# of Persons
Emergency shelter	a.	184
Transitional housing	b.	156
Permanent supportive housing	c.	16
Psychiatric facility	d.	11
Substance abuse treatment center/detox	e.	33
Hospital (non-psychiatric)	f.	8
Jail, prison, or juvenile detention	g.	6
Rental by client (VASH subsidy)	h.	5
Rental by client (other subsidy)	i.	28
Rental by client (no subsidy)	j.	149
Owned by client (with subsidy)	k.	1
Owned by client (no subsidy)	I.	4
Staying with family	m.	36

	Total:	2082
Missing this information	t.	845
Other living arrangement	s.	27
Safe Haver	r.	47
Place not meant for habitation	q.	465
Foster care home	p.	2
Hotel or motel (no voucher)	ο.	32
Staying with friends	n.	27

PSH-IND Question 15: How long did individuals stay in their living arrangements the night before program entry?

		# of Persons
One week or less	a.	59
More than one week, but less than a month	b.	133
One to three months	c.	189
More than three months, but less than a year	d.	264
One year or longer	e.	581
Missing this information	f.	856
7	Total:	2082

PSH-IND Question 16: How Many Individuals *Exited* Permanent Supportive Housing During the AHAR Reporting Period

Unduplicated count of persons who a. 260 exited

PSH-IND Question 17: What was the Destination of Individuals in Permanent Supportive Housing Who Exited the Program During the AHAR Period?

a . 3	a.	Emergency shelter
b. 2	b.	Transitional housing
c. 2	C.	Permanent supportive housing
d . 0	d.	Psychiatric facility
e . 3	e.	Substance abuse treatment or detox
f. 3	f.	Hospital (non-psychiatric)
g. 7	g.	Jail, prison or juvenile detention
h. 4	h.	Rental by client (VASH subsidy)
i. 30	i.	Rental by client (other subsidy)
j. 34	j.	Rental by client (no subsidy)
k. 0	k.	Owned by client (with subsidy)
I. 0	l.	Owned by client (no subsidy)
m. 6	m.	Staying with family, temporary tenure
n. 8	n.	Staying with family, permanent tenure
o. 1	0.	Staying with friends, temporary tenure
p. 3	p.	Staying with friends, permanent tenure
q. 1	q.	Hotel or motel (no voucher)
r. 0	r.	Foster care home
s. 25	s.	Place not meant for habitation

Safe Haven t. 0

Deceased u. 29

Other living arrangement v. 5

Missing this information w. 94

Total: 260

Length of Stay

PSH-IND Question 18: Number of Nights in Permanent Supportive Housing for Adults During the AHAR Reporting Period

		# of FEMALES	# of MALES	# of MISSING GENDER
1 to 7 nights	a.	2	4	0
8 to 30 nights	b.	6	26	0
31 to 60 nights	c.	12	28	0
61 to 90 nights	d.	11	21	0
91 to 120 nights	e.	15	39	0
121 to 150 nights	f.	14	49	0
151 to 180 nights	g.	17	41	0
181 to 210 nights	h.	20	29	0
211 to 240 nights	i.	10	33	0
241 to 270 nights	j.	15	46	0
271 to 300 nights	k.	15	31	0

	Total:	560	1519	0
Missing this Information	0.	0	0	0
361 to 365 nights	n.	384	1082	0
331 to 360 nights	m.	18	47	0
301 to 330 nights	I.	21	43	0

PSH-IND Question 19: Number of Nights in Permanent Supportive Housing for Children (i.e., unaccompanied youth) During the AHAR Reporting Period

		# of FEMALES	# of MALES	# of MISSING GENDER
1 to 7 nights	a.	0	0	0
8 to 30 nights	b.	0	0	0
31 to 60 nights	c.	0	0	0
61 to 90 nights	d.	0	0	0
91 to 120 nights	e.	0	0	0
121 to 150 nights	f.	0	0	0
151 to 180 nights	g.	0	0	0
181 to 210 nights	h.	0	0	0
211 to 240 nights	i.	0	0	0
241 to 270 nights	j.	0	0	0
271 to 300 nights	k.	0	0	0
301 to 330 nights	l.	0	0	0
331 to 360 nights	m.	0	0	0
361 to 365 nights	n.	0	0	0
Missing this Information	о.	0	0	0
Τ	0	0	0	

PSH-IND Question 20: Total Length of Stay for Adults in Permanent Supportive Housing for the *Most Recent Consecutive Stay* During the AHAR Reporting Period

		# of FEMALES	# of MALES	# of MISSING GENDER
0 to 6 months (or 1 to 180 nights)	a.	49	128	0
7 to 12 months (or 181 to 365 nights)) b.	72	197	0
13 to 18 months (or 366 to 545 nights)	С.	74	201	0
19 to 24 months (or 546 to 730 nights)	d.	79	227	0
2 to 5 years (or 731 to 1,825 nights)	е.	176	499	0
More than 5 years (1,826 nights or greater)		110	267	0
Missing this information	g.	0	0	0
	Total:	560	1519	0

PSH-IND Question 21: Total Length of Stay for Children in Permanent Supportive Housing for the *Most Recent Consecutive Stay* During the AHAR Reporting Period

		# of FEMALES	# of MALES	# of MISSING GENDER
0 to 6 months (or 1 to 180 nights)	a.	0	0	0
7 to 12 months (or 181 to 365 nights)	b.	0	0	0
13 to 18 months (or 366 to 545 nights)	c.	0	0	0
19 to 24 months (or 546 to 730 nights)	d.	0	0	0
2 to 5 years (or 731 to 1,825 nights)	e.	0	0	0

More than 5 years (1,826 nights or greater)

Missing this information g. 0 0 0 0

Total: 0 0 0

ESFAM ESIND THFAM

Survey Response Set: Summary: Summary of the reporting categories

of Persons

Summary

THIND

Summary Question 1: Number of persons in your HMIS who appeared in...*

All four program-household types:	a.	0	ESFAM	ESIND	THFAM		
 Individual in emergency shelter (ESIND), Family member in emergency shelter (ESFAM), Individual in transitional housing (THIND), and Family member in transitional housing (THFAM). 			0		0	0	0
these 3 program-household types only: ESIND, ESFAM, and THIND	b.	1	ESFAM 1	ESIND	THFAM 1	THIND 0	1
these 3 program-household types only: ESIND, ESFAM, and THFAM	c.	14	ESFAM 14	ESIND 1	THFAM 4 1	THIND	0
these 3 program-household types only: ESIND, THIND, and THFAM	d.	0	ESFAM 0	ESIND	THFAM 0	THIND 0	0
these 3 program-household types only: ESFAM, THIND, and THFAM	e.	4	ESFAM 4	ESIND	THFAM 0	THIND 4	4
these 2 program-household types only: ESIND and ESFAM	f.	50	ESFAM 50	ESIND 5	THFAM 0	THIND 0	0

these 2 program-household types only: ESIND and THIND	g.	678	ESFAM 0	ESIND 67	78	THFAM 0	THIND 67	8
these 2 program-household types only: ESIND and THFAM	h.	5	ESFAM 0	ESIND	5	THFAM 5	THIND	0
these 2 program-household types only: ESFAM and THIND	i.	6	ESFAM 6	ESIND	0	THFAM 0	THIND	6
these 2 program-household types only: ESFAM and THFAM	j.	272	ESFAM 272	ESIND	0	THFAM 272	THIND	0
these 2 program-household types only: THIND and THFAM	k.	5	ESFAM 0	ESIND	0	THFAM 5	THIND	5
one program-household type only: ESIND	I.	3061	ESFAM 0	ESIND 300	61	THFAM 0	THIND	0
one program-household type only: ESFAM	m.	1437	ESFAM 1437	ESIND	0	THFAM 0	THIND	0
one program-household type only: THIND	n.	1210	ESFAM 0	ESIND	0	THFAM 0	THIND 121	0
one program-household type only: THFAM	0.	359	ESFAM 0	ESIND	0	THFAM 359	THIND	0
Τ	otal:							

ESFAM ESIND THFAM THIND

Reporting Category Totals: 1784 3809 659 1904

Summary Question 2: Number of emergency shelter year round family units in your current inventory for the AHAR community at the start of the covered time period (Information for 2a has been pre-populated from your Housing Inventory Count (HIC). Please edit if you updated your emergency shelter units.)

of Units
Year Round Family Units a. 102.10

Summary Question 3: Number of transitional housing family units in your current inventory for the AHAR community at the start of the covered time period (Information for 3a has been prepopulated from your Housing Inventory Count (HIC). Please edit if you updated your transitional housing units.)

of Units
Year Round Family Units
a. 115.51

Summary Question 4: Number of permanent supportive housing family units in your current inventory for the AHAR community at the start of the covered time period (Information for 4a has been pre-populated from your Housing Inventory Count (HIC). Please edit if you updated your permanent supportive housing units.)

of Units

Year Round Family Units

424.12